ARCHITECTURAL LED TROFFERS & FOGAL POINT























ECONOMICAL & HIGH PERFORMANCE

AMICA 2







Designed for shallow plenum applications with a classic aesthetic. Even illumination and high efficiency at a competitive price point.





3.90" high for shallow plenum applications.

Easy maintenance with below ceiling access.

EQUATION[™] 2





Efficient with a sleek aesthetic, versatile mounting options and uniform diffuse illumination.





3.91" high for shallow plenum applications. Except 1x1 size.

Easy maintenance with below ceiling access.



MicroGlow lens option provides brightness control and visual comfort.



COMFORTABLE & FLEXIBLE

LUNA® LED









Curved one-piece housing with perforated center basket and frosted side diffusers provide a soft and balanced appearance for exceptional visual



1x4 | 2x2 | 2x4

High angle uniform distribution with indirect glare-free illumination.

ZEPHYR®







A non-directional luminaire with a unique design creating the impression of a floating bottom lens.



Dual lens optical solution controls brightness while maintaining high efficiency.



Hinged optical assembly allows for easy maintenance.




HIGH DESIGN


FACETTA





A sharp angled lens inspired by the facets of a prism, a soft uniform glow creates visual appeal.





Allows for the creation of patterns to add texture and a hint of eclecticism to the ceiling plane.

Hinged optical assembly allows for easy maintenance with below ceiling access.

NIVO®



Playful and dynamic, infuse texture and pattern to ceiling planes with a solid or hollow drop-down lens.





Flush lens option in addition to drop diffuser up to 7" down from ceiling in 1" increments.



Hollow lens option.

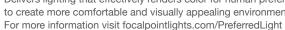


	ECONOMICAL & HIGH PERFORMANCE		COMFORTABLE & FLEXIBLE		HIGH DESIGN	
	AMICA 2	EQUATION 2	LUNA LED	ZEPHYR	FACETTA	NIVO
LUMEN OUTPUTS *Consult cutsheet, not available in all sizes.	2000 6000* 2500 6500* 3000 7000* 3500 7500* 4000 8000* 4500 5000 5500*	1000* 5000 1500* 5500 2000 6000 2500 6500 3000 7000* 3500 7500* 4000 8000* 4500 8500*	2000* 5000* 2500* 5500* 3000 6000* 3500 6500* 4000* 7000* 4500*	1000 5000 1500 5500 2000 6000* 2500 6500* 3000 7000* 3500 7500* 4000 4500	1000 4000 1500 4500 2000 5000 2500 5500 3000 6000	1000 1500 2000 2500 3000 3500 4000
CCT Additional CCTs available upon request	3000K - 4000K	2700K - 4000K	2700K - 4000K	2700K - 4000K	2700K - 4000K	3000K - 4000K
HOUSING HEIGHT	3.90"	3.91" 4.77" (1x1)	5.03" 5.00" (1x4)	5.57" 5.21" (1x4)	5.42"	5.07"
MOUNTING	Recessed Surface Suspended	Recessed Surface Suspended	Recessed Surface Suspended	Recessed	Recessed	Recessed
SIZES	1x2, 1x4, 2x2, 2x4	1x1, 1x4, 2x2, 2x4	1x4, 2x2, 2x4	1x4, 2x2	2x2	2x2
<u></u> PL	Preferred Light		M Connected Solutions			QS Quickship



FOCAL POINT®

Bringing It All To Light®



Delivers lighting that effectively renders color for human preference, to create more comfortable and visually appealing environments.















Integrates with intelligent building management systems through wired and wireless networks. For more information visit

focalpointlights.com/ConnectedSolutions





RL Right Light





(PoE) PoE Compatible

©2020 Focal Point, LLC. 4141 S. Pulaski Road, Chicago, IL 60632 | T 773.247.9494 | www.focalpointlights.com All rights reserved. "Focal Point", "Bringing It All To Light", "Equation", "Luna", "Nivo", "Zephyr" and the light-ray graphic are trademarks or registered trademarks of Focal Point, LLC. Visit focalpointlights.com for specifications and other details on our entire Focal Point catalog.