



COMPOSE YOUR CEILINGS WITH

### Seem<sup>®</sup> 1 Trio & Quartet


# STANDARD SEEM 1 SHAPES WITH eye-catching optical features

Seem 1 Trio and Seem 1 Quartet are statement-making luminaires that offer a fanfare of options to jazz up interiors. They harmonize with Seem 1 Family linear luminaires with a narrow, 1.5-inch nominal aperture and coordinated optical features.

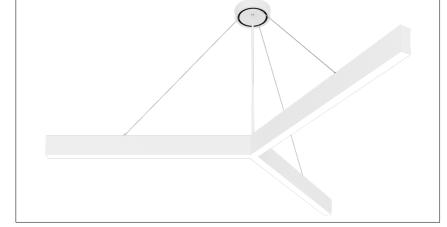
The two standard shapes, offered in 4- and 6-foot diameters, provide a counterpoint to lines of light, add rhythm to spaces, and support wayfinding. The suspended, recessed, and surface mounting options help synchronize mixed ceilings.



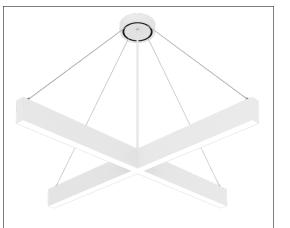
Seem 1 Trio - 4' Diameter




Seem 1 Trio - 6' Diameter



Seem 1 Quartet - 4' Diameter



Seem 1 Quartet - 6' Diameter




### A STATEMENT MAKING LUMINAIRE, solo or grouped


Each Seem 1 Trio or Seem 1 Quartet can be turned into a unique composition.

Integrated louver cells, point sources, and lit end caps, in addition to lensed, direct only or bidirectional illumination, are easily specified from the cut sheet.


Add black, matte white, titanium silver painted housing finishes, or the five nature-inspired finishes from The Naturals collection, as well as optional matching canopies, and each luminaire becomes a customized creation available with standard lead times.



### Shielding options









#### Louver Finishes







Clear

Specular

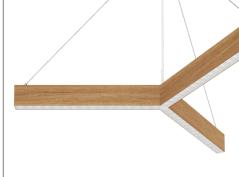


Black

Specular







Seem 1 Trio - 4', Clear Diffuse Louver, Chestnut



Light Oak

The Naturals









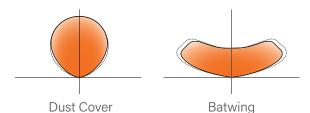


## POWERFUL AMBIENT ILLUMINATION IN simple arrangements

With their unique form factors, Seem 1 Trio and Seem 1 Quartet add playfulness to the ceiling and create pools of light with high lumen outputs, ideal for open spaces and tall ceilings. The indirect illumination adds a sense of spaciousness and provides comfortable illumination with good ceiling uniformity. Deeply regressed Louvers with ID+ technology offer various beam spreads and finishes to tailor how the light is perceived and experienced; follow your inspiration to create the desired ambiance.

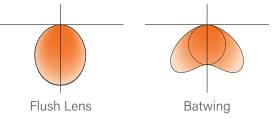


### Indirect distributions & lumen outputs



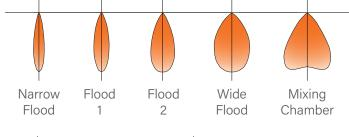
	Trio	Quartet	
4'	1500 - 6750	2000 - 9000	
6'	2250 - 10125	3000 - 13500	

### Direct distributions & lumen outputs



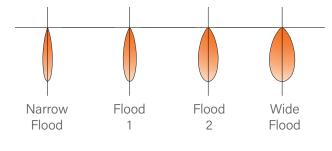
	Trio	Quartet
4'	750 - 3750	1000 - 5000
6'	1125 - 5625	1500 - 7500

### Louver distributions & lumen outputs



		Trio	Quartet
-	4'	1500 - 6000	2000 - 8000
	6'	2250 - 9000	3000 - 12000

Point Source distributions & lumen outputs



Lumens per Point Source				
250	350	450		

### **HARMONIZE WITH**

the Seem 1 family of linear luminaires and acoustic solutions









FOCAL POINT®

Bringing It All To Light®

