ID+ 4.5" Module & Trim

LC4-RO | LC4-RDO | LC44-SDO





BEFORE YOU BEGIN

- Luminaires must be installed by a qualified electrician (check with local and national codes for proper installation).
- To prevent electrical shock, disconnect electrical supply before installation or servicing.
- Contractor is responsible for adequately reinforcing walls and/or ceilings to support fixture weight.
- Focal Point, LLC accepts no responsibility for inadequately reinforced walls and/or ceilings.
- The information contained in this drawing is the sole property of Focal Point, LLC.
 Any reproduction in part or whole without the written permission of Focal Point, LLC is prohibited.

INSTRUCTION KEY



ATTENTION



SEE ADDITIONAL INSTRUCTIONS



POWER OFF



POWER ON

COMPONENT KEY

MODULES



ROUND MODULE



TRIMS

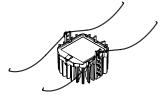
ROUND DOWNLIGHT



ROUND WALL WASH



ROUND SOLITE LENS



SQUARE MODULE



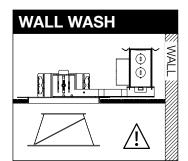
SQUARE DOWNLIGHT



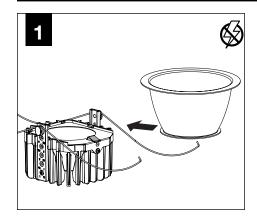
SQUARE WALL WASH

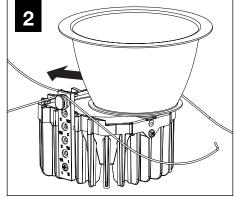


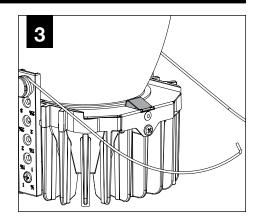
SQUARE SOLITE LENS



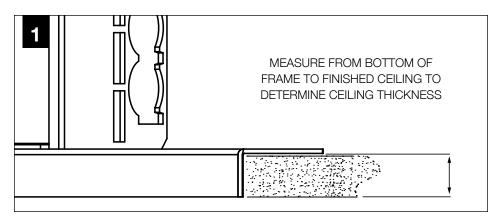
TRIM INSTALLATION

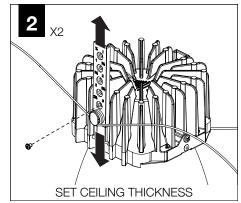


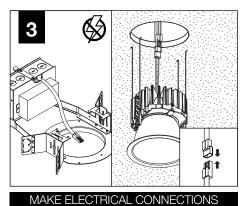


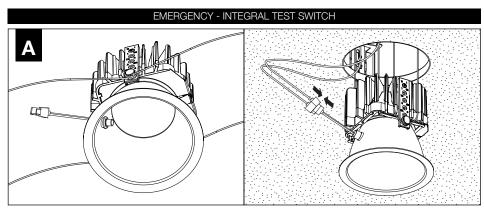


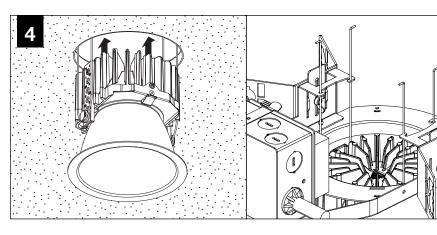
MODULE INSTALLATION

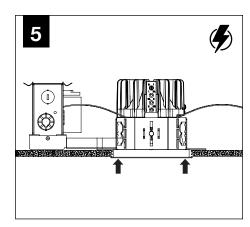












TRIM/MODULE REMOVAL

