ID⁺ 2.5" Square Trimless Adjustable

FLCS22-ST



FOCAL POINT



BEFORE YOU BEGIN

- Luminaires must be installed by a qualified electrician (check with local and national codes for proper installation).
- To prevent electrical shock, disconnect electrical supply before installation or servicing.
- Contractor is responsible for adequately reinforcing walls and/or ceilings to support fixture weight.
- Focal Point, LLC accepts no responsibility for inadequately reinforced walls and/or ceilings.
- The information contained in this drawing is the sole property of Focal Point, LLC. Any reproduction in part or whole without the written permission of Focal Point, LLC is prohibited.

INSTRUCTION KEY



ATTENTION



SEE ADDITIONAL INSTRUCTIONS



POWER OFF

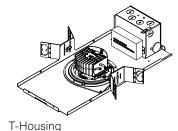


POWER ON



COMPONENT KEY

HOUSING







TRIM



Solite Lens

Spot Optic,

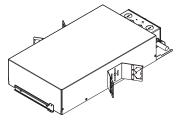
Spot Optic, no lens

no lens 0°-15° tilt

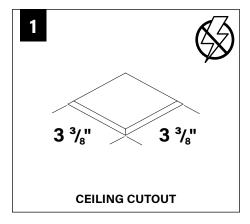
15°-35° tilt

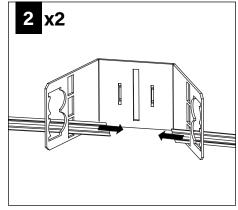
OPTIONAL BAR HANGERS SOLD SEPARATELY

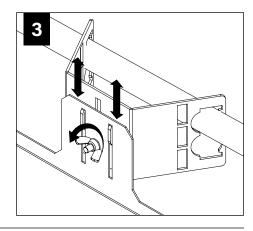




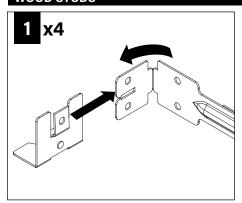
IC & CP Housing

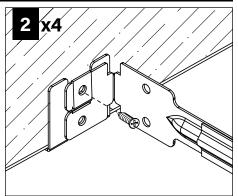




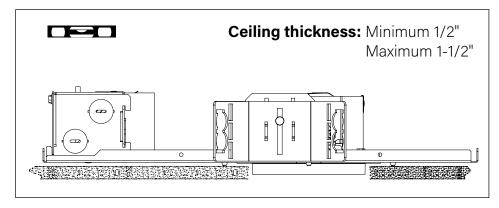


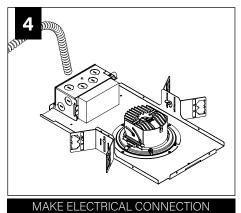
WOOD STUDS





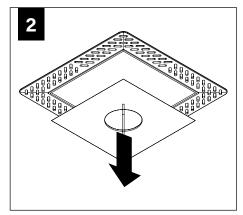
METAL STUDS 1 x4

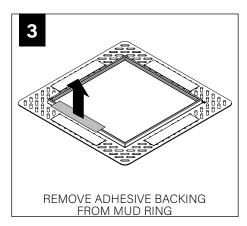


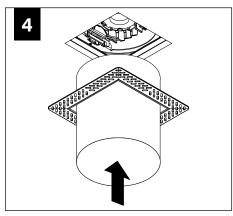


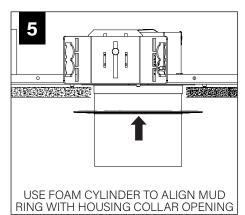
MUD-IN

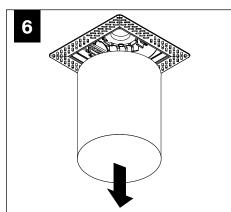




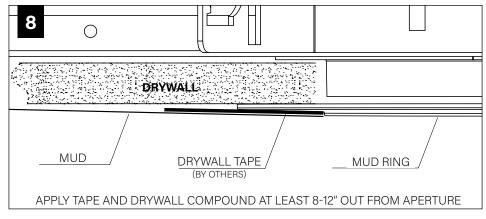


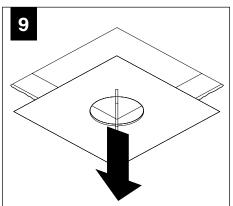


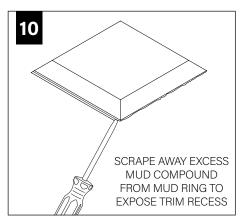




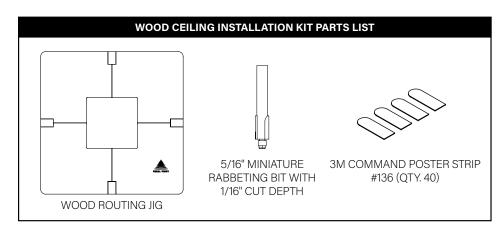




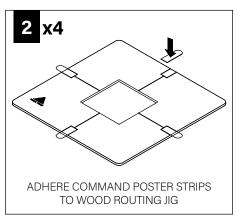


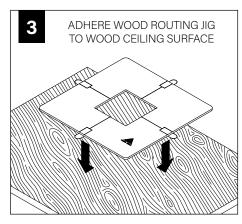


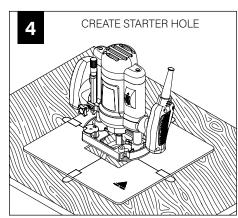
WOOD CEILING



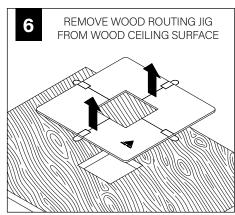


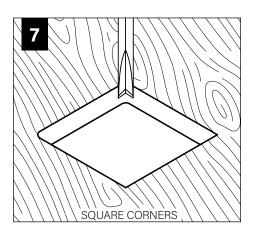


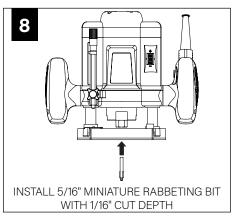


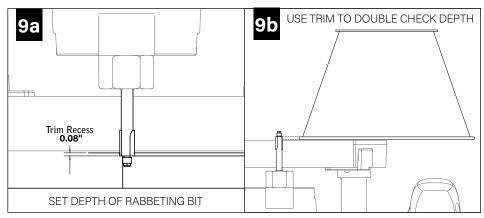


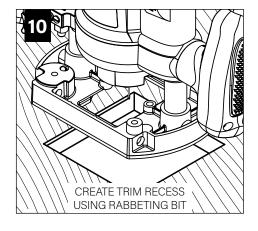




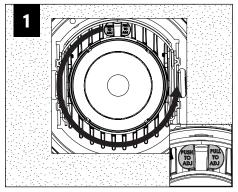






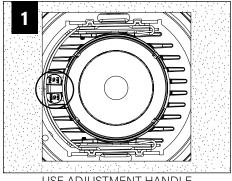


ROTATE

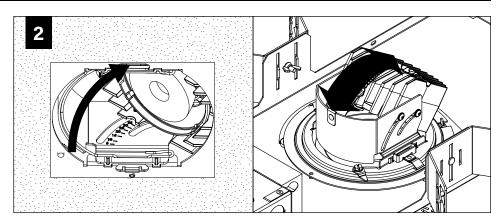


USE ADJUSTMENT HANDLE TO ROTATE UP TO 362°

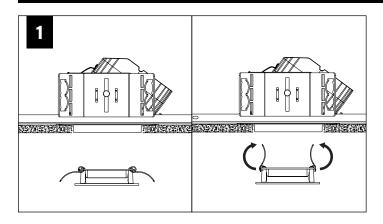
TILT

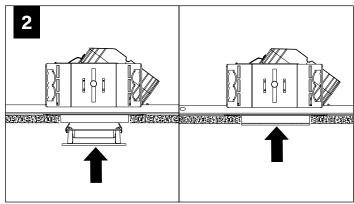


USE ADJUSTMENT HANDLE TO TILT UP TO 35°



TRIM INSTALLATION





OPTIC SERVICE

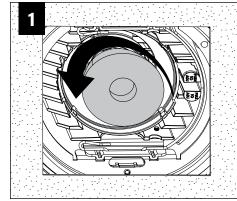


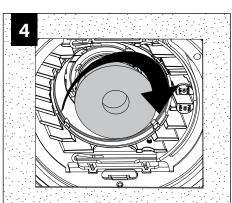
DISTRIBUTION KITS INCLUDE AN OPTIC AND REFLECTOR ASSEMBLY.

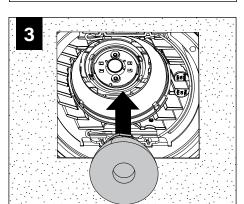
BOTH ITEMS MUST BE USED

TO ACHIEVE SPECIFIED

DISTRIBUTION.







DRIVER SERVICE



TO PREVENT ELECTRICAL SHOCK, **DISCONNECT ELECTRICAL SUPPLY BEFORE SERVICING**

