# ID<sup>+</sup> 2.5<sup>"</sup> Round Trimless Adjustable

FLCS2-RT

#### FOCAL POINT<sup>®</sup>

### **BEFORE YOU BEGIN**

- · Luminaires must be installed by a qualified electrician (check with local and national codes for proper installation).
- To prevent electrical shock, disconnect electrical supply before installation or servicing.
- Contractor is responsible for adequately reinforcing walls and/or ceilings to support fixture weight.
- Focal Point, LLC accepts no responsibility for inadequately reinforced walls and/or ceilings.
- The information contained in this drawing is the sole property of Focal Point, LLC. Any reproduction in part or whole without the written permission of Focal Point, LLC is prohibited.

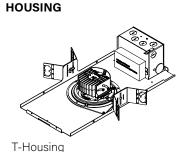
# **INSTRUCTION KEY**





LEVEL





TRIM







Solite Lens

Spot Optic, Spot Optic, no lens 0°- 15° tilt

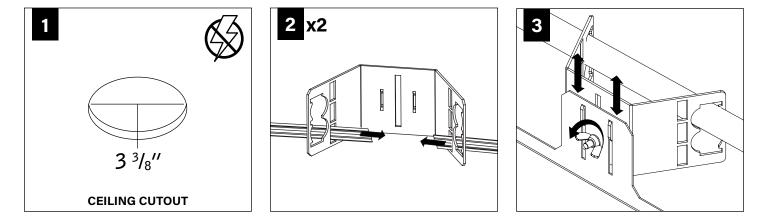
no lens 15°- 35° tilt

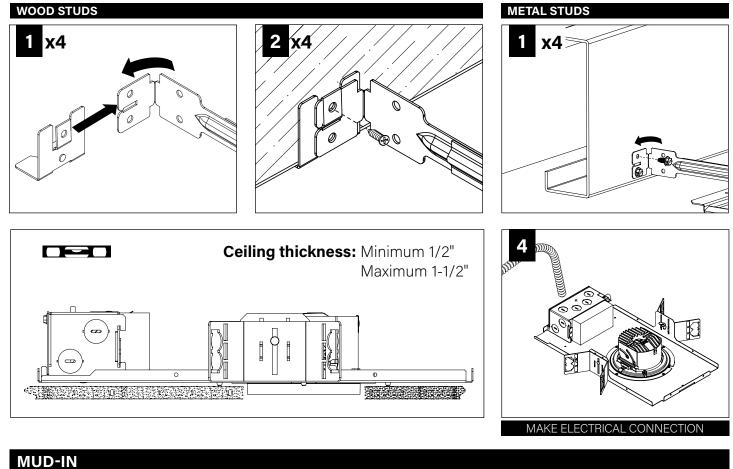


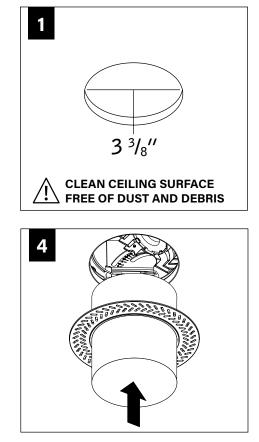
**OPTIONAL BAR HANGERS** SOLD SEPARATELY

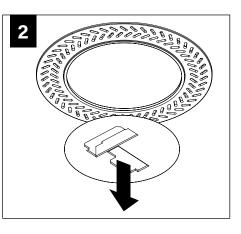


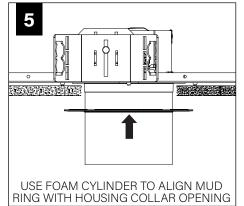
IC & CP Housing

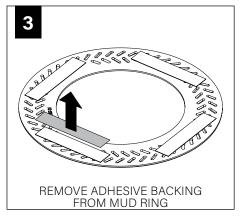


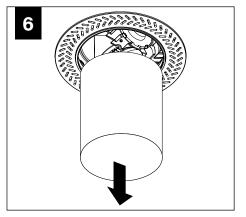


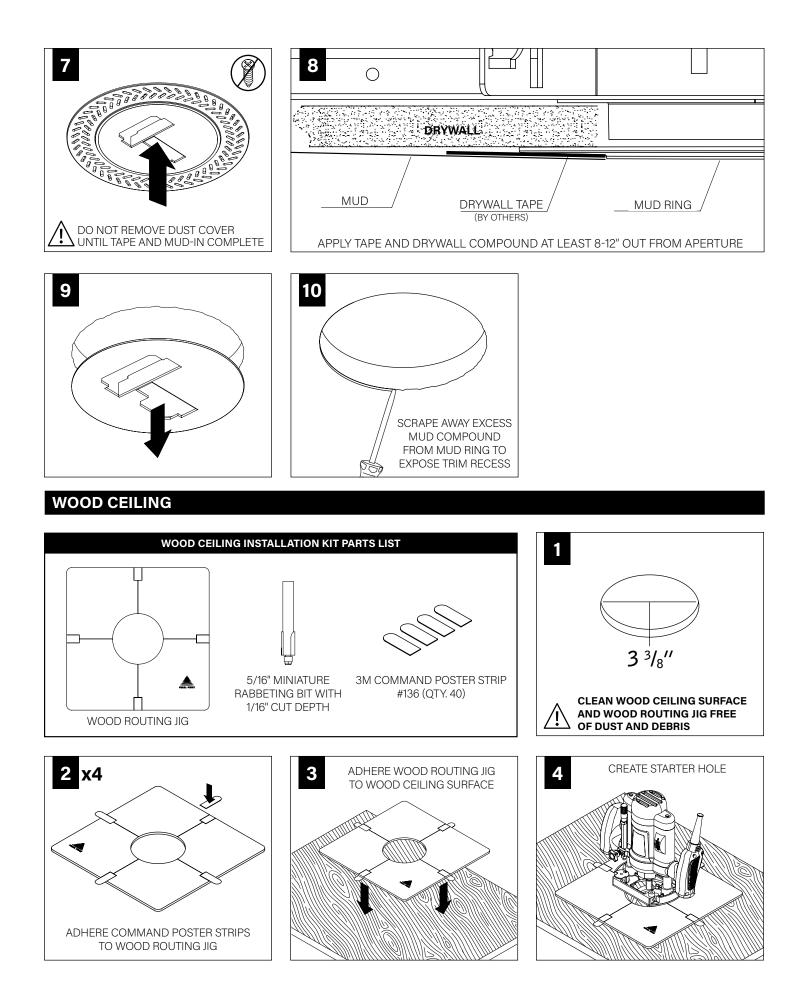


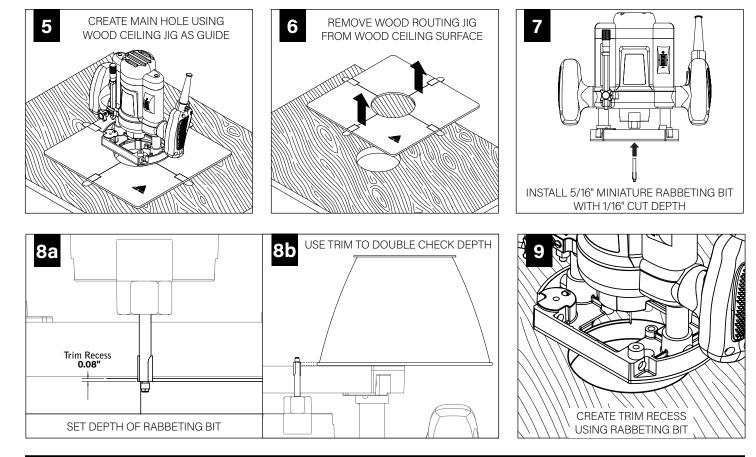




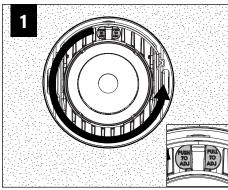






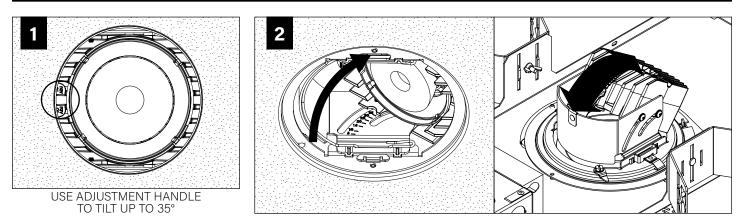


#### ROTATE

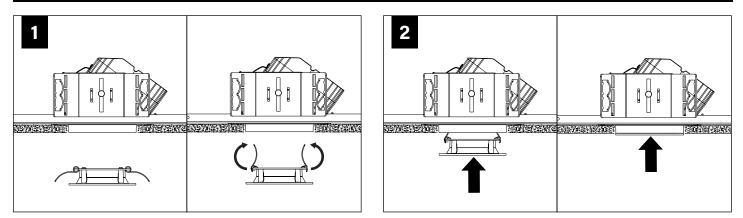


USE ADJUSTMENT HANDLE TO ROTATE UP TO 362°

#### TILT



#### TRIM INSTALLATION

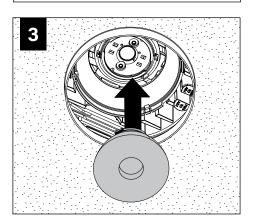


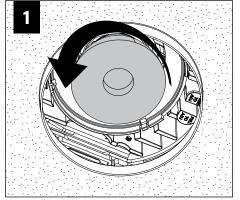
#### **OPTIC SERVICE**

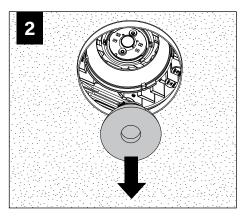


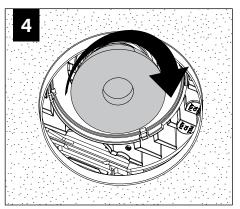
## **DISTRIBUTION KITS** INCLUDE AN OPTIC AND REFLECTOR ASSEMBLY.

#### BOTH ITEMS MUST BE USED TO ACHIEVE SPECIFIED DISTRIBUTION.









#### **DRIVER SERVICE**



TO PREVENT ELECTRICAL SHOCK, DISCONNECT ELECTRICAL SUPPLY BEFORE SERVICING

