# ID+2.5" Round Housing

## **BEFORE YOU BEGIN**

- Luminaires must be installed by a qualified electrician (check with local and national codes for proper installation).
- To prevent electrical shock, disconnect electrical supply before installation or servicing.
- Contractor is responsible for adequately reinforcing walls and/or ceilings to support fixture weight.
- Focal Point, LLC accepts no responsibility for inadequately reinforced walls and/or ceilings.
- The information contained in this drawing is the sole property of Focal Point, LLC. Any reproduction in part or whole without the written permission of Focal Point, LLC is prohibited.





POWER OFF



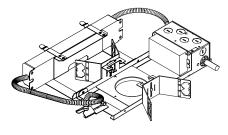
POWER ON

#### LUMINAIRE MUST BE INSTALLED PRIOR TO DRYWALL CEILING. ALL GRID LUMINAIRES MUST BE SECURED TO STRUCTURE ABOVE.

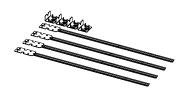
#### **COMPONENT KEY**

# NON-EMERGENCY THERMALLY PROTECTED, NON-IC

**EMERGENCY** REMOTE TEST SWITCH, NON-IC



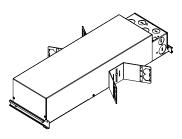




BAR HANGERS SOLD SEPARATELY

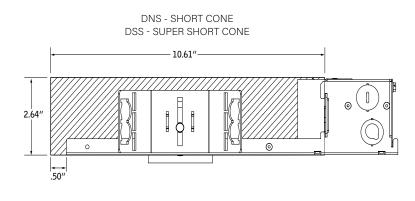
**OPTIONAL** 

IC/CP

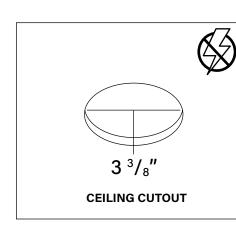


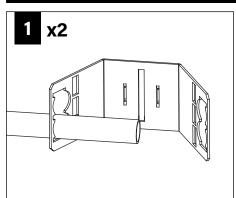


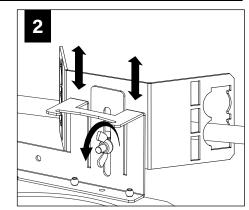
#### KEEP SHADED AREA FREE FROM OBSTRUCTION ABOVE CEILING

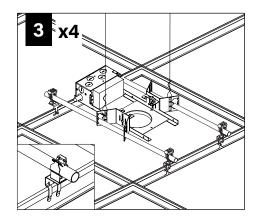


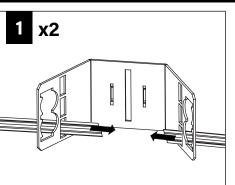
#### GRID - 1/2" CONDUIT & CLIP (BY OTHERS)



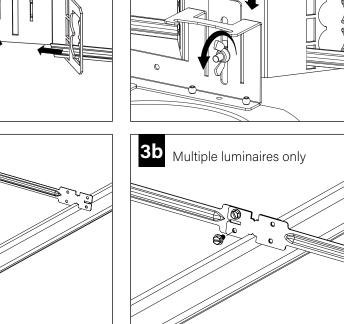






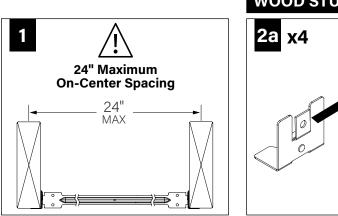


GRID - BAR HANGERS (SOLD SEPARATELY)



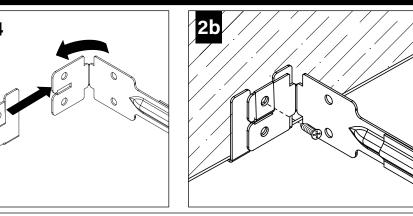
2


### DRYWALL - BAR HANGERS (SOLD SEPARATELY)

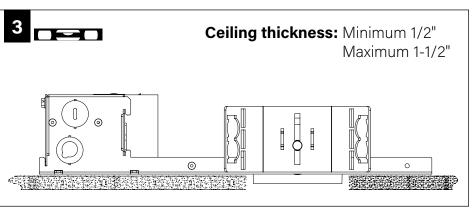


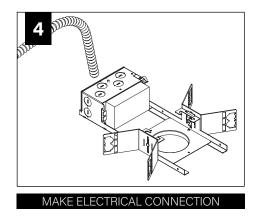
WOOD STUDS

3a x4

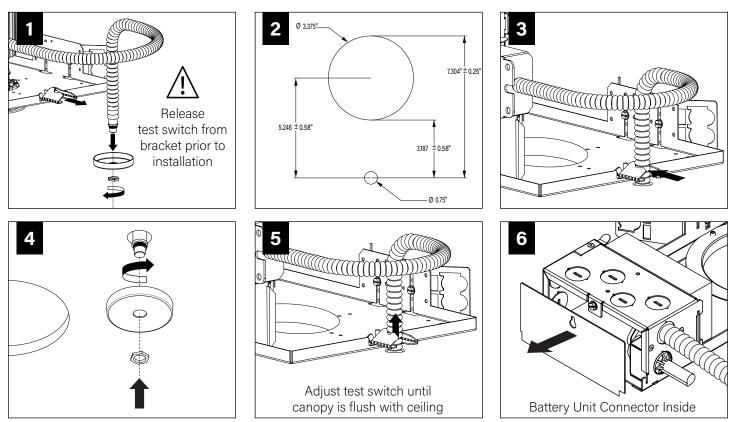








### **EMERGENCY - REMOTE TEST SWITCH**



# ABOVE CEILING ACCESS REQUIRED



## DRIVER SERVICE



#### TO PREVENT ELECTRICAL SHOCK, DISCONNECT ELECTRICAL SUPPLY BEFORE SERVICING

