
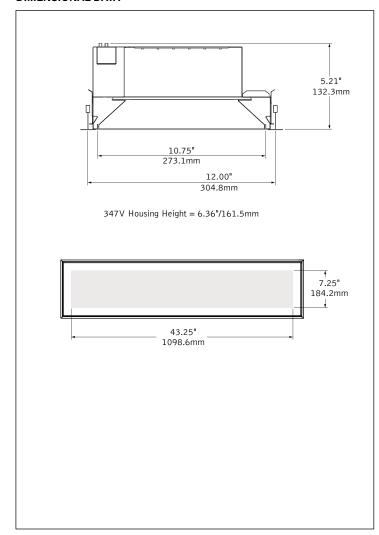
# Zephyr™ 1x4





## **DIMENSIONAL DATA**



## **FEATURES**

Architectural recessed 1'x4' with unique floating diffuser.

Lens element features an optical microstructure providing glare control and high levels of efficiency.

Zephyr features a one-piece, hinged bezel assembly that is easily removed for ease of maintenance.


Standard Right Light levels from 1,000 to 7,500 lumens.

Dimming options include DALI, 0-10V and Lutron EcoSystem.

Connected Solutions: Integrates with wired and wireless building lighting control systems.

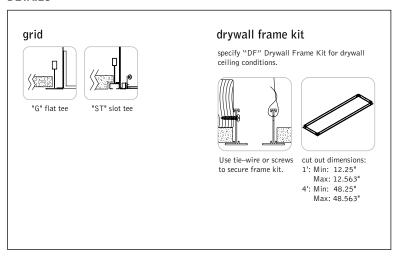
PoE compatible: Integrates with Power over Ethernet lighting systems via standard, low-voltage wires.

## **PERFORMANCE**



ixture: project

### **DETAILS**



#### **SPECIFICATIONS**

#### LED System

Proprietary linear LED module incorporates premium LEDs on a robust platform to achieve excellent thermal management. LEDs are placed to promote a uniform appearance. Available in 2700K, 3000K, 3500K or 4000K with CRI>80 or CRI>90. 3500K and 4000K with CRI>90 have a cyanosis observation index (COI) of 3.3 or less. 0-10V dimming driver standard. LED modules and drivers are replaceable from below. Color accuracy <3 SDCM.

#### Construction

24 Ga. steel housing. Bottom access 24 Ga. steel driver compartment. Positional brackets supplied as standard. Weight: 16 lbs.

# Optic

24 Ga. Steel reflectors finished in matte satin white powder coat. Layered lens system includes .020" thick frosted acrylic and .080" clear acrylic with optical microstructure.

#### Electrical

Standard 120-277V driver includes 0-10V analog dimming, 100% - 10% range. Power factor > .9. PoE compatible: Integrates with Power over Ethernet lighting systems via standard, low-voltage wires.

## Emergency

Emergency battery output—10 watts for 90 minutes. Maximum mounting height: 23.9ft Emergency Circuit with Connected Solutions (DLM1, LMFS1, LMFSD, NLT1, ENL1, CLM1, NXE1, WLXP) requires a UL924 compliant device, consult factory.

# Labels

UL and cUL listed. Suitable for Dry or Damp Locations, indoor use only.

#### Finish

Polyester powder coat applied over a 5-stage pre-treatment.

## Lumen Maintenance

Reported: L70 at 42,000 hours Calculated: L70 at 115,000 hours

Derived from EPA TM-21 calculator. Based on typical conditions, consult factory for additional data.

#### Reliability

At Focal Point, our products are designed to stand the test of time. Each luminaire is engineered using superior components, manufactured with the utmost care and rigorously tested. Contact us for reliability data.

#### Lifetime and warranty

LED system rated for operation in ambient environments up to 35°C. 5-year limited warranty.

# PERFORMANCE CHART

Delivered Lumens	Tested System Watts	LPW
1000	11	94
1500	15	100
2000	20	105
2500	25	102
3000	30	100
3500	37	97
4000	44	94
4500	40	112

Delivered Lumens	Tested System Watts	LPW
5000	46	109
5500	51	108
6000	58	106
6500	61	106
7000	67	104
7500	73	104

Based on 3500K, 80 CRI. Lumen multipliers: Lumen output may vary +/- 5%. Actual wattage may vary +/- 5%.

# ORDERING

ORDERING		
Luminaire Series		FZR
Zephyr <b>Nominal Size</b>	FZR	14
1' x 4' Shielding	14	FL
Frosted Lens Lumen Output	FL	
1000 Lumens	1000L	
1500 Lumens	1500L	
2000 Lumens	2000L	
2500 Lumens	2500L	
3000 Lumens	3000L	
3500 Lumens	3500L	
4000 Lumens	4000L	
4500 Lumens	4500L	
5000 Lumens	5000L	
5500 Lumens	5500L	
6000 Lumens	6000L	
6500 Lumens	6500L	
7000 Lumens	7000L	
7500 Lumens	7500L	
Color Temperature	7500L	
2700K, 80+ CRI <b>or</b> 90+ CRI	27K or 927K	
3000K, 80+ CRI <b>or</b> 90+ CRI	30K <b>or</b> 930K	
3500K, 80+ CRI <b>or</b> 90+ CRI	35K <b>or</b> 935K	
4000K, 80+ CRI <b>or</b> 90+ CRI	40K <b>or</b> 940K	
Circuits		1C
Single Circuit	1C	
<b>Voltage</b> UNV 120/277 Volt	UNV	
347 Volt (LD1, CLM1 only. Not available with EM) Low Voltage	347 LV	
Control System & Dimming Level	_,	
0-10V - 10% Dimming	LD1	
0-10V - 1% Dimming	L11	
Low Voltage, PoE compatible	LVN	
(No driver. Not available with EM or EC. LV Voltage only.)  Lutron Hi-Lume EcoSystem (LDE1) -	LH1	
1% Dimmina		
DALI - 1% Dimming	D11	
Step Dimming (120/277 only.)	SD5	
Wattstopper DLM - 1% Dimming	DLM1	
(Not available with CP.)  Wattstopper Fixture Sensor  Low Density – 1% Dimming	LMFS1	
(Remote mounted sensor.) Wattstopper Fixture Sensor High Density – 1% Dimming	LMFSD	
(Remote mounted sensor.)  Acuity nLight - 1% Dimming	NLT1	
(Not available with CP.) Enlighted Smart Sensor - 1% Dimming	ENL1	
(Remote mounted sensor)  Encelium CLM Connected Lighting  Modulo - 1% Dimming	CLM1	
Module - 1% Dimming Current NX Enabled – 1% Dimming (Not available with CP.)	NXE1	
WaveLinx Pro – 1% Dimming (Remote mounted sensor.)	WLXP	
<b>Mounting</b> Drywall Frame Kit	F	
(Not available with CLM1, DLM1, NXE1 or NLT1) <b>Grid</b>	G	
Slot Tee	ST	
Factory Options		
	AR	
Air Return (Housing height 5.78in/146.7mm. Not compatible with Drywall Frame Kit.)	An	
Chicago Plenum (Not available with flex whip)	CP	
Emergency Battery (120/277 only.)	EM	
6' New York City Flex Whip (120V)	FNY1	
6' New York City Flex Whip (277V)	FNY2	
6' Flex Whip	FW	
•		WH
Finish Matte White Housing	\\/LI	****
Matte White Housing	WH	



Focal Point provides flexibility in meeting the needs of each project by integrating with several building lighting control systems. A variety of sensors, drivers and other components can be specified that allow the luminaires to communicate with wired and wireless networks. All zoning can be digitally reconfigured through the application software. Daylight harvesting, occupancy sensing, integration with HVAC systems, and individual controls enable the monitoring and modulating of light levels and temperature in order to save energy, reduce costs and maximize occupants' comfort. All Connected Solutions luminaires require a compatible building control system.<sup>†</sup>

Connected Solution	Ordering Code	Model #**	Protocol	Compatible Networks*	Occupancy & Daylight	Temperature Reporting	Communication to Luminaire	Drivers
<b>La legrand</b> ®	DLM1	LMFC-011	DLM	DLM	Enabled	No	Wired	Advance by Signify, Optotronic by eldoLED
WATTSTOPPER*	LMFS1	LMFS-601 & LMFI-111	DLM Wireless	DLM	Enabled	No	Wireless	Advance by Signify
	LMFSD	LMFS-601						Optotronic by eldoLED (Dexal)
COOPER Lighting Solutions	WLXP	OEM-WAA	WaveLinx Wireless	WaveLinx Pro Trellix	Enabled	No	Wireless (WaveLinx Pro Wireless Area Controller)	Advance by Signify
@CRESTRON.	D11	Specified	DALI	Crestron Zūm Wireless & SpaceBuilder	Enabled	No	Wired	eldoLED ECOdrive
	L11	Driver	0-10V					Advance by Signify
ENCELIUM	CLM1	ZBHA-CLM- DIM-ENC	ZigBee	Encelium X Light Management System	Enabled	No	Wireless	Optotronic by eldoLED Advance by Signify
€ Enlighted	ENL1	SU-5E-IOT	Enlighted RF	Enlighted	Integrated	Yes	Wireless	Advance by Signify
<b>%LUTRON</b>	LH1	LDE1	EcoSystem	Quantum, Energi Savr Node, Energi TriPak	Enabled	No	Wired	Lutron Hi-Lume
nLiGHT	NLT1	nEPS-60-IO	nLight	nLight	Enabled	No	Wired	eldoLED ECOdrive, eldoLED SOLOdrive
LIGHTING CONTROLS	NXE1	NXFM-LV	NX	NX Distributed Intelligence	Enabled	No	Wired	Optotronic by eldoLED

<sup>\*</sup>Not all compatible networks may be listed. \*\*For performance data and additional control system details please visit the connected solutions manufacturer websites. Primary drivers are listed in **bold.** To specify a particular driver please consult factory. †Controls systems supplied by others.