$\underset{\mathsf{FSM4L-G}}{\mathsf{Seem}^{\$}} \, \, 4 \, \mathsf{led} \, \mathsf{grid} \, \mathsf{ceiling}$

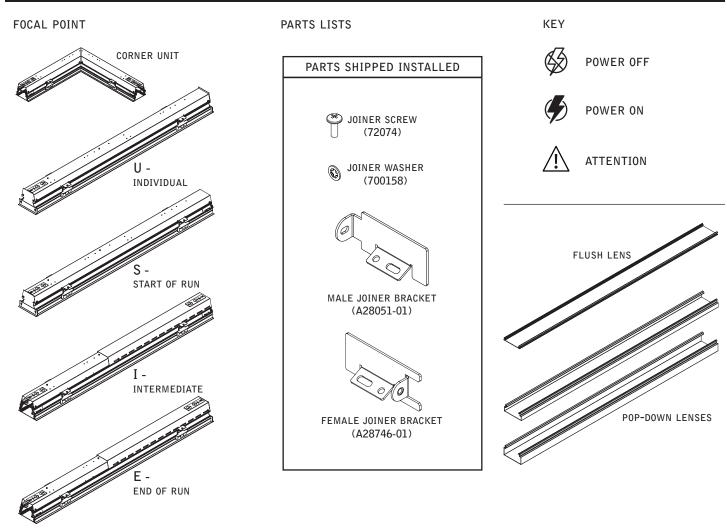




A

CONFIGURATIONS ARE RUN SPECIFIC, PLEASE CONSULT FACTORY DRAWINGS BEFORE BEGINNING INSTALLATION.



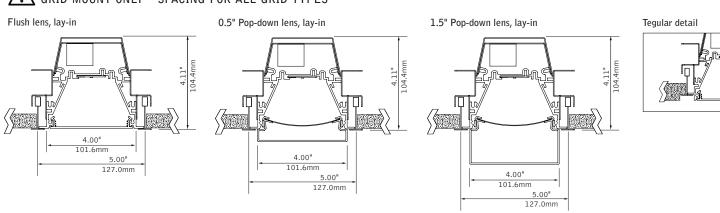




INDIVIDUAL UNITS CANNOT BE JOINED IN THE FIELD.

M GF

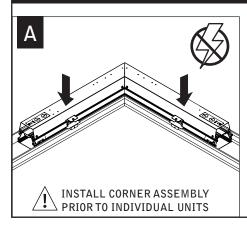
GRID MOUNT ONLY - SPACING FOR ALL GRID TYPES

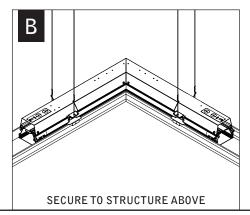


Luminaires must be installed by a qualified electrician (check with local and national codes for proper installation).

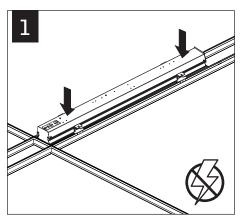
To prevent electrical shock, disconnect electrical supply before installation or servicing.

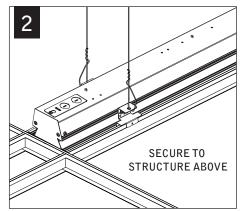
CORNER ASSEMBLY





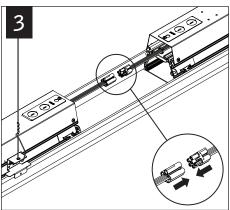
JOINING INSTALLATIONS
SKIP TO STEP 3

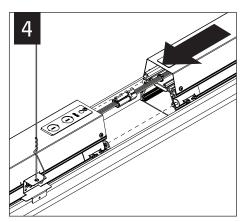


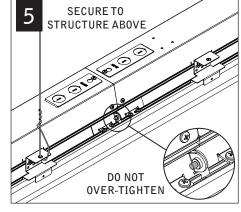


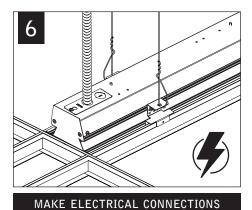
INDIVIDUAL INSTALLATIONS SKIP TO STEP 6

NOTE: INDIVIDUAL UNITS CANNOT BE JOINED IN THE FIELD.









EMERGENCY



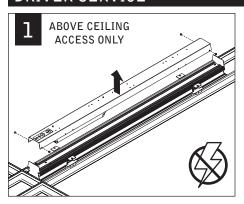
SEE BATTERY MANUFACTURER INSTRUCTIONS

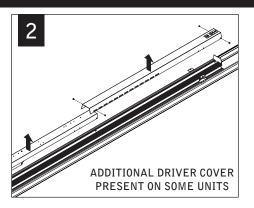
EMERGENCY MAXIMUM MOUNTING HEIGHT:
FLUSH LENS: 19.00'
1/2" POP-DOWN LENS: 16.00'

Luminaires must be installed by a qualified electrician (check with local and national codes for proper installation).

To prevent electrical shock, disconnect electrical supply before installation or servicing.

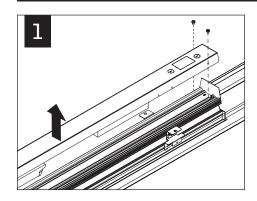
DRIVER SERVICE

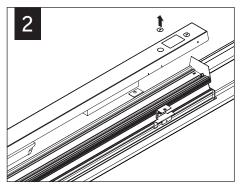


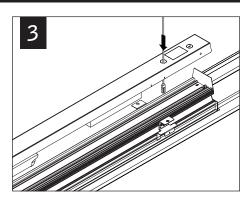


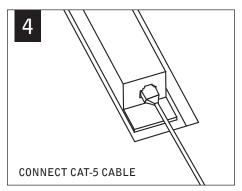
CONCECTED

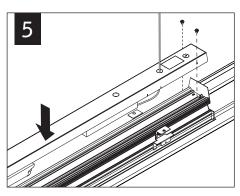
ACUITY nLIGHT

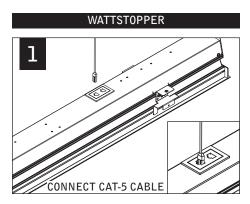












Contractor is responsible for adequately reinforcing walls and/or ceilings to support luminaire weight. Focal Point, LLC accepts no responsibility for inadequately reinforced walls and/or ceilings. The information contained in this drawing is the sole property of Focal Point, LLC. Any reproduction in part or whole without the written permission of Focal Point, LLC is prohibited.