# Seem® 4-LP

FSM4LP





FOCAL POINTS



### **BEFORE YOU BEGIN**

- · Luminaires must be installed by a qualified electrician (check with local and national codes for proper installation).
- To prevent electrical shock, disconnect electrical supply before installation or servicing.
- Contractor is responsible for adequately reinforcing walls and/or ceilings to support fixture weight.
- Focal Point, LLC accepts no responsibility for inadequately reinforced walls and/or ceilings.
- The information contained in this drawing is the sole property of Focal Point, LLC. Any reproduction in part or whole without the written permission of Focal Point, LLC is prohibited.

#### **INSTRUCTION KEY**



**ATTENTION** 



**SEE ADDITIONAL INSTRUCTIONS** 



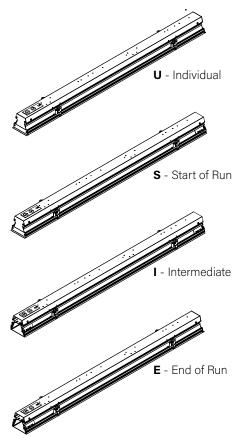
**POWER OFF** 



**POWER ON** 

### **COMPONENT KEY**

#### **FOCAL POINT**



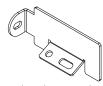
#### **SHIPPED INSTALLED**



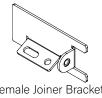
Joiner Screw (72074)



Joiner Washer (700158)



Male Joiner Bracket (A28051-01)

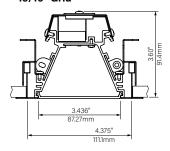


Female Joiner Bracket (A28746-01)

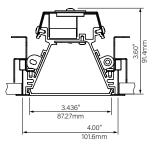
#### **SPACING FOR ALL GRID TYPES**

#### Flush Lens

15/16" Grid

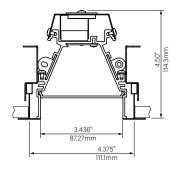


9/16" Grid

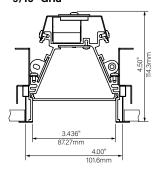


**Regress Lens** 

15/16" Grid

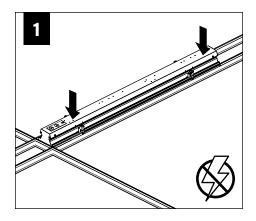


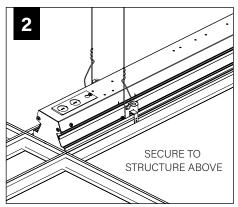
9/16" Grid



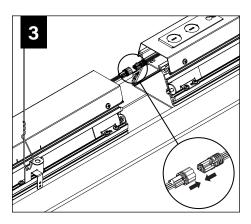


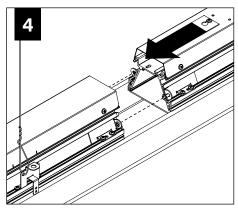
- **GRID MOUNT ONLY**
- **EMERGENCY CONTROL DEVICE (ECD) ADDS 0.125" TO OVERALL HEIGHT**

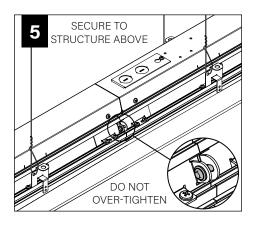


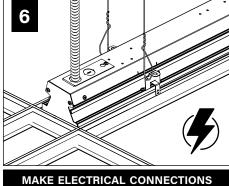






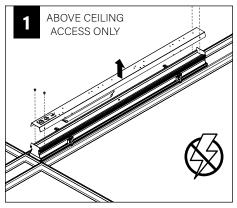






MARL LLECTHICAL CONNECTIONS

# DRIVER SERVICE



### **EMERGENCY**

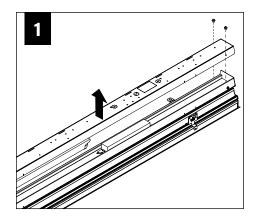


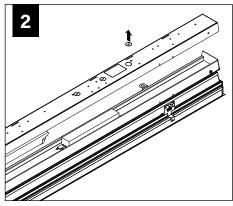
SEE BATTERY MANUFACTURER INSTRUCTIONS

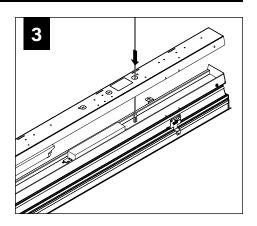
EMERGENCY MAXIMUM MOUNTING HEIGHT: 19.00'

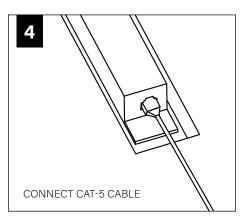


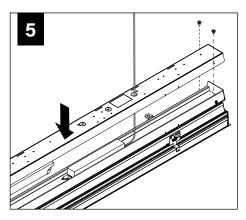
# ACUITY nLIGHT)



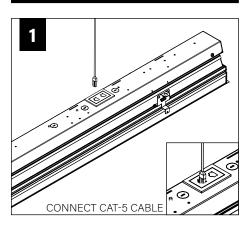








## WATTSTOPPER



# **HUBBELL NX**

