Seem® 4 LED Asymmetric trim flange

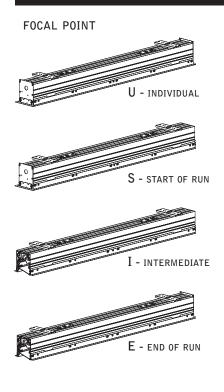
FSM4AL-TF

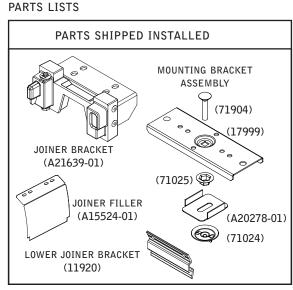


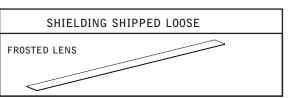
NEW CONSTRUCTION ONLY

CONFIGURATIONS ARE RUN SPECIFIC, PLEASE CONSULT FACTORY DRAWINGS BEFORE BEGINNING INSTALLATION.









KEY



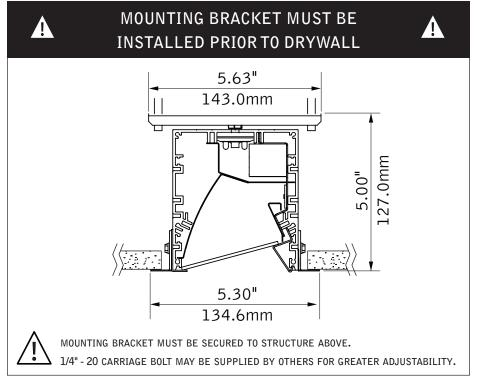
POWER OFF

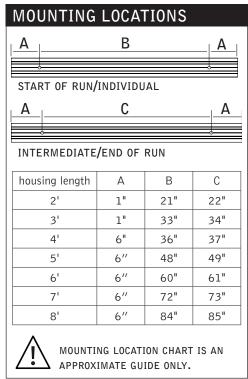


POWER ON



ATTENTION

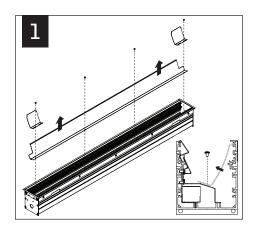


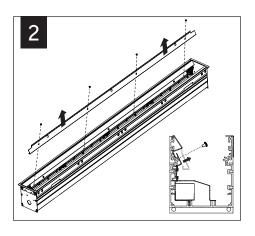


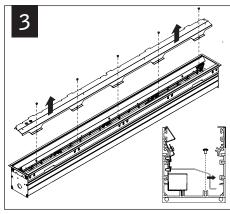
Luminaires must be installed by a qualified electrician (check with local and national codes for proper installation).

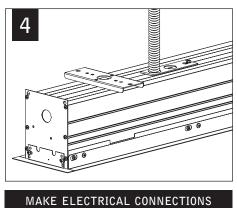
To prevent electrical shock, disconnect electrical supply before installation or servicing.

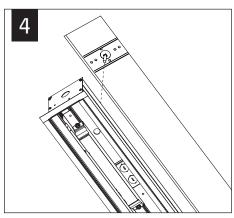
CEILING CUTOUT CEILING CUTOUT LENGTH = NOMINAL RUN LENGTH MINUS 5/16" (+/- 1/16") EXAMPLE: 12' RUN LENGTH = 11' 11-3/4" CUTOUT LENGTH 4.50" MIN 4.625" MAX

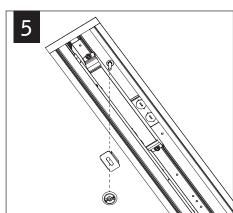


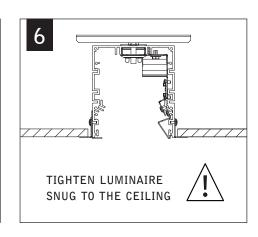


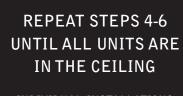




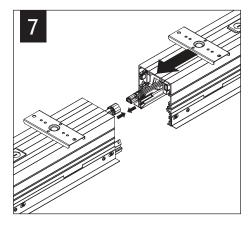


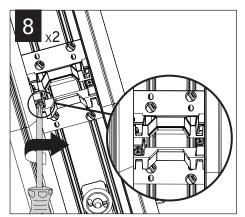






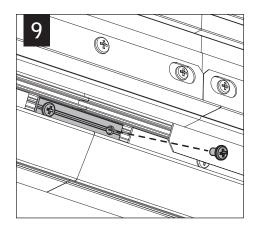
INDIVIDUAL INSTALLATIONS SKIP TO STEP 11

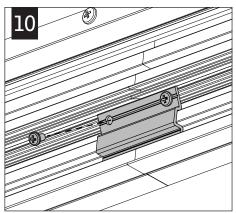


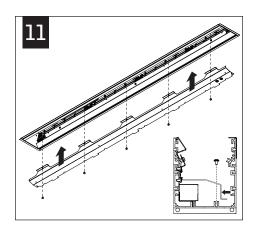


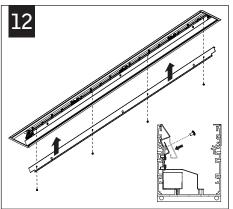
Luminaires must be installed by a qualified electrician (check with local and national codes for proper installation).

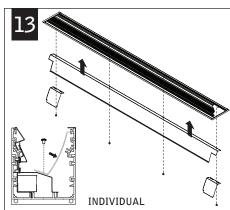
To prevent electrical shock, disconnect electrical supply before installation or servicing.

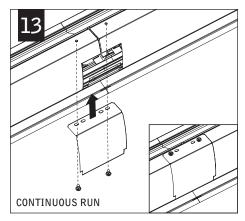


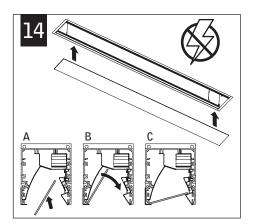




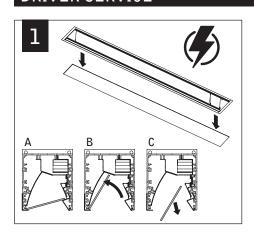


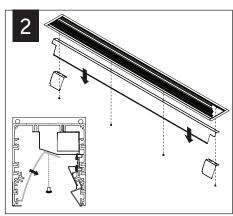


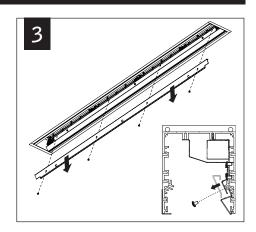




DRIVER SERVICE

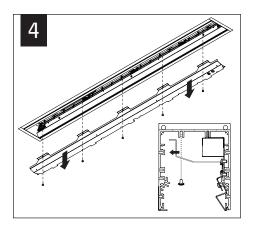


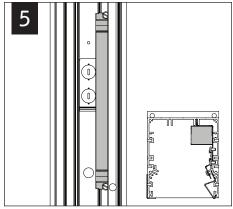




Luminaires must be installed by a qualified electrician (check with local and national codes for proper installation).

To prevent electrical shock, disconnect electrical supply before installation or servicing.





Contractor is responsible for adequately reinforcing walls and/or ceilings to support luminaire weight. Focal Point, LLC accepts no responsibility for inadequately reinforced walls and/or ceilings. The information contained in this drawing is the sole property of Focal Point, LLC. Any reproduction in part or whole without the written permission of Focal Point, LLC is prohibited.