Seem[®] 2 LED FSM2L-TF | FSM2L-NF | Trim Flange | No Flange

FOCAL POINT

INCLUDED HARDWARE

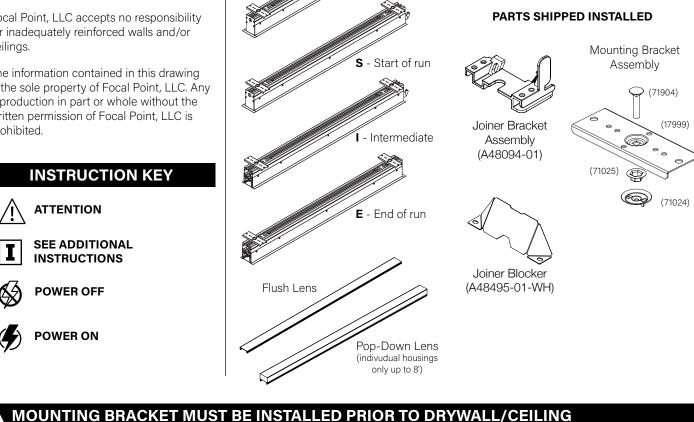
Reflector Screw

(72010) (8-18 x 1/4 Self tapping screw)

COMPONENT KEY

BEFORE YOU BEGIN

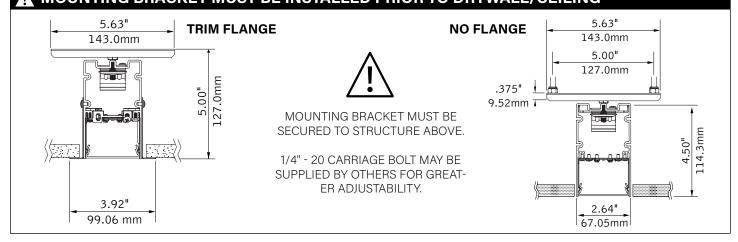
- · Luminaires must be installed by a qualified electrician (check with local and national codes for proper installation).
- To prevent electrical shock, disconnect electrical supply before installation or servicing.
- Contractor is responsible for adequately reinforcing walls and/or ceilings to support fixture weight.
- Focal Point, LLC accepts no responsibility for inadequately reinforced walls and/or ceilings.
- The information contained in this drawing is the sole property of Focal Point, LLC. Any reproduction in part or whole without the written permission of Focal Point, LLC is prohibited.



Corner Unit

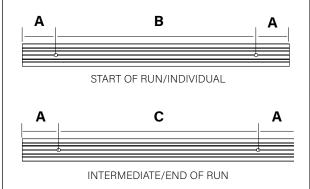
U - Individual

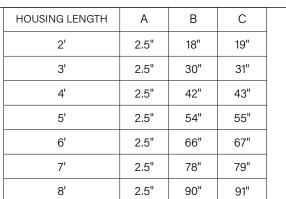
FOCAL POINT



A brand of **Degrand**

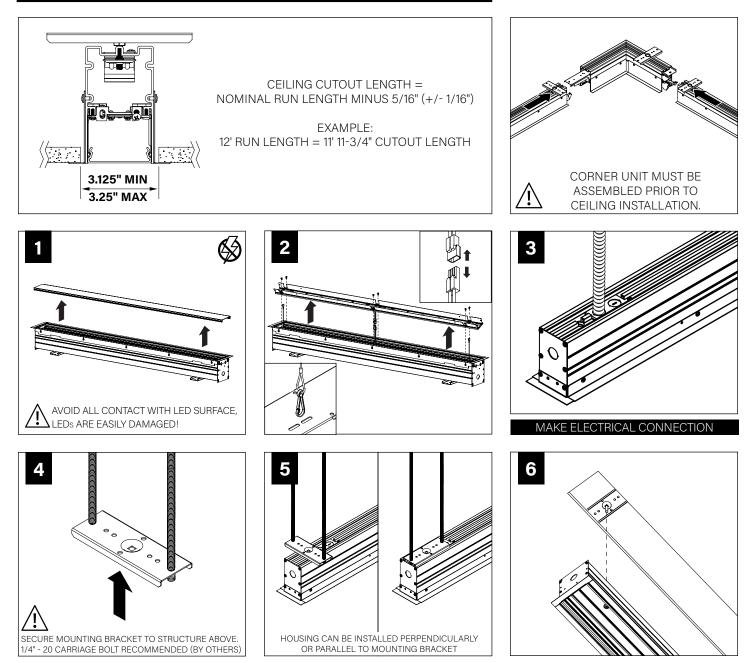
MOUNTING LOCATIONS



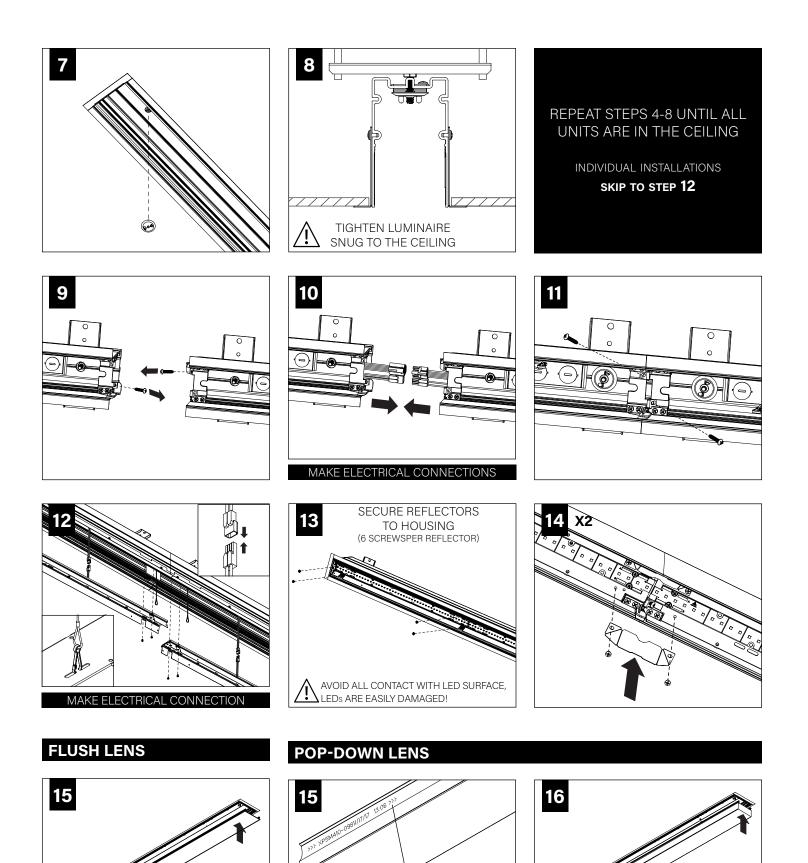


MOUNTING LOCATION CHART IS AN APPROXIMATE GUIDE ONLY.

CEILING CUTOUT - TRIM FLANGE



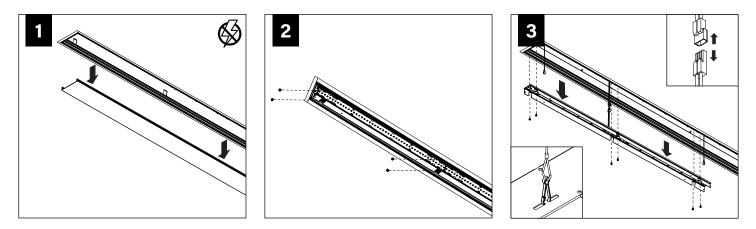
IS0837 REV. A



IS0837 REV. A

USE IMPRINT ON 0.5" POP-DOWN LENSES TO ENSURE ALL LENSES ARE INSTALLED FACING THE SAME DIRECTION

DRIVER SERVICE



EMERGENCY



SEE BATTERY MANUFACTURER INSTRUCTIONS

EMERGENCY MAXIMUM MOUNTING HEIGHT: 17.9'