Seem 2 LED Direct/Indirect

Wall Mount | FSM2BW



FOCAL POINT



BEFORE YOU BEGIN

- Luminaires must be installed by a qualified electrician (check with local and national codes for proper installation).
- To prevent electrical shock, disconnect electrical supply before installation or servicing.
- Contractor is responsible for adequately reinforcing walls and/or ceilings to support fixture weight.
- Focal Point, LLC accepts no responsibility for inadequately reinforced walls and/or ceilings.
- The information contained in this drawing is the sole property of Focal Point, LLC.
 Any reproduction in part or whole without the written permission of Focal Point, LLC is prohibited.

INSTRUCTION KEY



ATTENTION



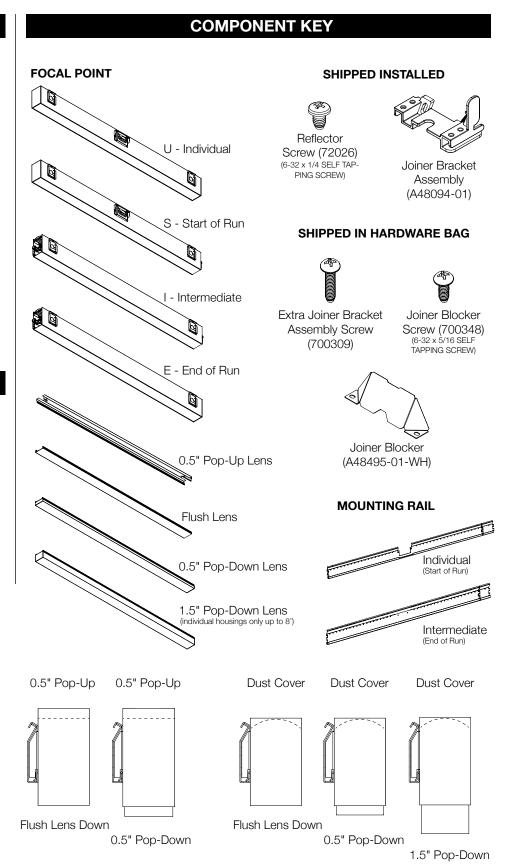
SEE ADDITIONAL INSTRUCTIONS



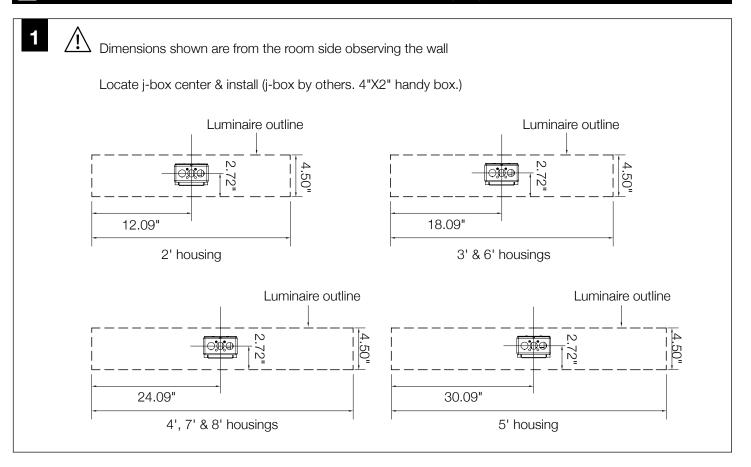
POWER OFF

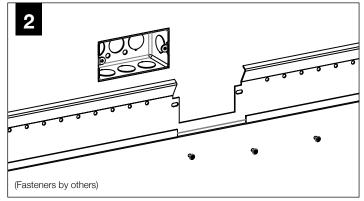


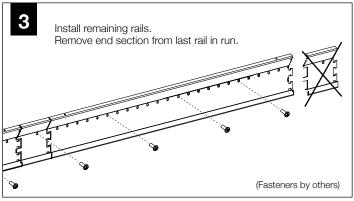
POWER ON



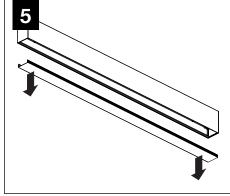
▲ INDIVIDUAL UNIT INSTALLATION FOLLOW STEPS 1-7, 11, 13 & 14

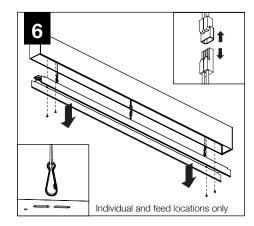


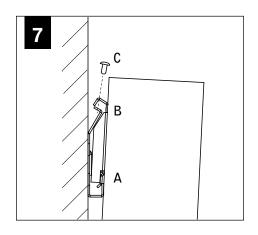


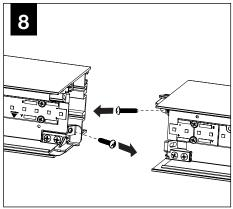


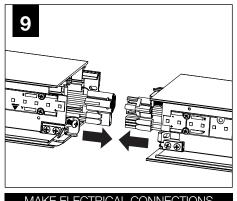




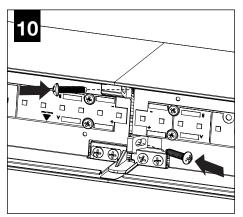


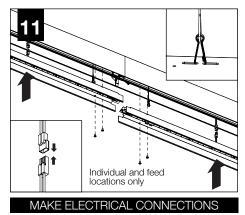


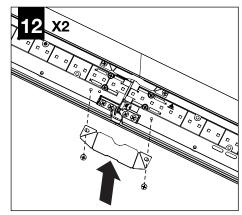


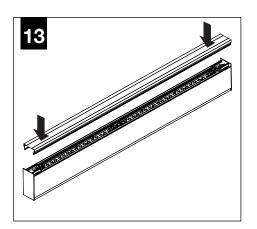


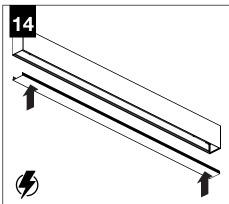
MAKE ELECTRICAL CONNECTIONS

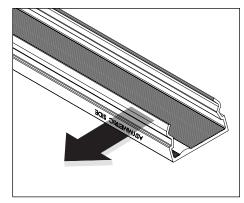












Asymmetric Lens Distribution Direction

DRIVER SERVICE

