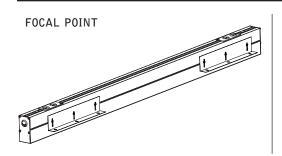
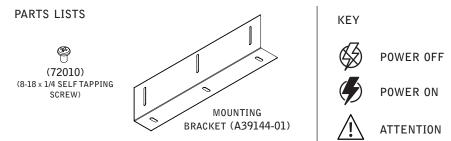
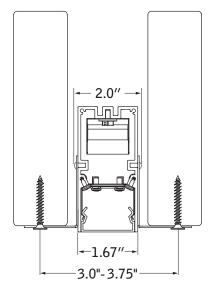
$seem^{^{\mathsf{TM}}} \; 1 \; \mathsf{XFN} \; \& \; \mathsf{XFW} \; \mathsf{mounting} \; \mathsf{bracket}$



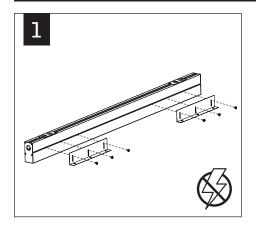


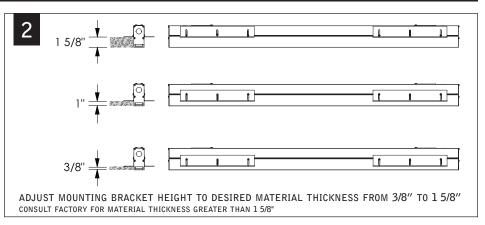




FIXTURE LENGTH	NUMBER OF MOUNTING KITS
1'11"	1
2′	1
2' 11"	1
3′	2
4′	2
4' 11"	2
5′	3
6′	3
6′11″	3
7′	4
7′ 11″	4
8′	4

MOUNTING BRACKET INSTALLATION





SECURE MOUNTING BRACKET TO INSTALLATION SUPPORTS, IF APPLICABLE (HARDWARE BY OTHERS)

Luminaires must be installed by a qualified electrician (check with local and national codes for proper installation).

To prevent electrical shock, disconnect electrical supply before installation or servicing.