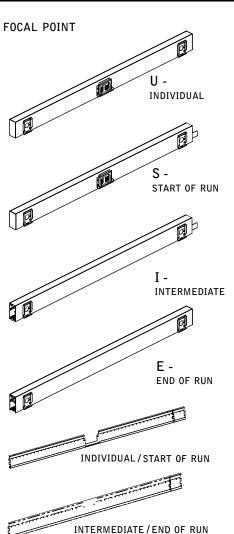
## $\underset{\mathsf{FSM1W}\,\mathsf{|}\,\mathsf{FSM1BW}}{\mathsf{FSM1BW}}^\mathsf{TM} \ \ \mathsf{wall} \ \mathsf{mount}$

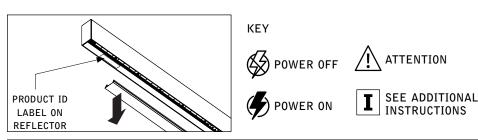




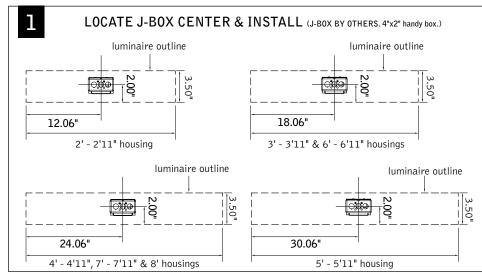
CONFIGURATIONS ARE RUN SPECIFIC, PLEASE CONSULT FACTORY DRAWINGS BEFORE BEGINNING INSTALLATION.

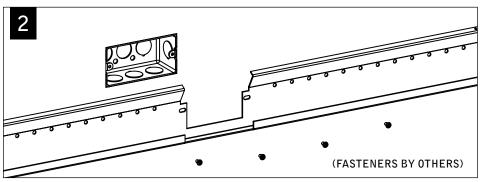


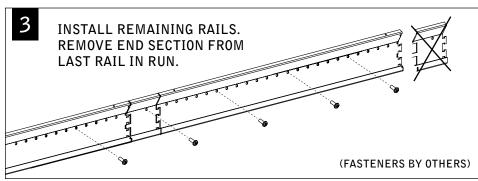




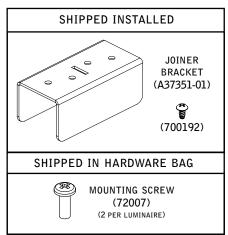
## INDIVIDUAL INSALLATIONS FOLLOW STEPS 1-6, 10 & 11







## PARTS LISTS

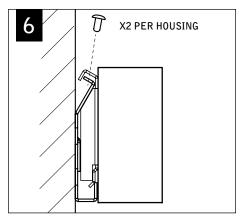


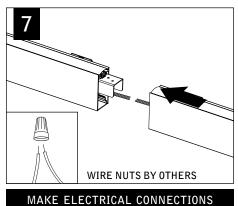
Luminaires must be installed by a qualified electrician (check with local and national codes for proper installation).

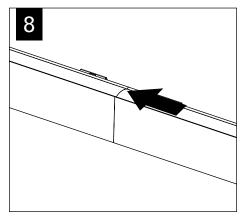
To prevent electrical shock, disconnect electrical supply before installation or servicing.

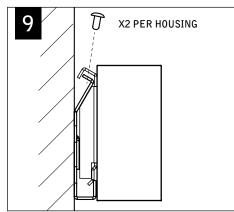


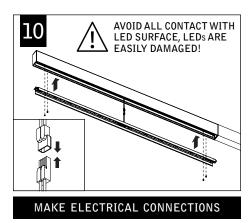


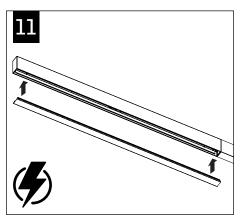


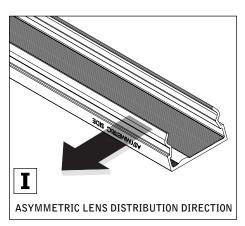






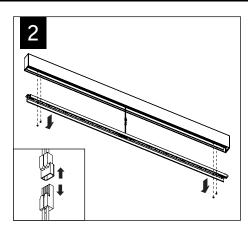






## **DRIVER SERVICE**





Contractor is responsible for adequately reinforcing walls and/or ceilings to support luminaire weight. Focal Point, LLC accepts no responsibility for inadequately reinforced walls and/or ceilings. The information contained in this drawing is the sole property of Focal Point, LLC. Any reproduction in part or whole without the written permission of Focal Point, LLC is prohibited.