Seem® 1 Trio Surface Mount



FSM1FP-T-SM

FOCAL POINT



BEFORE YOU BEGIN

- Configurations are run specific, please consult factory drawings before beginning installation.
- Luminaires must be installed by a qualified electrician (check with local and national codes for proper installation).
- To prevent electrical shock, disconnect electrical supply before installation or servicing.
- Contractor is responsible for adequately reinforcing walls and/or ceilings to support fixture weight.
- Focal Point, LLC accepts no responsibility for inadequately reinforced walls and/or ceilings.
- The information contained in this drawing is the sole property of Focal Point, LLC.
 Any reproduction in part or whole without the written permission of Focal Point, LLC is prohibited.

INSTRUCTION KEY



ATTENTION



SEE ADDITIONAL INSTRUCTIONS



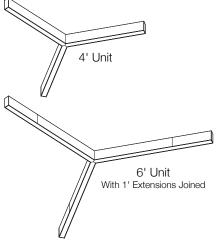
POWER OFF



POWER ON

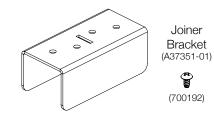
COMPONENT KEY

FOCAL POINT



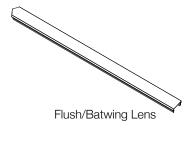


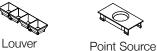
SHIPPED INSTALLED

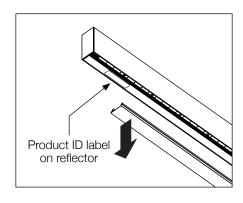


SHIPPED IN HARDWARE BAG







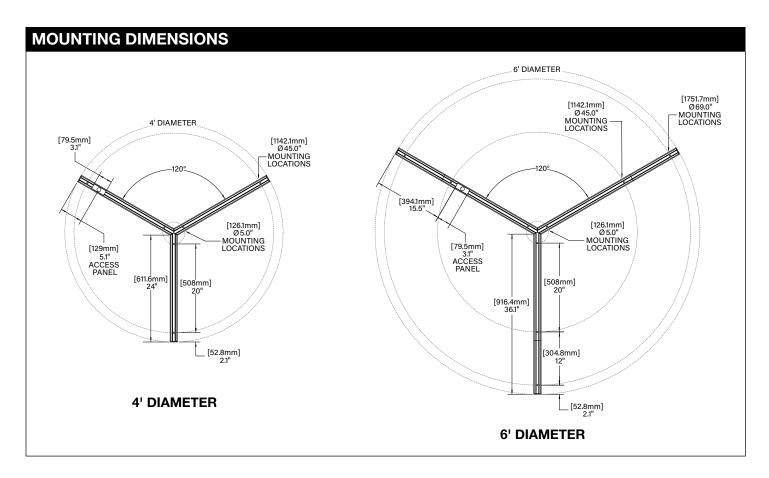


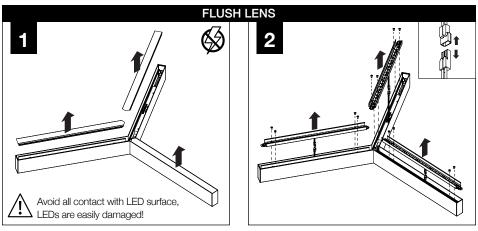


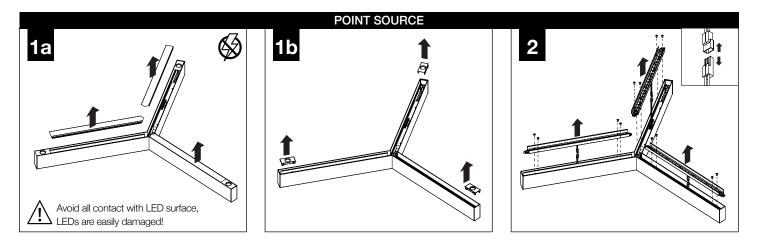
SEE **PAGES 2-3** FOR SINGLE POINT SUSPENSION INSTALLATION

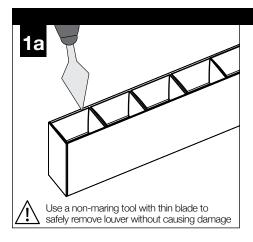
SEE **PAGES 3-4** FOR MULTI-POINT SUSPENSION INSTALLATION

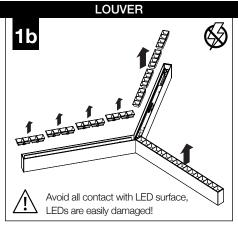
SEE **PAGE 4** FOR 6' UNIT JOINING INSTALLATION

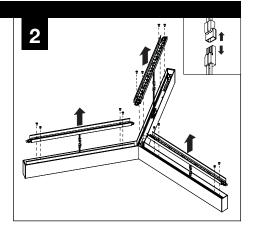


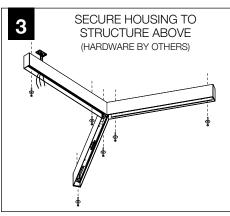


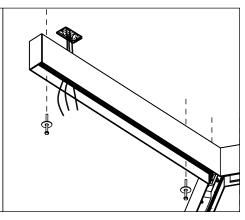


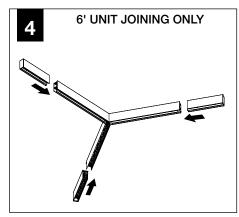


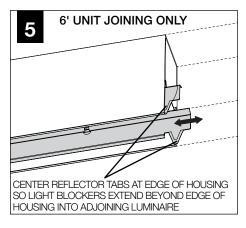


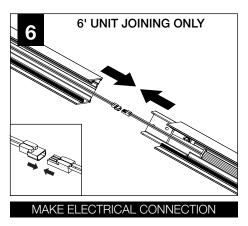


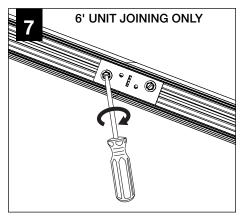


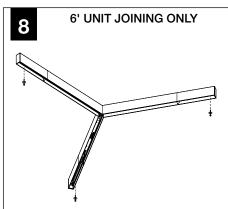


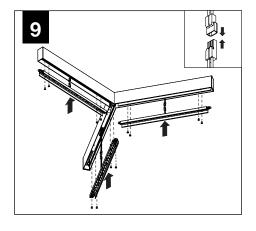


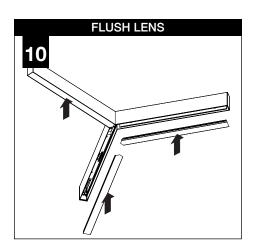


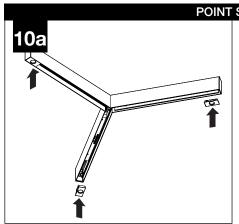


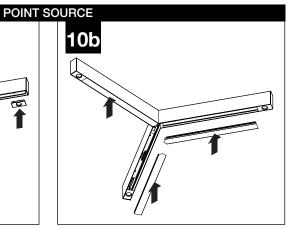


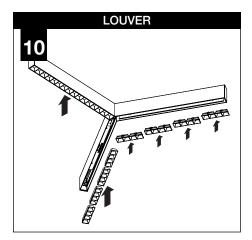












DRIVER SERVICE



