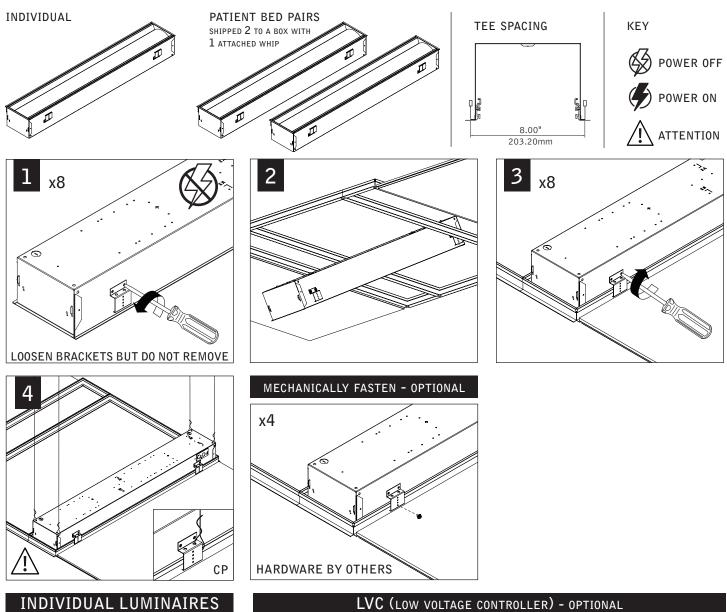
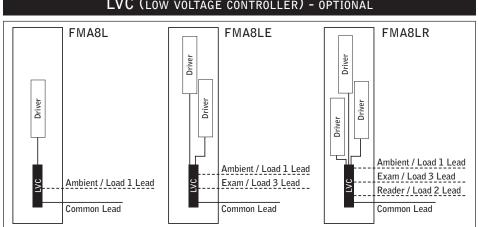
Apollo™8 LED

FMA8L | FMA8LE | FMA8LR





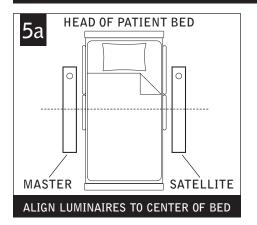
MAKE BRANCH CIRCUIT CONNECTION

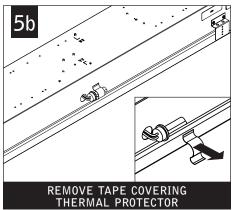


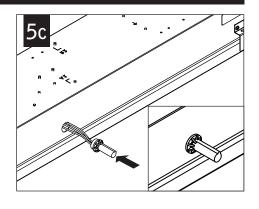
Luminaires must be installed by a qualified electrician (check with local and national codes for proper installation).

To prevent electrical shock, disconnect electrical supply before installation or servicing.

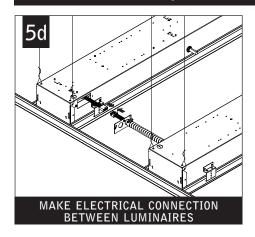
PATIENT BED PAIRS

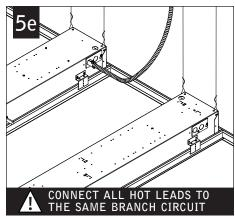




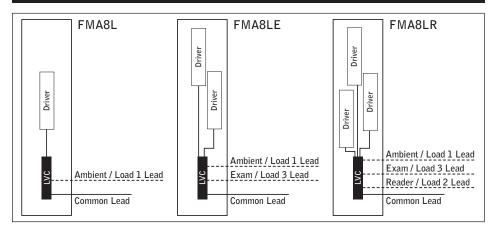


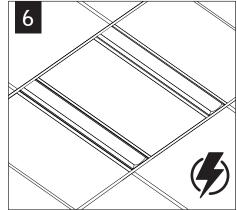
PATIENT BED PAIRS





LVC (LOW VOLTAGE CONTROLLER) - OPTIONAL





Luminaires must be installed by a qualified electrician (check with local and national codes for proper installation).

To prevent electrical shock, disconnect electrical supply before installation or servicing.

DRYWALL INSTALLATION

CEILING STUDS MAY NEED TO BE NOTCHED TO ACCOMMODATE ELECTRICAL FEEDS AND THERMAL PROTECTOR

20.56

20.56

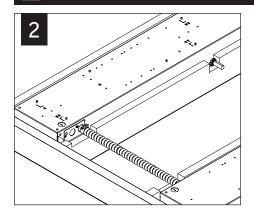
20.56

20.56

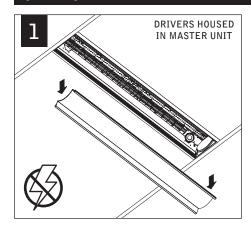
4.99

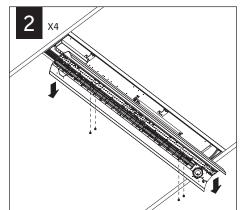
47.71

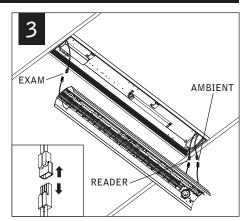
I SEE FOCAL POINT FRAME KIT INSTRUCTION SHEET IS160



SERVICE







Contractor is responsible for adequately reinforcing walls and/or ceilings to support luminaire weight. Focal Point, LLC accepts no responsibility for inadequately reinforced walls and/or ceilings. The information contained in this drawing is the sole property of Focal Point, LLC. Any reproduction in part or whole without the written permission of Focal Point, LLC is prohibited.