
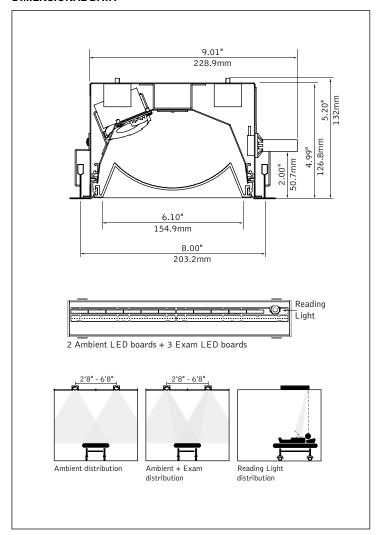
Apollo 8 LED Ambient + Exam + Reading Light





DIMENSIONAL DATA



FEATURES


8" wide ambient recessed patient bed light pair with exam and reading light functions.

Radial extruded acrylic diffuser with internal ribs provides brightness control, even illumination, and easy wipe down for cleaning.

Sold as tandem luminaires with master and satellite connected by a low voltage whip. Single power feed allows for easy maintenance.

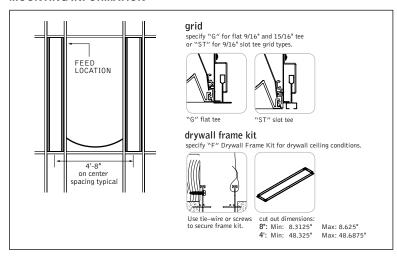
Custom Curbell dimmable low voltage controller option enables dimming capabilities from a bedside pillow speaker.

PERFORMANCE



ixture: projec

MOUNTING INFORMATION



SPECIFICATIONS

LED System

Proprietary linear LED module incorporates premium LEDs on a robust platform to achieve excellent thermal management. LEDs are placed to promote a uniform appearance. Ambient/Exam functions available in 3000K, 3500K, 4000K and 5000K. Reading Light available in 2700K, 3000K and 3500K. All functions available in both 80+ and 90+ CRI options. 3500K and 4000K with CRI>90 have a cyanosis observation index (COI) of 3.3 or less. 0-10V dimming driver standard. LED modules and drivers are replaceable from below. Color accuracy < 3 SDCM.

Construction

20 Ga. Steel housing. LEDs sealed and enclosed by detachable acrylic diffuser. End of lens sealed by silicone gasket. Side access plate for electrical connection. Positional clips standard. Fixture pair weight 42.0lbs

Optic

One piece 18 Ga. Aluminum reflector finished in matte white. Exam LEDs are asymmetrically angled to focus light on the center of the bed. An additional focusing optic is used on Exam LEDs for 11000L, 12000L, 13000L outputs. Reading lights are angled 15° for visual comfort.

Electrical

An optional Low Voltage Controller (LVC) allows control of the light sources from a pillow speaker, bed communication side rail device, or momentary dry contact switch. The LVC is configurable to operate with one to three switches, depending on the number of light sources in the fixture and the configuration of buttons on the pillow speaker. The controller also enables dimming of the light sources. It is FCC compliant and will not cause harmful interference. LVC leads are factory labeled.

Labels

UL and cUL listed. UL Certified IP65 per IEC 60529 ensures that the enclosure is dust-tight and protected against jet streams of water from any direction without any harmful effects.

Finish

Antimicrobial polyester powder coat applied over a multi-stage pre-treatment.

Lumen Maintenance

Ambient	Reported:	L70 > 61,000 hours L90 > 61,000 hours	Calculated:	L70 at 480,000 hours L90 at 128,000 hours
Reading Light	Reported:	L70 > 55,000 hours L90 > 55,000 hours	Calculated:	L70 at 422,000 hours L90 at 109,000 hours

Derived from EPA TM-21 calculator. Based on typical conditions, consult factory for additional data.

Reliability

At Focal Point, our products are designed to stand the test of time. Each luminaire is engineered using superior components, manufactured with the utmost care and rigorously tested. Contact us for reliability data.

Warranty

LED system rated for operation in ambient environments up to 25°C. 5-year limited warranty.

SEE PAGE 3 FOR PERFORMANCE CHART

ORDERING Luminaire Series		FMA8LR
(Always sold in pairs) Apollo 8 Ambient + Exam + Reading Light	FMA8LR	1111/10211
Nominal Size 8" x 4'	84	84
Shielding Radial Acrylic Lens	RA	RA
Pair Total - Lumen Output		
2800 Lumens Ambient, 10300 total with Exam	10300L	
4300 Lumens Ambient, 10400 total with Exam	10400L	
5700 Lumens Ambient, 10500 total with Exam	10500L	
2800 Lumens Ambient, 11000 total with Exam	11000L	
4300 Lumens Ambient, 12000 total with Exam	12000L	
5700 Lumens Ambient, 13000 total with Exam	13000L	
(Consult factory for custom lumen options) Ambient/Exam Color Temperature		
3000K, 80+ CRI or 90+ CRI 3500K, 80+ CRI or 90+ CRI	30K or 930K 35K or 935K	
4000K, 80+ CRI or 90+ CRI	40K or 940K	
5000K, 80+ CRI or 90+ CRI Pair Total - Reading Light Lumen Output	50K or 950K	
1700 Lumens 2100 Lumens	1700L 2100L	
2500 Lumens (80+ CRI only)	2500L	
Reading Light Color Temperature 2700K, 80+ CRI or 90+ CRI	27K or 927K	
3000K, 80+ CRI or 90+ CRI	30K or 930K	
3500K, 80+ CRI or 90+ CRI Circuit	35K or 935K	3C
Three Circuit Voltage	3C	
120 Volt 277 Volt	120V 277V	
347 Volt (L11 & all LVC options only.	347V	
Transformer required for all LVC options.) Control System & Dimming Level		
(3 drivers per fixture pair) 0-10V - 1% Dimming	L11	
0-10V - 10% Dimming Lutron Hi-Lume EcoSystem (LDE1) -	LD1	
1% Dimming DALI - 1% Dimming	LH1 D11	
Step Dimming (Ambient & Reading Light dimming, Exam on/off only.)	SD5	
Low Voltage Controller - On/Off (2-button pillow speaker - Ambient & Reading Light control)	LVCB	
Low Voltage Controller - 1% Dimming (2-button pillow speaker - Ambient & Reading Light control)	LVC1B	
Low Voltage Controller - Step Dimming (2-button pillow speaker - Ambient & Reading Light control)	LVCPB	
(Consult factory for alternate LVC wiring configurations or Acuity nLight & Wattstopper DLM options) Mounting		
Drywall Frame Kit	F	
Grid Slot Tee	G ST	
Factory Options Chicago Plenum	СР	
Chicago Plenum (Not available with Flex Whip. Consult factory for fixture spacing greater No. 18 No.	FC	
Emergency Circuit (Consult factory for LVC options.) Emergency Circuit with	EC	
Generator Transfer Device (120 & 277 Volt only. Not available with EC.Ambient only, consult factory for exam, reading or LVC options)	ECGT	
6' New York City Flex Whip 6' Flex Whip	FNY FW	
IP65 Rated (Not available with Flex Whip. Consult factory for fixture spacing greater than 4"-8")	IP65	
Finish Matte Satin White Antimicrobial	WHA	WHA

FIXTURE PAIR PERFORMANCE CHART (FMA8LR) - AMBIENT + EXAM FUNCTIONS

	Lumen	Function	Delivered Lumens	80+ CRI		90+ CRI	
	Output			Tested System Watts	LPW	Tested System Watts	LPW
	10300	Ambient Only	2800	22	130	25	112
		Ambient + Exam	10300	87	120	100	103
Ambient Only	10400	Ambient Only	4300	34	127	39	110
		Ambient + Exam	10400	85	122	99	105
Ambient + Exam 10500Lm example	10500	Ambient Only	5700	45	126	52	109
		Ambient + Exam	10500	84	124	98	107
	11000	Ambient Only	2800	22	130	25	112
		Ambient + Exam	11000	91	120	105	103
	12000	Ambient Only	4300	34	127	39	110
		Ambient + Exam	12000	103	120	118	104
	13000	Ambient Only	5700	45	126	52	109
		Ambient + Exam	13000	104	122	120	105
Ambient + Exam	Values are the total from :	a fixture pair, 3500k. Lumen output may va	any ± /= 5% Actual wattage may ya	rv ± /= 5% Photometric curves de	oniet a einala fivtur	70	

Values are the total from a fixture pair, 3500k. Lumen output may vary +/- 5%. Actual wattage may vary +/- 5%. Photometric curves depict a single fixture.

FIXTURE PAIR PERFORMANCE CHART - READING FUNCTION

13000Lm example



Values are the total from a fixture pair, 3500k. Lumen output may vary +/- 5%. Actual wattage may vary +/- 5%. Photometric curves depict a single fixture.

Visit focalpointlights.com for complete specification information.