
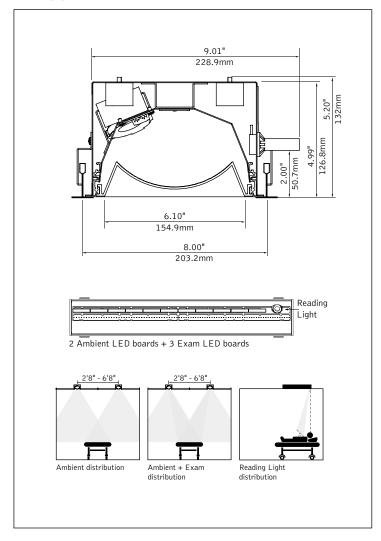
Apollo 8 LED Ambient + Exam + Reading Light





DIMENSIONAL DATA



FEATURES


8" wide ambient recessed patient bed light pair with exam and reading light functions.

Radial extruded acrylic diffuser with internal ribs provides brightness control, even illumination, and easy wipe down for cleaning.

Sold as tandem luminaires with master and satellite connected by a low voltage whip. Single power feed allows for easy maintenance.

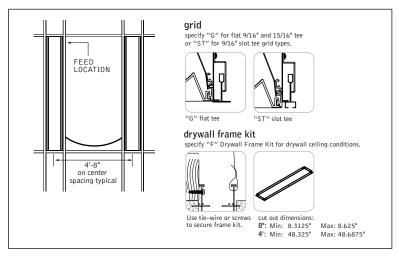
Custom Curbell dimmable low voltage controller option enables dimming capabilities from a bedside pillow speaker.

PERFORMANCE



ixture: projec

MOUNTING INFORMATION



SPECIFICATIONS

LED System

Proprietary linear LED module incorporates premium LEDs on a robust platform to achieve excellent thermal management. LEDs are placed to promote a uniform appearance. Ambient/Exam functions available in 3000K, 3500K, 4000K and 5000K. Reading Light available in 2700K, 3000K and 3500K. All functions available in both 80+ and 90+ CRI options. 3500K and 4000K with CRI>90 have a cyanosis observation index (COI) of 3.3 or less. 0-10V dimming driver standard. LED modules and drivers are replaceable from below. Color accuracy < 3 SDCM.

Construction

20 Ga. Steel housing. LEDs sealed and enclosed by detachable acrylic diffuser. End of lens sealed by silicone gasket. Side access plate for electrical connection. Positional clips standard. Fixture pair weight 42.0lbs

Optic

One piece 18 Ga. Aluminum reflector finished in matte white. Exam LEDs are asymmetrically angled to focus light on the center of the bed. An additional focusing optic is used on Exam LEDs for 11000L, 12000L, 13000L outputs. Reading lights are angled 15° for visual comfort.

Electrical

An optional Low Voltage Controller (LVC) allows control of the light sources from a pillow speaker, bed communication side rail device, or momentary dry contact switch. The LVC is configurable to operate with one to three switches, depending on the number of light sources in the fixture and the configuration of buttons on the pillow speaker. The controller also enables dimming of the light sources. It is FCC compliant and will not cause harmful interference. LVC leads are factory labeled.

Labels

UL and cUL listed.

Finish

Antimicrobial polyester powder coat applied over a multi-stage pre-treatment.

Lumen Maintenance

Derived from EPA TM-21 calculator. Based on typical conditions, consult factory for additional data.

Reliability

At Focal Point, our products are designed to stand the test of time. Each luminaire is engineered using superior components, manufactured with the utmost care and rigorously tested. Contact us for reliability data.

Warranty

LED system rated for operation in ambient environments up to 25°C. 5-year limited warranty.

SEE PAGE 3 FOR PERFORMANCE CHART

ORDERING		
Luminaire Series (Always sold in pairs)		FMA8LR
Apollo 8 Ambient + Exam + Reading Light Nominal Size	FMA8LR	84
8" x 4'	84	
Shielding	DA	RA
Radial Acrylic Lens Pair Total - Lumen Output	RA	
2800 Lumens Ambient, 10300 total with Exam	10300L	
4300 Lumens Ambient, 10400 total with Exam	10400L	
5700 Lumens Ambient, 10500 total with Exam	10500L	
2800 Lumens Ambient, 11000 total with Exam	11000L	
4300 Lumens Ambient, 12000 total with Exam 5700 Lumens Ambient.	12000L	
13000 total with Exam (Consult factory for custom lumen options)	13000L	
Ambient/Exam Color Temperature	30K or 930K	
3000K, 80+ CRI or 90+ CRI 3500K, 80+ CRI or 90+ CRI	35K or 935K	
4000K, 80+ CRI or 90+ CRI	40K or 940K	
5000K, 80+ CRI or 90+ CRI	50K or 950K	
Pair Total - Reading Light Lumen Output		
1700 Lumens 2100 Lumens	1700L 2100L	
2500 Lumens	2500L	
(80+ CRI only)	20002	
Reading Light Color Temperature		
2700K, 80+ CRI or 90+ CRI	27K or 927K	
3000K, 80+ CRI or 90+ CRI	30K or 930K	
3500K, 80+ CRI or 90+ CRI Circuit	35K or 935K	3C
Three Circuit	3C	
Voltage	00	
120 Volt	120V	
277 Volt	277V	
347 Volt (L11 & all LVC options only. Transformer required for all LVC options.)	347V	
Control System & Dimming Level		
(3 drivers per fixture pair) 0-10V - 1% Dimming	L11	
0-10V - 10% Dimming Lutron Hi-Lume EcoSystem (LDE1) -	LD1	
1% Dimming	LH1	
DALI - 1% Dimming	D11	
Step Dimming	SD5	
(Ambient & Reading Light dimming. Exam on/off only.) Low Voltage Controller - On/Off (2-button pillow speaker - Ambient & Reading Light control)	LVCB	
Low Voltage Controller - 1% Dimming (2-button pillow speaker - Ambient & Reading Light control)	LVC1B	
Low Voltage Controller - Step Dimming (2-button pillow speaker - Ambient & Reading Light control) (Consult factory for alternate LVC wiring configurations or Acuity	LVCPB	
nLight & Wattstopper DLM options) Mounting		
Drywall Frame Kit	F	
Grid	G	
Slot Tee	ST	
Factory Options Chicago Plenum	СР	
Chicago Plenum (Consult factory for fixture spacing greater than 4-8")		
(Consult factory for LVC options.) Emergency Circuit with	EC	
Generator Transfer Device (120 & 277 Volt only. Not available with EC.Ambient only, consult factory for exam, reading or LVC options)	ECGT	
6' New York City Flex Whip 6' Flex Whip	FNY FW	
6 Flex Writp Finish	. VV	WHA
Matte Satin White Antimicrobial	WHA	VVIIA

FIXTURE PAIR PERFORMANCE CHART (FMA8LR) - AMBIENT + EXAM FUNCTIONS

	Lumen	Function	Delivered Lumens	80+ CRI		90+ CRI	
	Output			Tested System Watts	LPW	Tested System Watts	LPW
	10300	Ambient Only	2800	22	130	25	112
		Ambient + Exam	10300	87	120	100	103
Ambient Only	10400	Ambient Only	4300	34	127	39	110
	10400	Ambient + Exam	10400	85	122	99	105
Ambient + Exam 10500Lm example	10500	Ambient Only	5700	45	126	52	109
	10500	Ambient + Exam	10500	84	124	98	107
		Ambient Only	2800	22	130	25	112
	11000	Ambient + Exam	11000	91	120	105	103
	12000	Ambient Only	4300	34	127	39	110
		Ambient + Exam	12000	103	120	118	104
	40000	Ambient Only	5700	45	126	52	109
	13000	Ambient + Exam	13000	104	122	120	105
Ambient + Exam	Values are the total from	a fixture pair, 3500k. Lumen output may va	un. + / 504 Actual wattaga may ya	rv I / 504 Photomotric curvos de	niat a single ficture		

Values are the total from a fixture pair, 3500k. Lumen output may vary +/- 5%. Actual wattage may vary +/- 5%. Photometric curves depict a single fixture.

FIXTURE PAIR PERFORMANCE CHART - READING FUNCTION

13000Lm example



Values are the total from a fixture pair, 3500k. Lumen output may vary +/- 5%. Actual wattage may vary +/- 5%. Photometric curves depict a single fixture.

Visit focalpointlights.com for complete specification information.