
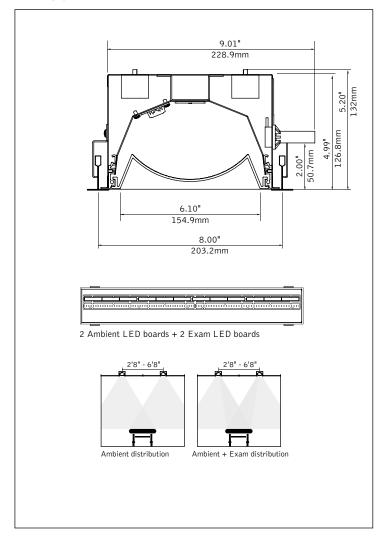
Apollo 8 LED Ambient + Exam





DIMENSIONAL DATA



FEATURES


8" wide ambient recessed patient bed light pair with exam function.

Radial extruded acrylic diffuser with internal ribs provides brightness control, even illumination, and easy wipe down for cleaning.

Sold as tandem luminaires with master and satellite connected by a low voltage whip. Single power feed allows for easy maintenance.

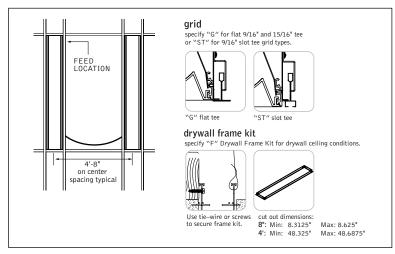
Custom Curbell dimmable low voltage controller option enables dimming capabilities from a bedside pillow speaker.

PERFORMANCE



fixture: projec

MOUNTING INFORMATION



SPECIFICATIONS

LED System

Proprietary linear LED module incorporates premium LEDs on a robust platform to achieve excellent thermal management. LEDs are placed to promote a uniform appearance. Available in 3000K, 3500K, 4000K and 5000K with both 80+ and 90+ CRI options. 3500K and 4000K with CRI>90 have a cyanosis observation index (COI) of 3.3 or less. 0-10V dimming driver standard. LED modules and drivers are replaceable from below. Color accuracy <3 SDCM.

Construction

20 Ga. Steel housing. LEDs sealed and enclosed by detachable acrylic diffuser. End of lens sealed by silicone gasket. Side access plate for electrical connection. Positional clips standard. Fixture pair weight 40.9lbs

Optic

One piece 18 Ga. Aluminum reflector finished in matte white. Exam LEDs are asymmetrically angled to focus light on the center of the bed. An additional focusing optic is used on Exam LEDs for 11000L, 12000L, 13000L outputs.

Flectrical

An optional Low Voltage Controller (LVC) allows control of the light sources from a pillow speaker, bed communication side rail device, or momentary dry contact switch. The LVC is configurable to operate with one to three switches, depending on the number of light sources in the fixture and the configuration of buttons on the pillow speaker. The controller also enables dimming of the light sources. It is FCC compliant and will not cause harmful interference. LVC leads are factory labeled.

Labels

UL and cUL listed.

Finish

Antimicrobial polyester powder coat applied over a multi-stage pre-treatment.

Lumen Maintenance

Derived from EPA TM-21 calculator. Based on typical conditions, consult factory for additional data.

Reliability

At Focal Point, our products are designed to stand the test of time. Each luminaire is engineered using superior components, manufactured with the utmost care and rigorously tested. Contact us for reliability data.

Warranty

LED system rated for operation in ambient environments up to 25°C. 5-year limited warranty.

SEE PAGE 3 FOR PERFORMANCE CHART

ORDERING Luminaire Series		FMA8LE
(Always sold in pairs) Apollo 8 Ambient + Exam	FMA8LE	
Nominal Size 8" x 4'	84	84
Shielding		RA
Radial Acrylic Lens	RA	
Pair Total - Lumen Output 2800 Lumens Ambient, 10300 total with Exam	10300L	
4300 Lumens Ambient, 10400 total with Exam	10400L	
5700 Lumens Ambient, 10500 total with Exam	10500L	
2800 Lumens Ambient, 11000 total with Exam 4300 Lumens Ambient,	11000L	
12000 total with Exam	12000L	
5700 Lumens Ambient, 13000 total with Exam (Consult factory for custom lumen options)	13000L	
Color Temperature		
3000K, 80+ CRI or 90+ CRI 3500K, 80+ CRI or 90+ CRI 4000K, 80+ CRI or 90+ CRI 5000K, 80+ CRI or 90+ CRI	30K or 930K 35K or 935K 40K or 940K 50K or 950K	
Circuit		2C
Two Circuit	2C	
Voltage 120 Volt	120V	
277 Volt	277V	
347 Volt (L11 & all LVC options only. Transformer required for all LVC options)	347V	
Control System & Dimming Level		
(2 drivers per fixture pair) 0-10V - 1% Dimming	L11	
0-10V - 10% Dimming	LD1	
Lutron Hi-Lume EcoSystem (LDE1) - 1% Dimming	LH1	
DALI - 1% Dimming	D11	
Step Dimming	SD5	
(Ambient dimming. Exam on/off only.)		
Low Voltage Controller - On/Off (1-button pillow speaker - Ambient control)	LVC	
Low Voltage Controller - 1% Dimming (1-button pillow speaker - Ambient control)	LVC1	
Low Voltage Controller - Step Dimming (1-button pillow speaker - Ambient control)	LVCP	
onsult factory for alternate LVC wiring configurations or Acuity nLight & Wattstopper DLM options)		
Mounting	_	
Drywall Frame Kit Grid	F G	
Slot Tee	ST	
Factory Options		
Chicago Plenum (Consult factory for fixture spacing greater than 4'-8")	СР	
Emergency Circuit (Consult factory for LVC options)	EC	
Emergency Circuit with Generator Transfer Device (120 & 277 Volt only. Not available with EC. Ambient only, consult factory for exam or LVC options)	ECGT	
6' New York City Flex Whip	FNY	
6' Flex Whip	FW	
Finish Matte Satin White Antimicrobial	WHA	WHA

(Co

FIXTURE PAIR PERFORMANCE CHART (FMA8LE) - AMBIENT + EXAM FUNCTIONS

Ambient Only	Lumen Output	Function	Delivered Lumens	80+ CRI		90+ CRI	
				Tested System Watts	LPW	Tested System Watts	LPW
	10300	Ambient Only	2800	22	130	25	112
		Ambient + Exam	10300	85	122	98	106
	10400	Ambient Only	4300	34	127	39	110
		Ambient + Exam	10400	84	123	98	107
Ambient + Exam 10500Lm example	10500	Ambient Only	5700	45	126	52	109
	10500	Ambient + Exam	10500	84	125	97	108
	11000	Ambient Only	2800	22	130	25	112
		Ambient + Exam	11000	90	121	104	104
	12000	Ambient Only	4300	34	127	39	110
		Ambient + Exam	12000	103	121	117	105
	13000	Ambient Only	5700	45	126	52	109
		Ambient + Exam	13000	104	122	121	105
Ambient + Exam 13000Lm example	Values are the total from	a fixture pair, 3500k. Lumen output may va	ary +/- 5%. Actual wattage may va	ry +/- 5%. Photometric curves de	epict a single fixtur	re.	

Visit focalpointlights.com for complete specification information.