





FOCAL POINT



BEFORE YOU BEGIN

- Luminaires must be installed by a qualified electrician (check with local and national codes for proper installation).
- To prevent electrical shock, disconnect electrical supply before installation or servicing.
- Contractor is responsible for adequately reinforcing walls and/or ceilings to support fixture weight.
- Focal Point, LLC accepts no responsibility for inadequately reinforced walls and/or ceilings.
- The information contained in this drawing is the sole property of Focal Point, LLC. Any reproduction in part or whole without the written permission of Focal Point, LLC is prohibited.

COMPONENT KEY

FOCAL POINT



INSTRUCTION KEY



ATTENTION



SEE ADDITIONAL INSTRUCTIONS

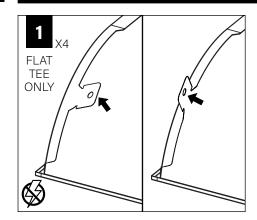


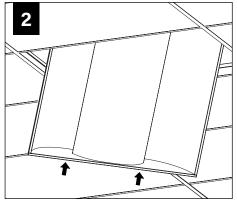
POWER OFF

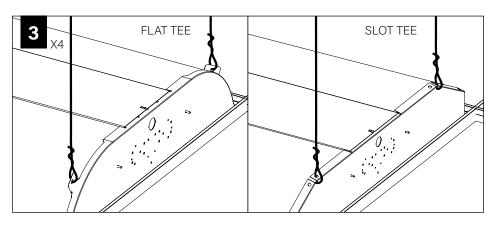


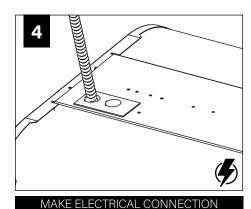
POWER ON

GRID INSTALLATION

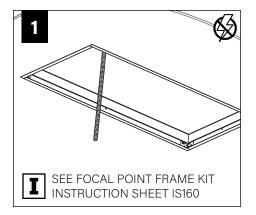


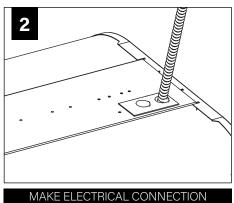


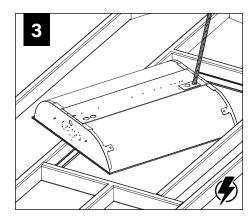




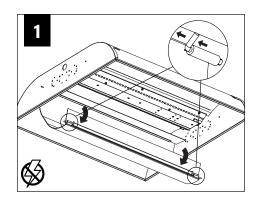
DRYWALL INSTALLATION

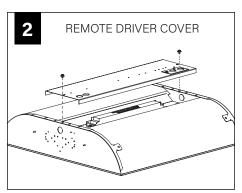






SERVICE

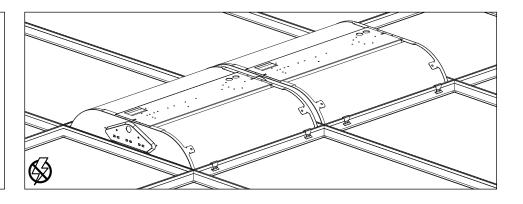




POSITIONAL CLIPS (OPTIONAL)



FOLLOW FOCAL POINT INSTRUCTIONS FOR POSITIONAL CLIP INSTALLATION. SEE IS138



EMERGENCY

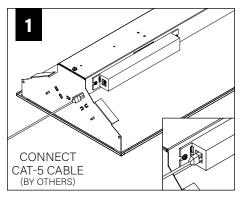


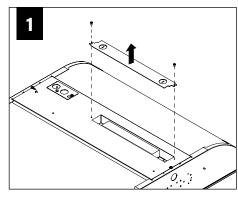
SEE BATTERY MANUFACTURER INSTRUCTIONS

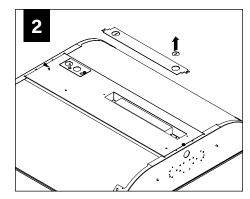
EMERGENCY MAXIMUM MOUNTING HEIGHT: 24'

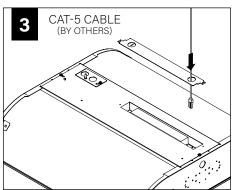


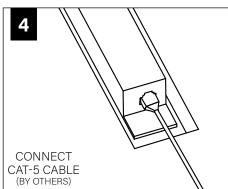
ACUITY nLIGHT

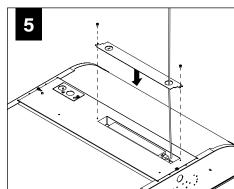




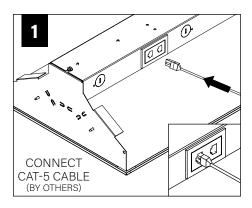


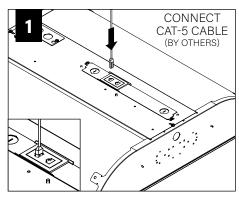






WATTSTOPPER





HUBBELL NX

