ID+ Cylinder - Cord Suspension

FLCY2 | FLCY3 | FLCY4 - Shallow Canopy



FOCAL POINT®



BEFORE YOU BEGIN

- Luminaires must be installed by a qualified electrician (check with local and national codes for proper installation).
- To prevent electrical shock, disconnect electrical supply before installation or servicing.
- Contractor is responsible for adequately reinforcing walls and/or ceilings to support fixture weight.
- Focal Point, LLC accepts no responsibility for inadequately reinforced walls and/or ceilings.
- The information contained in this drawing is the sole property of Focal Point, LLC. Any reproduction in part or whole without the written permission of Focal Point, LLC is prohibited.

INSTRUCTION KEY



ATTENTION



SEE ADDITIONAL INSTRUCTIONS



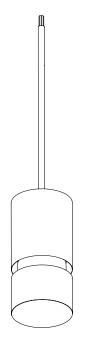
POWER OFF



POWER ON

COMPONENT KEY

ID+ CYLINDER



SHALLOW CANOPY



J-BOX MOUNTING BRACKET



SHALLOW CANOPY

DECORATIVE SHALLOW CANOPY



DECORATIVE J-BOX COVER



J-BOX MOUNTING BRACKET



MOUNTING SCREWS #72023



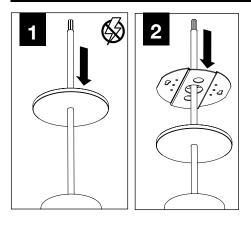
SHALLOW CANOPY

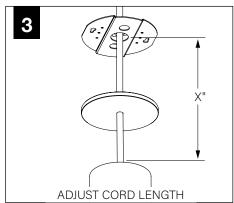
EMERGENCY

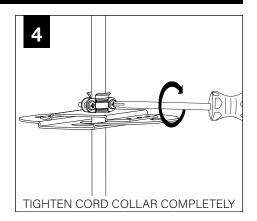


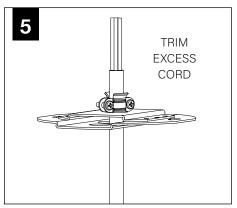
PRIOR TO LUMINAIRE INSTALLATION, SEE **PAGE 6** FOR EMERGENCY INSTALLATION INSTRUCTIONS.

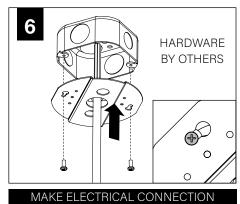
SHALLOW CANOPY

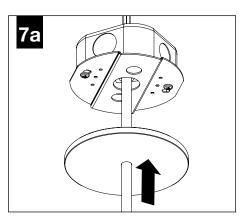


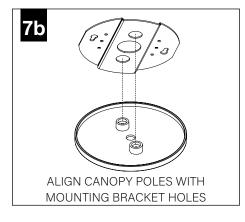


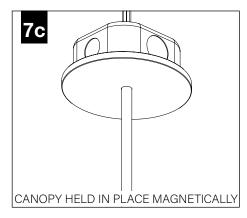


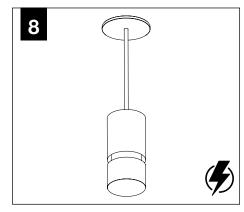




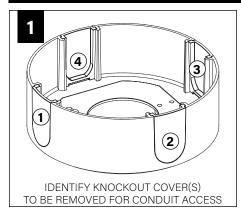


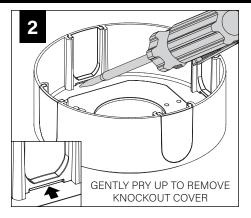


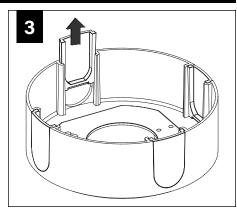


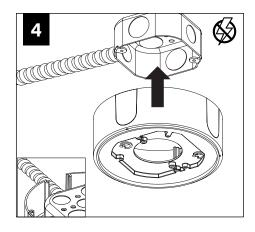


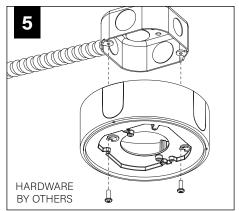
DECORATIVE SHALLOW CANOPY

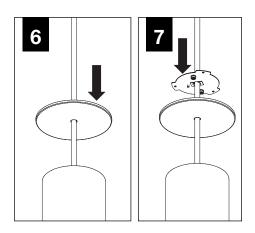


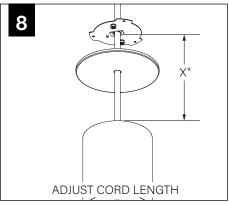


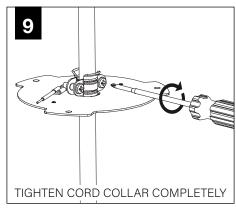


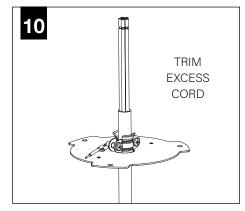


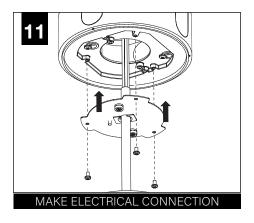


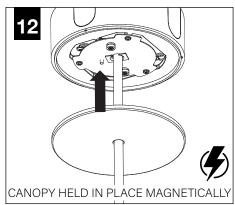










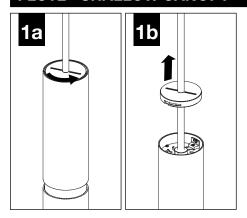


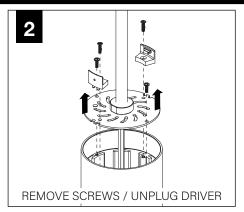
DRIVER SERVICE - ALL

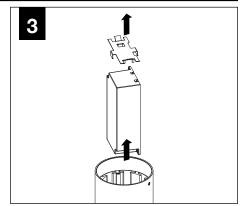


TURN OFF POWER SOURCE PRIOR TO DRIVER SERVICE

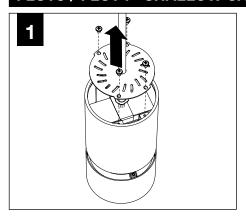
FLCY2 - SHALLOW CANOPY

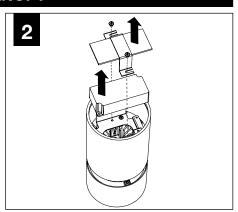






FLCY3 / FLCY4 - SHALLOW CANOPY





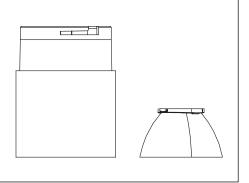
FLCY2 - OPTIC SERVICE

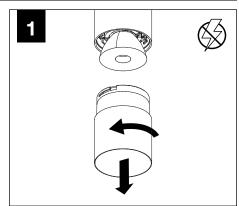


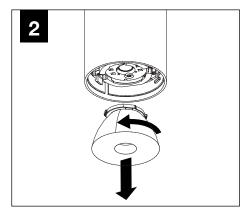
DISTRIBUTION KITS INCLUDE AN OPTIC AND REFLECTOR ASSEMBLY.

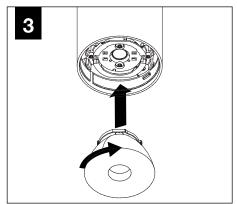
BOTH ITEMS MUST BE REPLACED

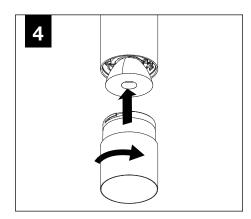
TO ACHIEVE SPECIFIED DISTRIBUTION.



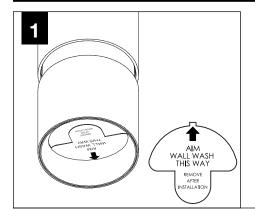


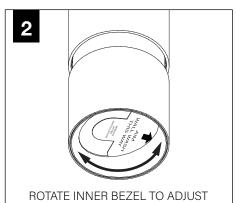


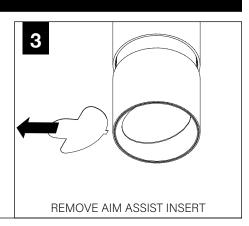




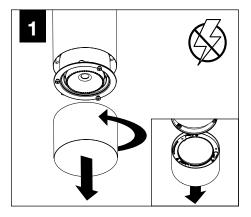
FLCY2 - WALL WASH AIMING

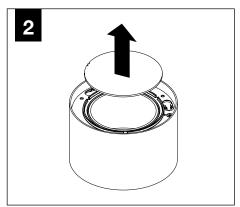


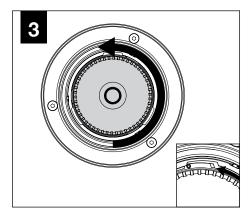


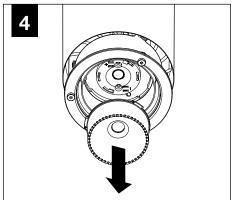


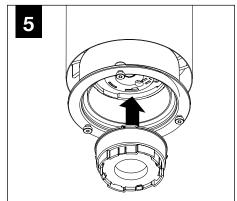
FLCY3 / FLCY4 - OPTIC SERVICE

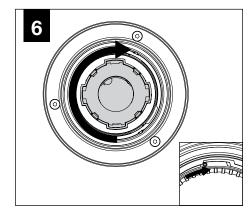


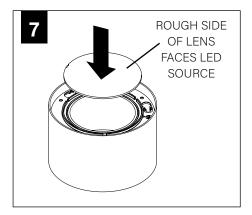


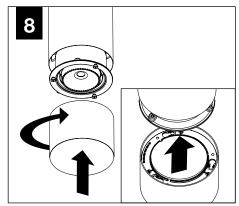












EMERGENCY



SEE BATTERY MANUFACTURER
INSTRUCTIONS

EMERGENCY MAXIMUM MOUNTING HEIGHT:

2" CYLINDERS - 14.5' 3.5" CYLINDERS - 16.98' 4.5" CYLINDERS - 16'

