ID+ Cylinder - Cord Suspension

FLCY2 | FLCY3 | FLCY4 - Power Canopy



FOCAL POINT



BEFORE YOU BEGIN

- Luminaires must be installed by a qualified electrician (check with local and national codes for proper installation).
- To prevent electrical shock, disconnect electrical supply before installation or servicing.
- Contractor is responsible for adequately reinforcing walls and/or ceilings to support fixture weight.
- Focal Point, LLC accepts no responsibility for inadequately reinforced walls and/or ceilings.
- The information contained in this drawing is the sole property of Focal Point, LLC. Any reproduction in part or whole without the written permission of Focal Point, LLC is prohibited.

INSTRUCTION KEY



ATTENTION



SEE ADDITIONAL INSTRUCTIONS



POWER OFF



POWER ON

COMPONENT KEY

ID+ CYLINDER

POWER CANOPY



J-BOX MOUNTING BRACKET



DRIVER CARRIAGE



POWER CORD MOUNTING BRACKET



POWER CANOPY

DECORATIVE POWER CANOPY



DECORATIVE J-BOX COVER



MOUNTING SCREWS #72029



J-BOX MOUNTING BRACKET



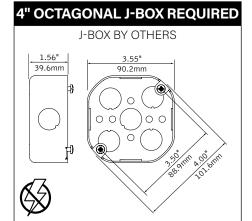
POWER CORD MOUNTING BRACKET



DRIVER CARRIAGE



POWER CANOPY

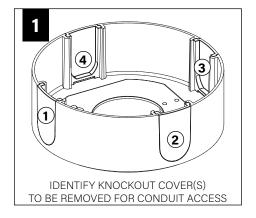


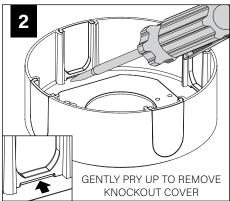
EMERGENCY

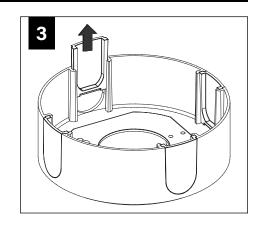


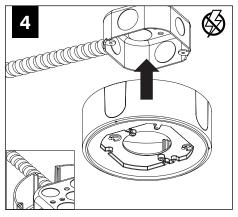
PRIOR TO LUMINAIRE INSTALLATION, SEE **PAGE 5** FOR EMERGENCY INSTALLATION INSTRUCTIONS.

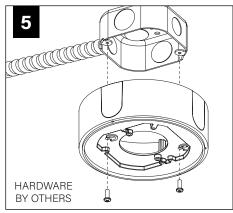
DECORATIVE POWER CANOPY

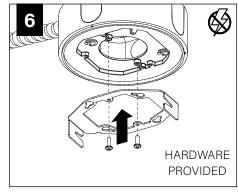






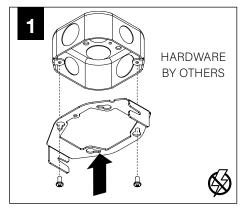


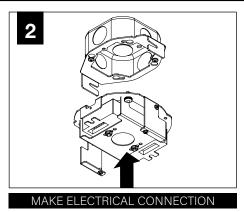


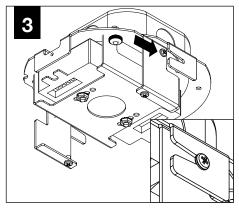


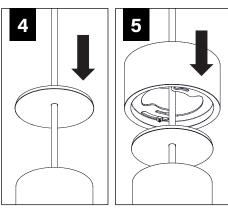
CONTINUE: **POWER CANOPY STEP 2**

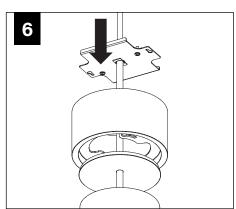
POWER CANOPY

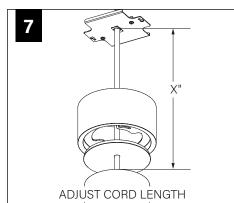


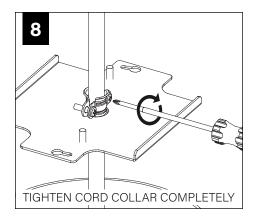


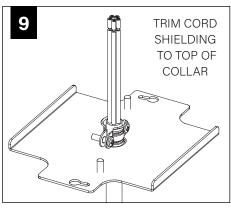


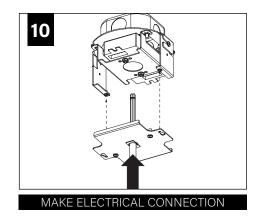


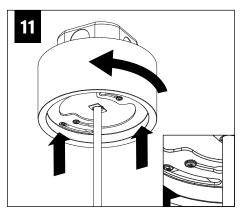


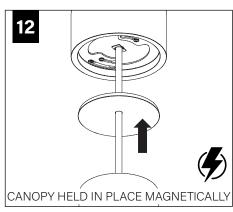




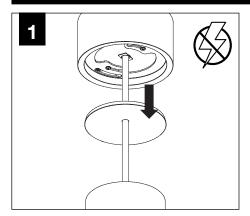


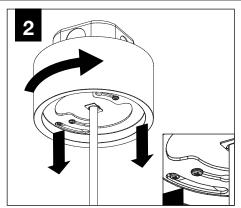


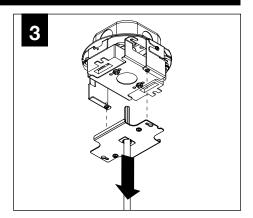




FLCY2 / FLCY3 / FLCY4 - POWER CANOPY DRIVER SERVICE







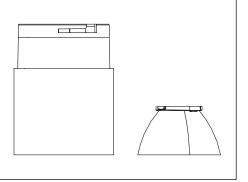
FLCY2 - OPTIC SERVICE

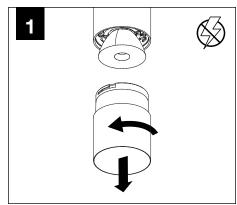


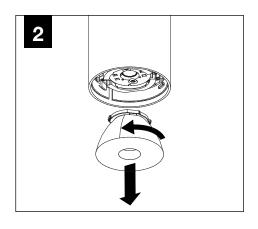
DISTRIBUTION KITS INCLUDE AN OPTIC AND REFLECTOR ASSEMBLY.

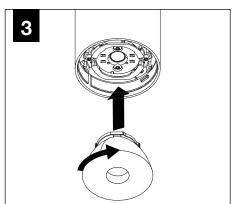
BOTH ITEMS MUST BE USED

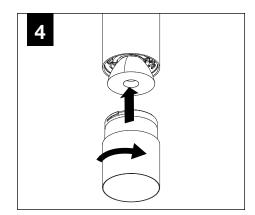
TO ACHIEVE SPECIFIED DISTRIBUTION.



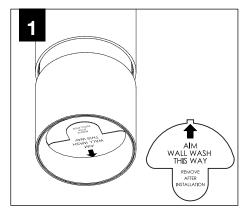




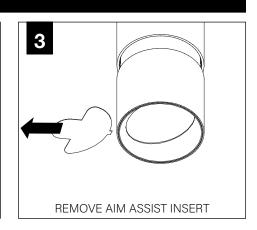




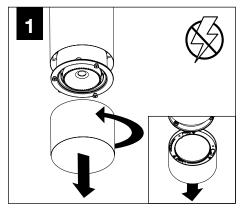
FLCY2 - WALL WASH AIMING

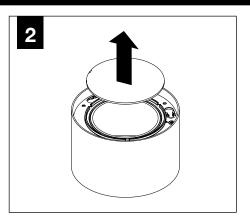


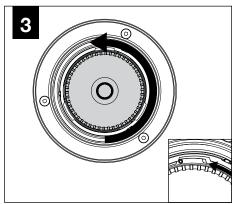


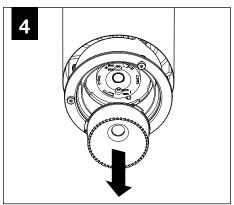


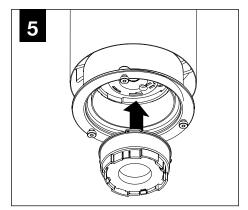
FLCY3 / FLCY4 - OPTIC SERVICE

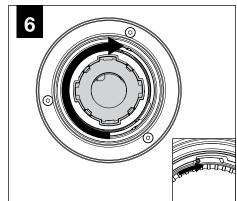


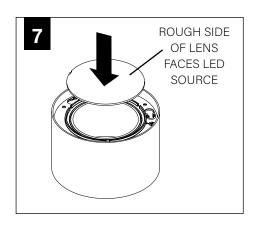


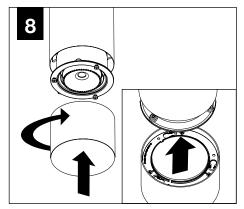












EMERGENCY



SEE BATTERY MANUFACTURER INSTRUCTIONS

EMERGENCY MAXIMUM MOUNTING HEIGHT:

2" CYLINDERS - 14.5'

3.5" CYLINDERS - 16.98'

4.5" CYLINDERS - 16'

