# **ID+** Cylinder Surface Mount

FLCY3 | FLCY4 - Shallow Canopy



## **BEFORE YOU BEGIN**

- · Luminaires must be installed by a qualified electrician (check with local and national codes for proper installation).
- To prevent electrical shock, disconnect electrical supply before installation or servicing.
- Contractor is responsible for adequately reinforcing walls and/or ceilings to support fixture weight.
- Focal Point, LLC accepts no responsibility for inadequately reinforced walls and/or ceilings.
- The information contained in this drawing is the sole property of Focal Point, LLC. Any reproduction in part or whole without the written permission of Focal Point, LLC is prohibited.

#### **INSTRUCTION KEY**



ATTENTION



**SEE ADDITIONAL** INSTRUCTIONS

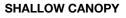


**POWER OFF** 



POWER ON







J-BOX MOUNTING BRACKET





CANOPY

**DECORATIVE SHALLOW** 

DECORATIVE J-BOX COVER



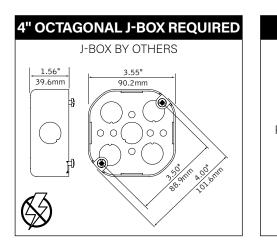
SHALLOW CANOPY

ļД

MOUNTING **SCREWS** #72009



LUMINAIRE MUST BE INSTALLED PRIOR TO DRYWALL CEILING. ALL GRID LUMINAIRES MUST BE SECURED TO STRUCTURE ABOVE.

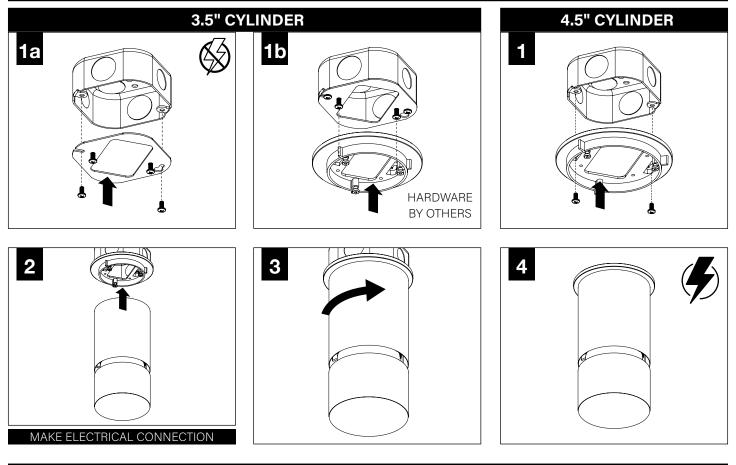




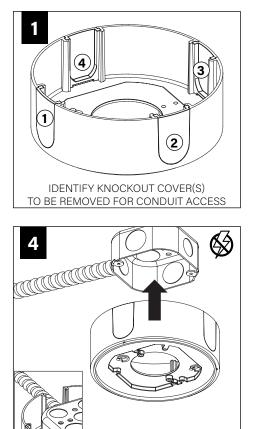


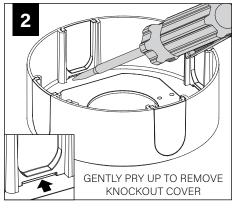
PRIOR TO LUMINAIRE INSTALLATION, SEE PAGE 4 FOR EMERGENCY INSTALLATION INSTRUCTIONS.

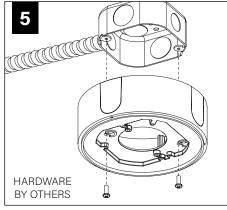
#### SHALLOW CANOPY

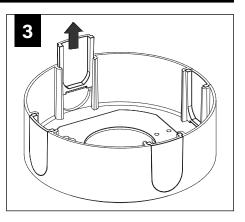


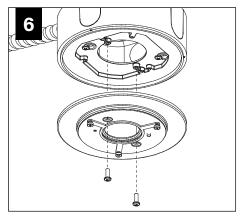
#### **DECORATIVE SHALLOW CANOPY**

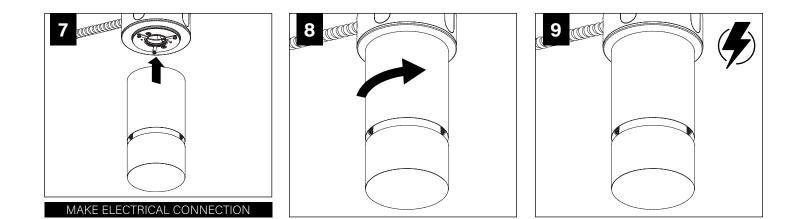




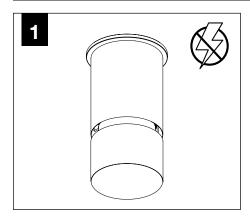


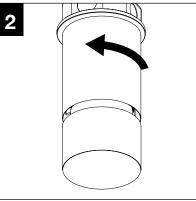


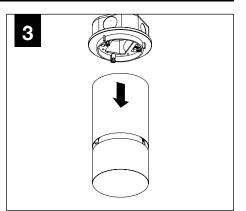


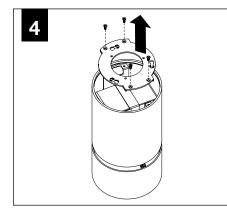


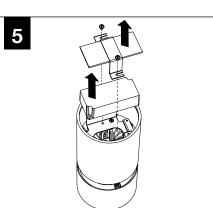
#### **DRIVER SERVICE**



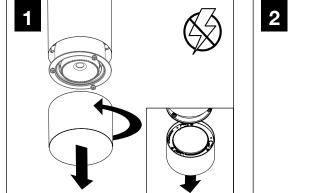


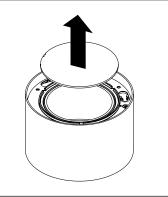


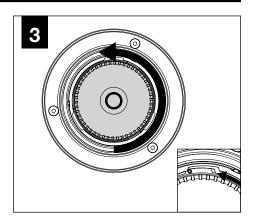


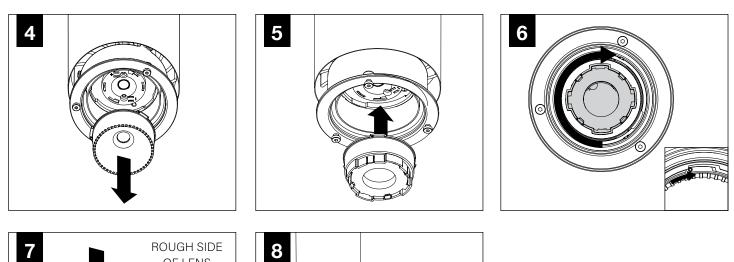


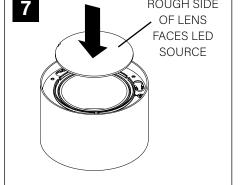
### **OPTIC SERVICE**

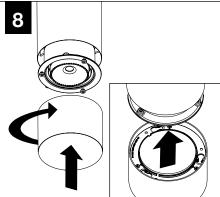












#### EMERGENCY

