# **ID+ Cylinder Surface Mount**

FLCY3 | FLCY4 - Power Canopy



FOCAL POINT



### **BEFORE YOU BEGIN**

- Luminaires must be installed by a qualified electrician (check with local and national codes for proper installation).
- To prevent electrical shock, disconnect electrical supply before installation or servicing.
- Contractor is responsible for adequately reinforcing walls and/or ceilings to support fixture weight.
- Focal Point, LLC accepts no responsibility for inadequately reinforced walls and/or ceilings.
- The information contained in this drawing is the sole property of Focal Point, LLC. Any reproduction in part or whole without the written permission of Focal Point, LLC is prohibited.

#### **INSTRUCTION KEY**



**ATTENTION** 



SEE ADDITIONAL INSTRUCTIONS

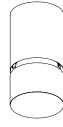


**POWER OFF** 



**POWER ON** 

#### **COMPONENT KEY**



#### **POWER CANOPY**



J-BOX MOUNTING BRACKET



DRIVER CARRIAGE



CANOPY MOUNTING BRACKET



POWER CANOPY



MOUNTING BRACKET

## DECORATIVE POWER CANOPY



DECORATIVE J-BOX COVER



J-BOX MOUNTING BRACKET



DRIVER CARRIAGE



CANOPY MOUNTING BRACKET



POWER CANOPY



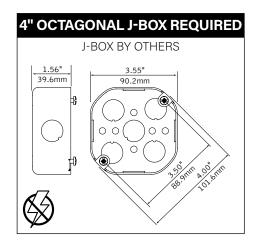
MOUNTING BRACKET

ΙI

MOUNTING SCREWS #72029



LUMINAIRE MUST BE INSTALLED PRIOR TO DRYWALL CEILING.
ALL GRID LUMINAIRES MUST BE SECURED TO STRUCTURE ABOVE.

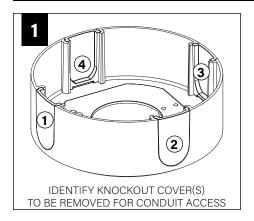


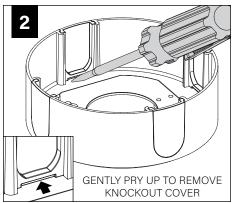
#### **EMERGENCY**

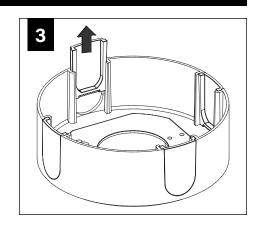


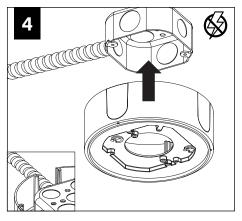
PRIOR TO LUMINAIRE INSTALLATION, SEE **PAGE 5** FOR EMERGENCY INSTALLATION INSTRUCTIONS.

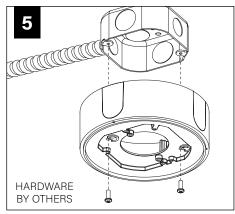
## **DECORATIVE POWER CANOPY**

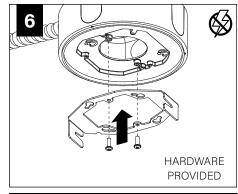






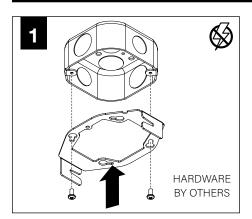


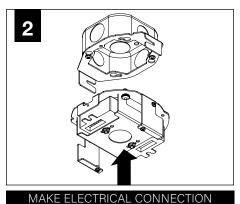


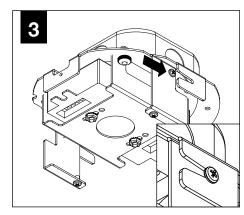


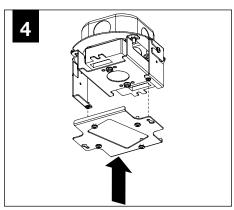
CONTINUE: **POWER CANOPY STEP 2** 

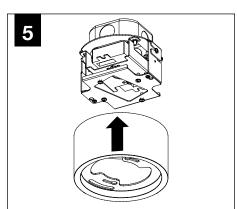
## **POWER CANOPY**

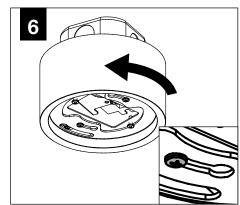


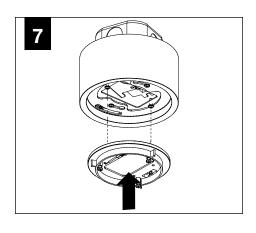


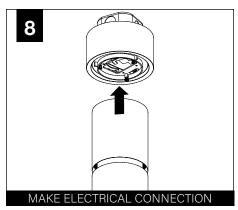


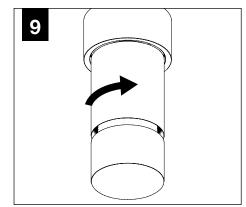


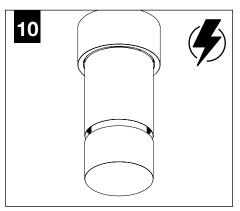




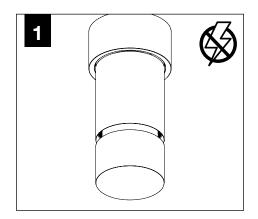


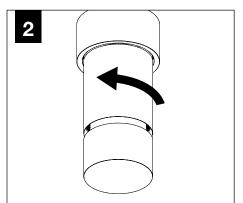


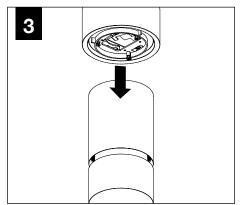


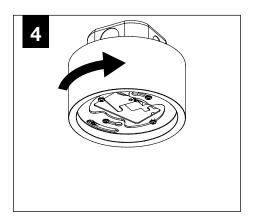


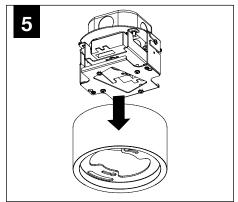
## **DRIVER SERVICE**

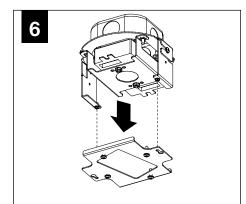




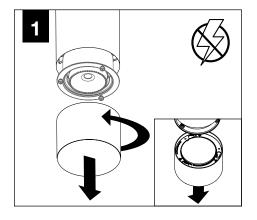


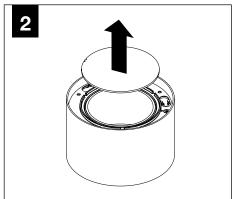


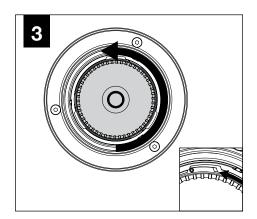


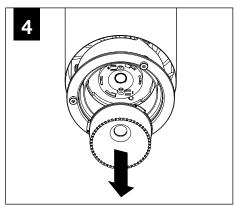


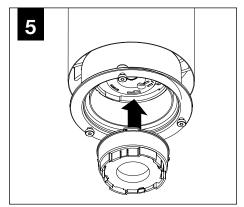
## **OPTIC SERVICE**

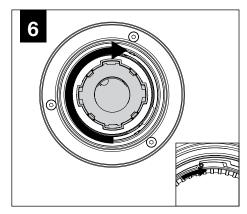


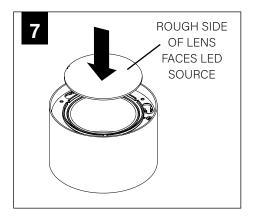


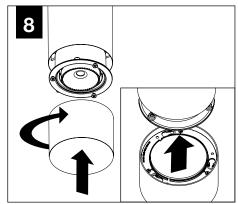












## **EMERGENCY**



SEE BATTERY MANUFACTURER INSTRUCTIONS

EMERGENCY MAXIMUM MOUNTING HEIGHT: 3.5" CYLINDERS - 16.98' 4.5" CYLINDERS - 16'

