# ID<sup>+</sup> 3.5<sup>"</sup> Pure Cylinder - Surface Mount

FLCY3N-RD-4H | FLCY3N-RD-7H - Power Canopy



### **BEFORE YOU BEGIN**

- Luminaires must be installed by a qualified electrician (check with local and national codes for proper installation).
- To prevent electrical shock, disconnect electrical supply before installation or servicing.
- Contractor is responsible for adequately reinforcing walls and/or ceilings to support fixture weight.
- Focal Point, LLC accepts no responsibility for inadequately reinforced walls and/or ceilings.
- The information contained in this drawing is the sole property of Focal Point, LLC. Any reproduction in part or whole without the written permission of Focal Point, LLC is prohibited.

# ATTENTION



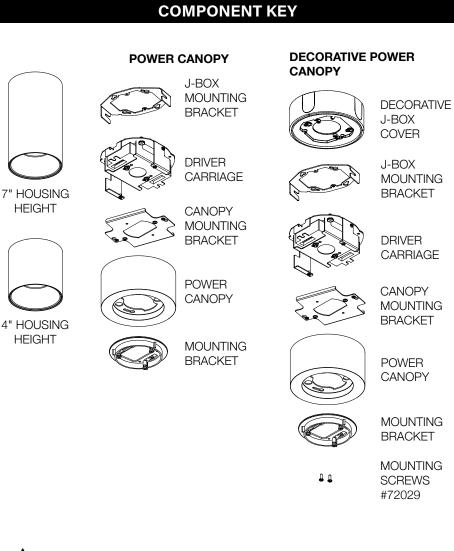
INSTRUCTIONS



POWER OFF



POWER ON

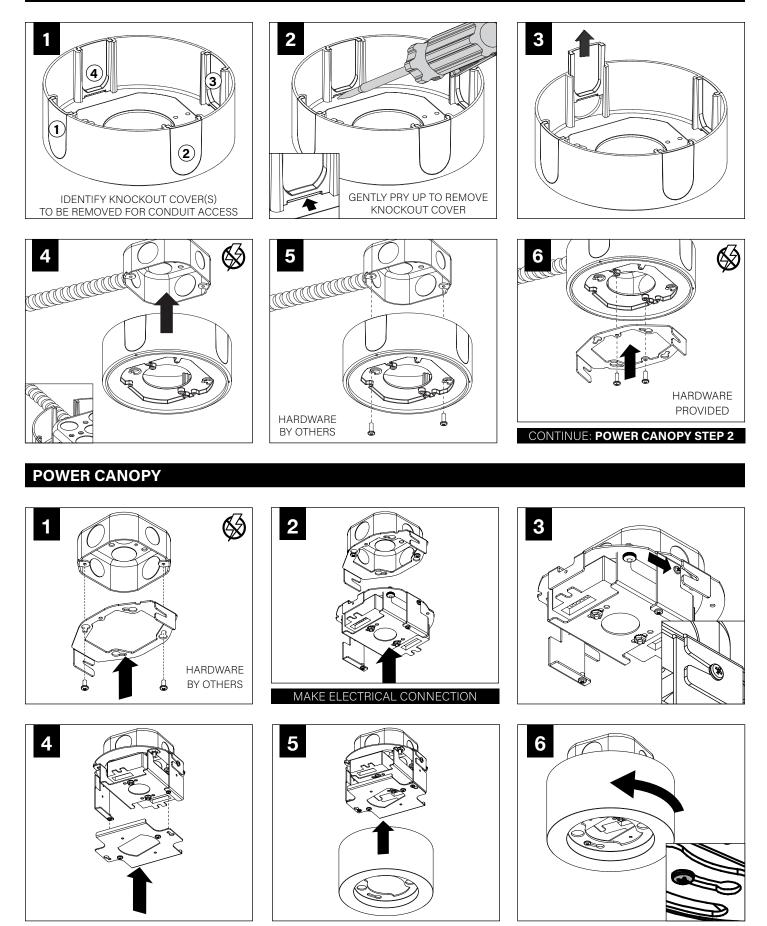


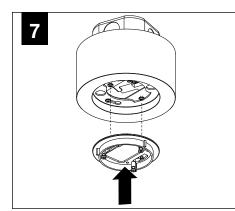
 $\underline{\mathbb{N}}$ 

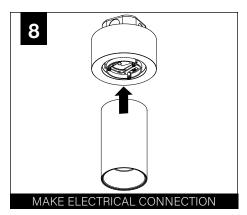
LUMINAIRE MUST BE INSTALLED PRIOR TO DRYWALL CEILING. ALL GRID LUMINAIRES MUST BE SECURED TO STRUCTURE ABOVE.

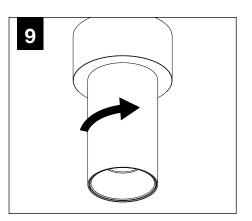
4" OCTAGONAL J-BOX REQUIRED	EMERGENCY
J-BOX BY OTHERS	PRIOR TO LUMINAIRE INSTALLATION, SEE <b>PAGE 5</b> FOR EMERGENCY INSTALLATION INSTRUCTIONS.

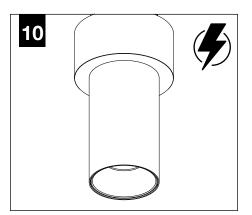
#### **DECORATIVE POWER CANOPY**



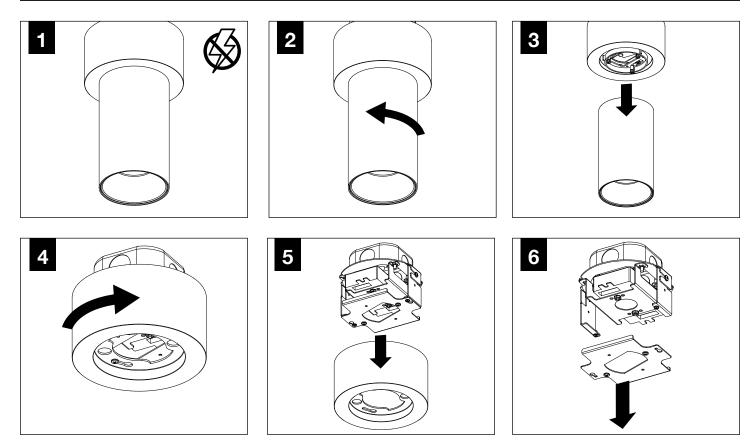




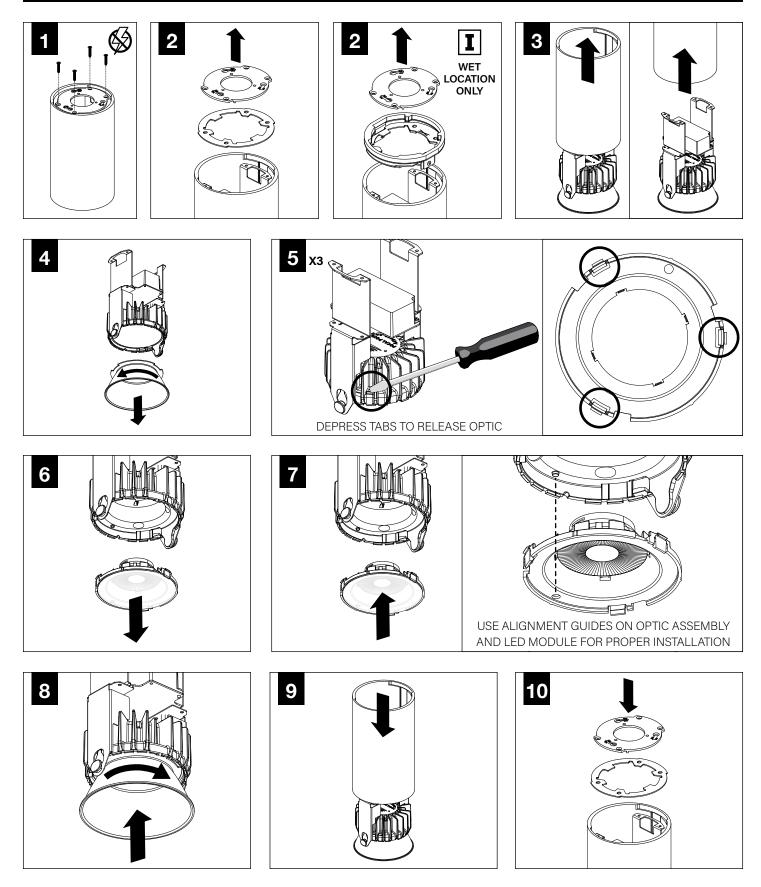


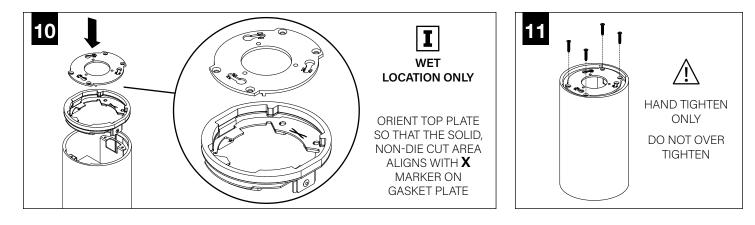


## DRIVER SERVICE



#### **OPTIC SERVICE**





#### EMERGENCY

