ID⁺ 3.5" Pure Cylinder - Cord Suspension

FLCY3N-RD-4H | FLCY3N-RD-7H- Mini Power Canopy



FOCAL POINTS

ŢŢ.

BEFORE YOU BEGIN

- Luminaires must be installed by a qualified electrician (check with local and national codes for proper installation).
- To prevent electrical shock, disconnect electrical supply before installation or servicing.
- Contractor is responsible for adequately reinforcing walls and/or ceilings to support fixture weight.
- Focal Point, LLC accepts no responsibility for inadequately reinforced walls and/or ceilings.
- The information contained in this drawing is the sole property of Focal Point, LLC. Any reproduction in part or whole without the written permission of Focal Point, LLC is prohibited.

INSTRUCTION KEY



ATTENTION



SEE ADDITIONAL INSTRUCTIONS



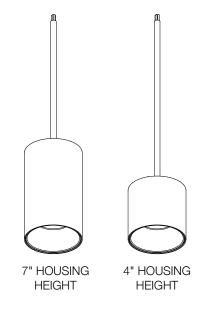
POWER OFF



POWER ON

COMPONENT KEY

ID+ CYLINDER



MINI POWER CANOPY



J-BOX MOUNTING BRACKET / DRIVER CARRIAGE



POWER CORD MOUNTING BRACKET



FINISHING RING



MINI POWER CANOPY



FACE PLATE



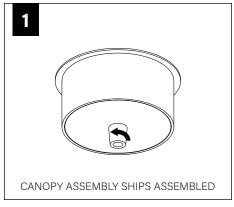
STRAIN RELIEF

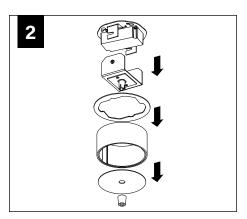
J-BOX BY OTHERS 3.55" 90.2mm 90.2mm

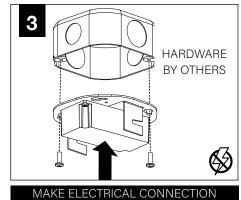
EMERGENCY




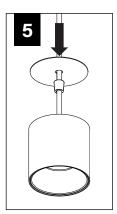
PRIOR TO LUMINAIRE INSTALLATION, SEE **PAGE 4** FOR EMERGENCY INSTALLATION INSTRUCTIONS.

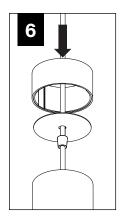


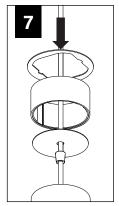


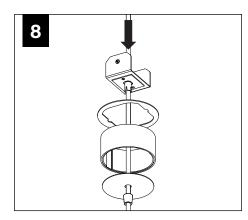


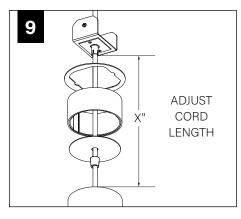


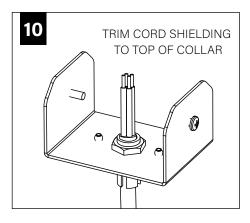


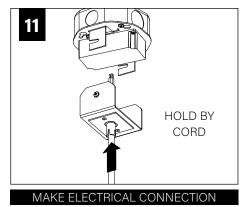


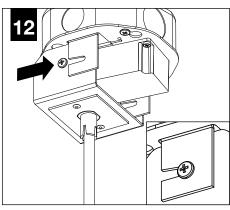


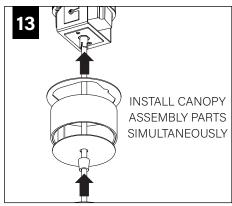


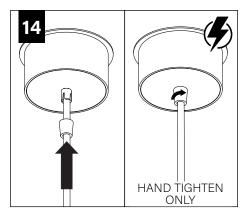








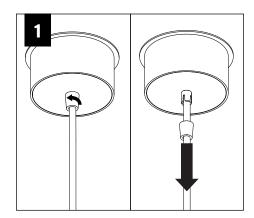


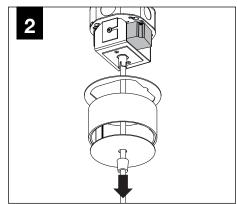


DRIVER SERVICE

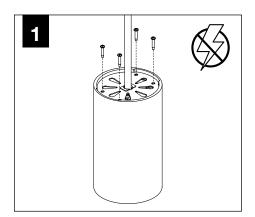


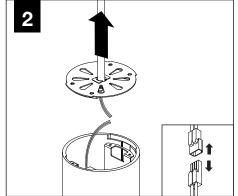
TURN OFF POWER SOURCE PRIOR TO DRIVER SERVICE

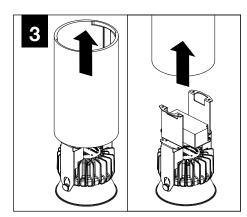


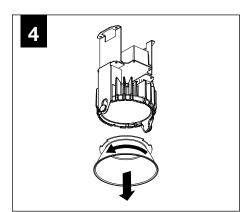


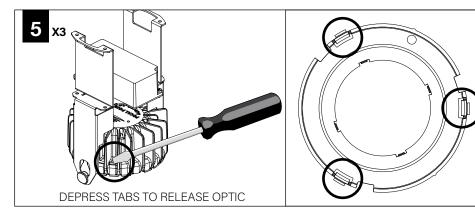
OPTIC SERVICE

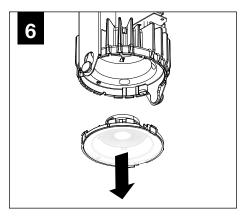


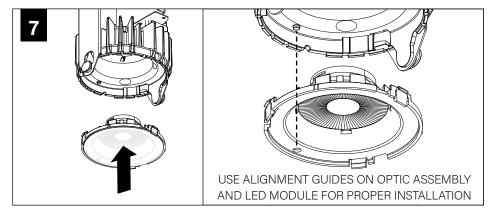


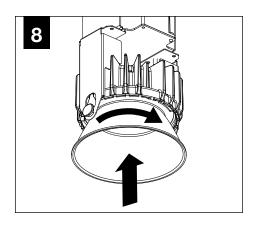


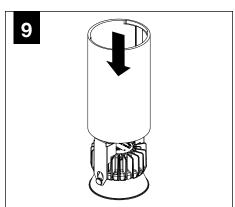


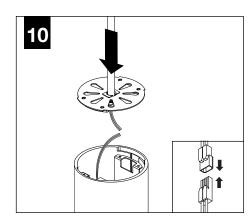


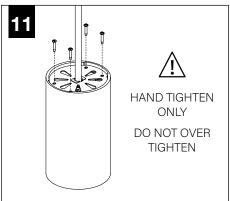












EMERGENCY



SEE BATTERY MANUFACTURER INSTRUCTIONS

EMERGENCY MAXIMUM MOUNTING HEIGHT:

CD & WH REFLECTORS - 17.1'

WD & BK REFLECTORS - 15.1'

