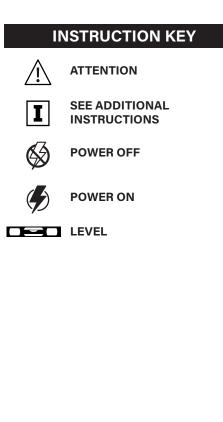
ID+ 4.5" Adjustable

Round Trimless - FLCS4 | LCS4

FOGAL POINT

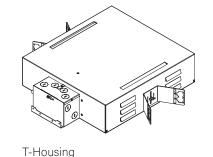
BEFORE YOU BEGIN

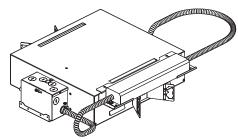
- Luminaires must be installed by a qualified electrician (check with local and national codes for proper installation).
- To prevent electrical shock, disconnect electrical supply before installation or servicing.
- Contractor is responsible for adequately reinforcing walls and/or ceilings to support fixture weight.
- Focal Point, LLC accepts no responsibility for inadequately reinforced walls and/or ceilings.
- The information contained in this drawing is the sole property of Focal Point, LLC. Any reproduction in part or whole without the written permission of Focal Point, LLC is prohibited.



COMPONENT KEY

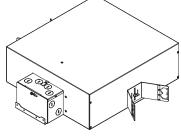
FOCAL POINT

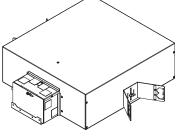




Emergency - Remote Test Switch







IC Rated Housing

Chicago Plenum Housing

TRIM



Beamspread optic, shipped installed (replacement kits availalbe)



Spot Optic, no lens 0°-15° tilt



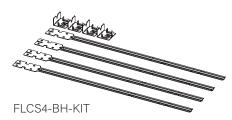
Spot Optic, no lens 15°-30° tilt

0°-15° tilt

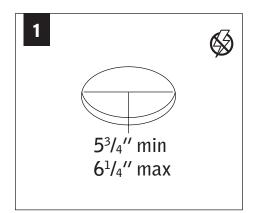


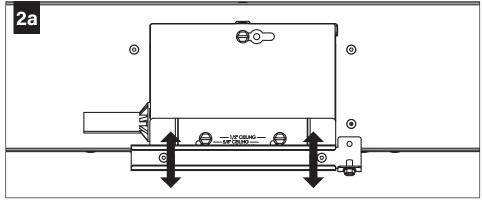
Spot Optic, no lens 25°-40° tilt

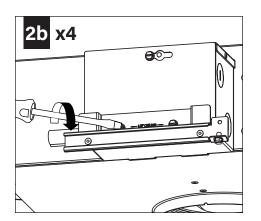
OPTIONAL BAR HANGERS - SOLD SEPARATELY

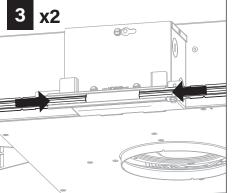


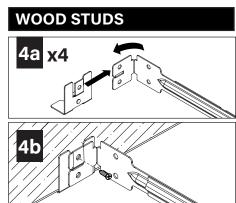




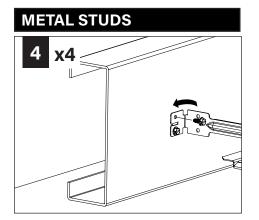


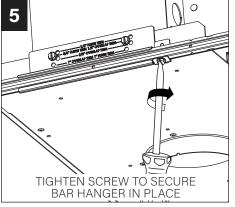


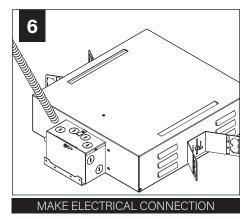


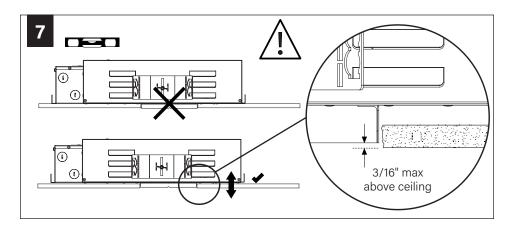


Ņ

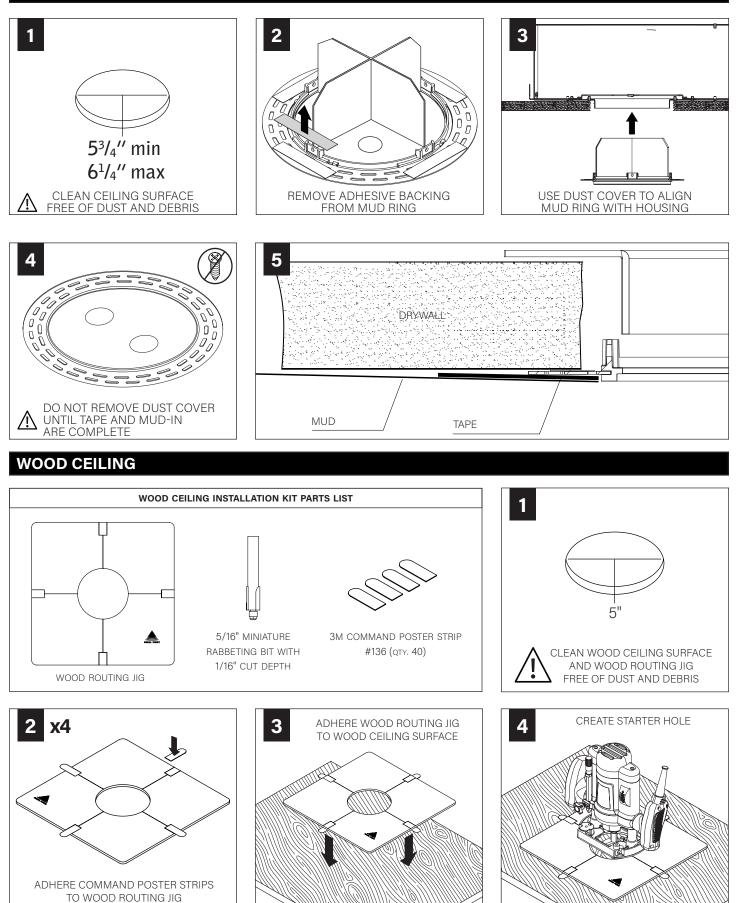




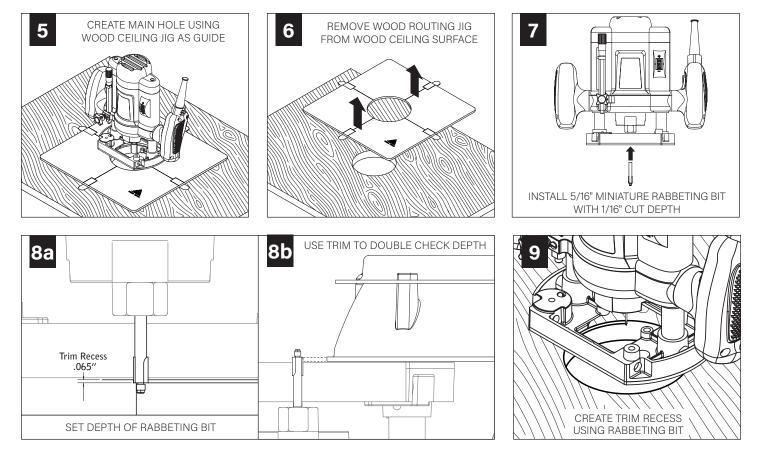




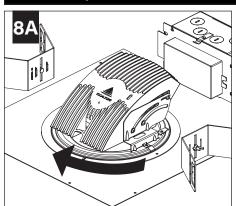
MUD-IN

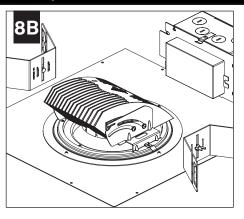


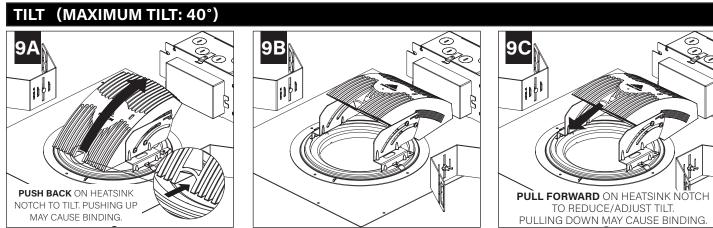
IS0782 REV. A



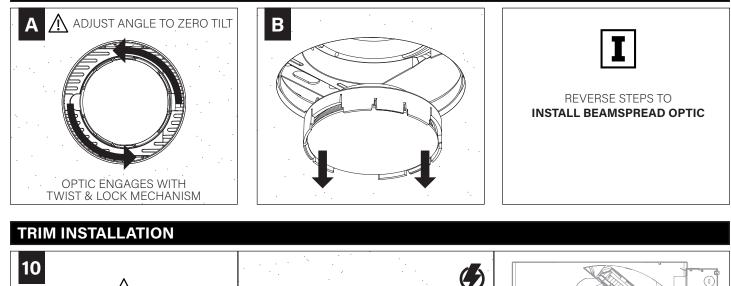
ROTATE (MAXIMUM ROTATION: 364°)



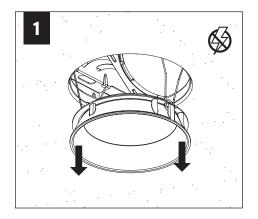




OPTIC SERVICE



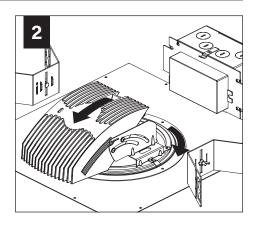
DRIVER SERVICE



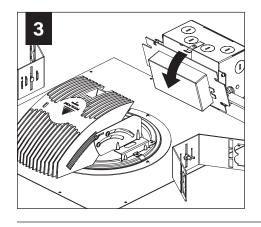
ENSURE LED MODULE & TRIM **DO NOT** INTERFERE BEFORE INSTALLING



TILT & ROTATE LED MODULE AWAY FROM DRIVER. SEE INSTALLATION STEPS 8 & 9 FOR INSTRUCTIONS.



SP30 & SP40: TRIM IS DIRECTIONAL, ENSURE PROPER ORIENTATION



SPOT OPTIC TILT KIT (SOLD SEPARATELY)



SP30 & SP40 SHIP WITH SHROUDS INSTALLED.

SPOT OPTICS KITS ARE AVAILABLE AS REPLACEMENTS OR IF TILT ANGLE CHANGES FROM WHAT WAS SPECIFIED.

Distribtuion: Spot (SP)		
Optic	Description	Tilt Range
SL*	Solite Lens	0°-40°
SP00*	Spot Optic, No Lens	0°- 15°
SP30	Spot Optic, No Lens	15°- 30°
SP40	Spot Optic, No Lens	25°-40°
*Shroud not required		

