id+3.5" round adjustable

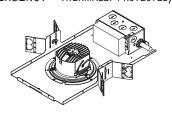


FLCS3

LUMINAIRE MUST BE INSTALLED PRIOR TO DRYWALL CEILING. ALL GRID LUMINAIRES MUST BE SECURED TO STRUCTURE ABOVE.



NON-EMERGENCY - THERMALLY PROTECTED, NON-IC











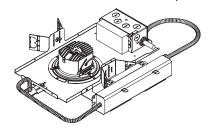
ATTENTION ____ LEVEL

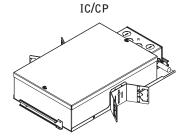




SEE ADDITIONAL INSTRUCTIONS

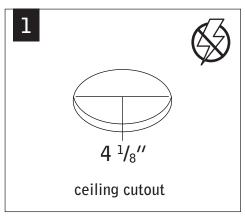


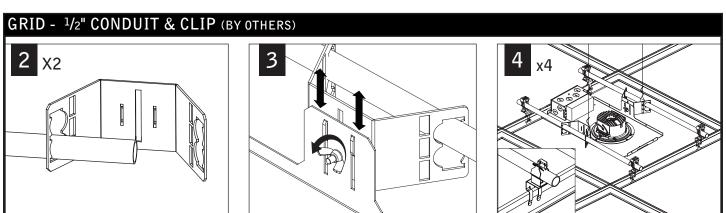




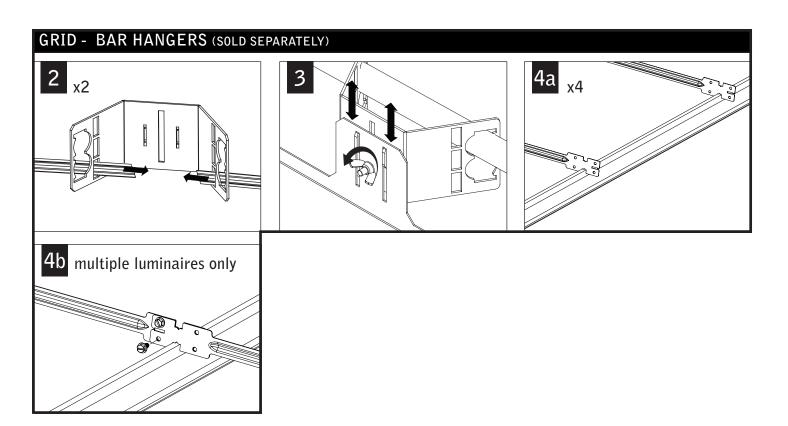


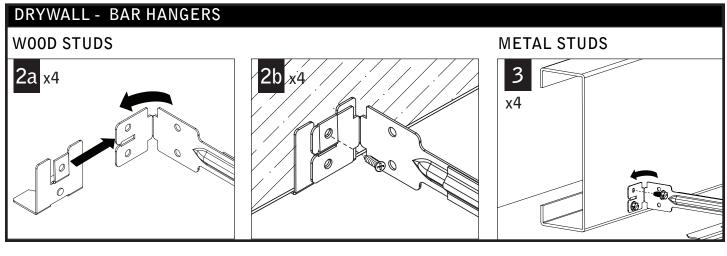
OVERLAP WITHOUT SOLITE LENS

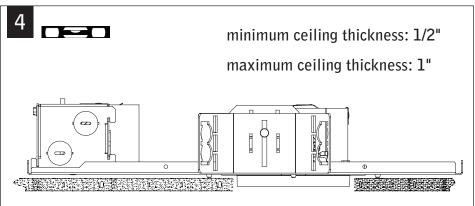


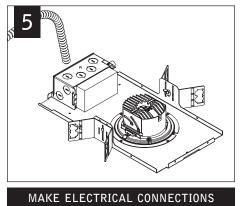


Luminaires must be installed by a qualified electrician (check with local and national codes for proper installation). To prevent electrical shock, disconnect electrical supply before installation or servicing.







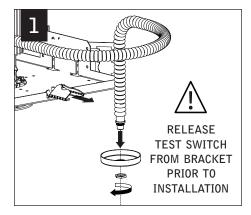


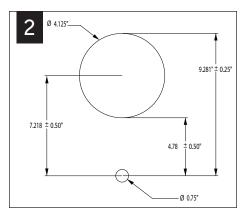
Fixtures must be installed by a qualified electrician (check with local and national codes for proper installation).

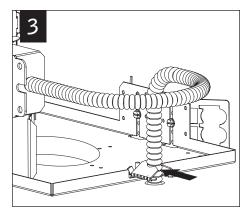
To prevent electrical shock, disconnect electrical supply before installation or servicing.

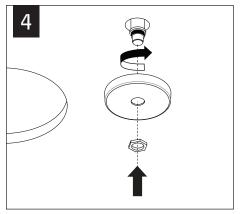
EMERGENCY - REMOTE TEST SWITCH

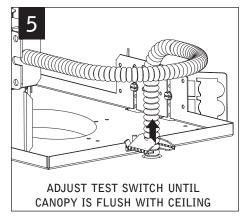
▲ ABOVE CEILING ACCESS REQUIRED ▲

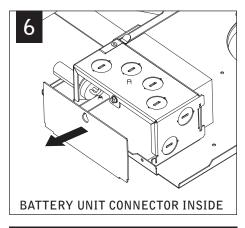














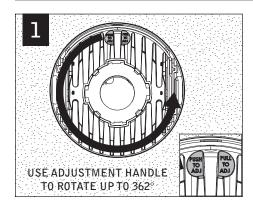


EM- MOUNTING HEIGHT



EMERGENCY MAXIMUM MOUNTING HEIGHT: 10.8^{\prime}

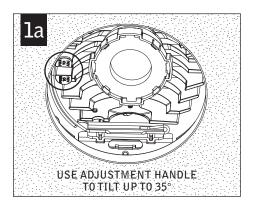
ROTATE

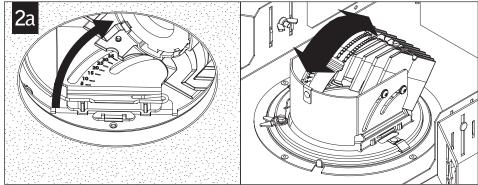


Fixtures must be installed by a qualified electrician (check with local and national codes for proper installation).

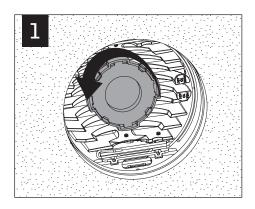
To prevent electrical shock, disconnect electrical supply before installation or servicing.

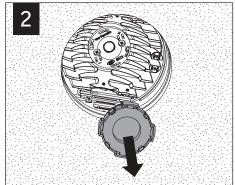
TILT

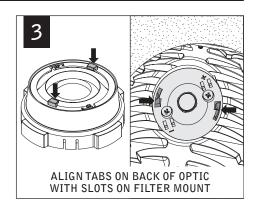


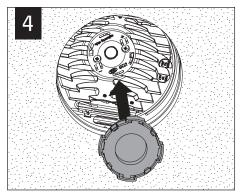


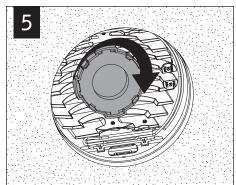
OPTIC SERVICE



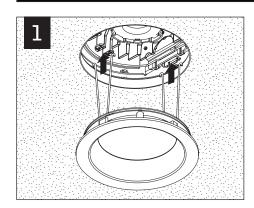


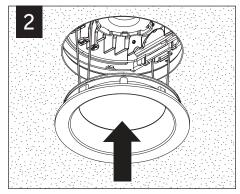






TRIM INSTALLATION





Fixtures must be installed by a qualified electrician (check with local and national codes for proper installation).

To prevent electrical shock, disconnect electrical supply before installation or servicing.

DRIVER SERVICE



TO PREVENT ELECTRICAL SHOCK,
DISCONNECT ELECTRICAL SUPPLY
BEFORE SERVICING

