id+3.5" square trimless adjustable

FLCS33

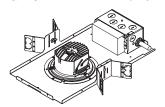


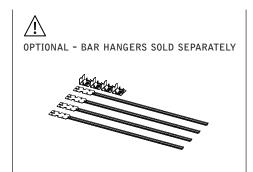


LUMINAIRE MUST BE INSTALLED PRIOR TO DRYWALL CEILING. ALL GRID LUMINAIRES MUST BE SECURED TO STRUCTURE ABOVE.



NON-EMERGENCY - THERMALLY PROTECTED, NON-IC





KEY



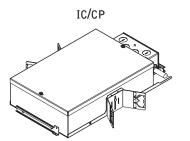








SEE ADDITIONAL **INSTRUCTIONS**

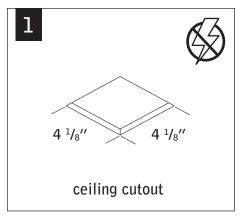


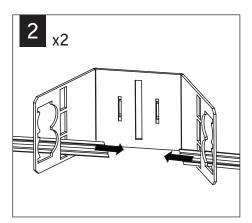


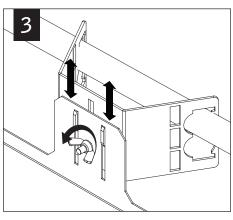


TRIMLESS WITH SOLITE LENS

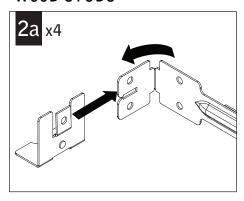
TRIMLESS WITHOUT SOLITE LENS

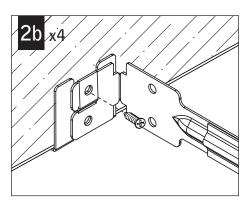







WOOD STUDS

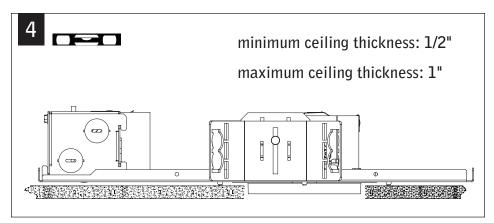


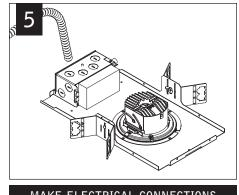


METAL STUDS



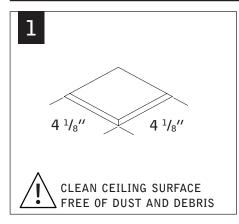
Luminaires must be installed by a qualified electrician (check with local and national codes for proper installation). To prevent electrical shock, disconnect electrical supply before installation or servicing.

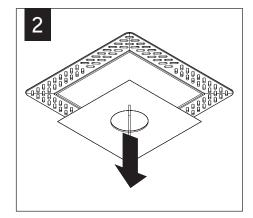


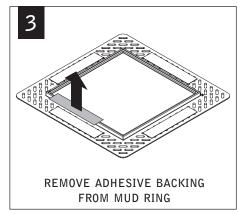


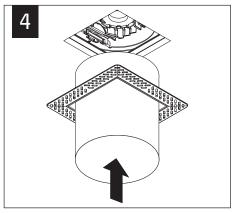
MAKE ELECTRICAL CONNECTIONS

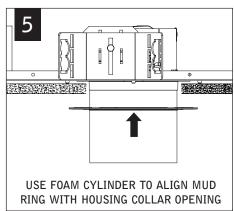
MUD-IN

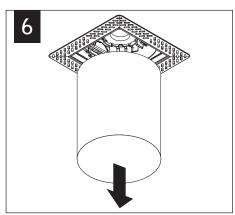




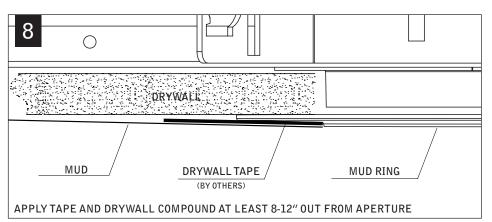




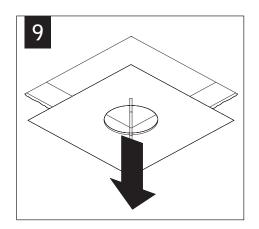


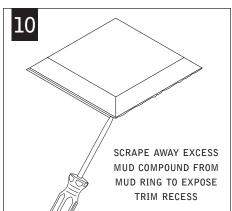




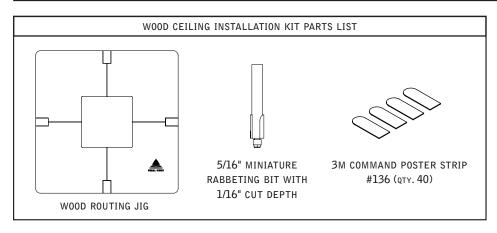



Fixtures must be installed by a qualified electrician (check with local and national codes for proper installation). To prevent electrical shock, disconnect electrical supply before installation or servicing.

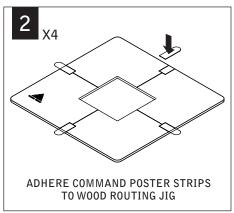


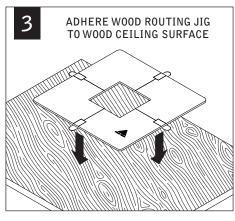


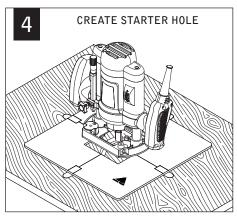
WOOD CEILING

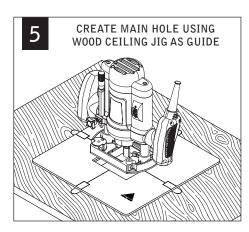


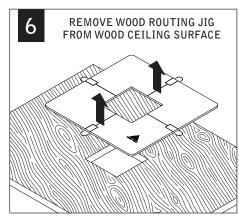


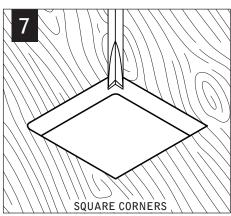






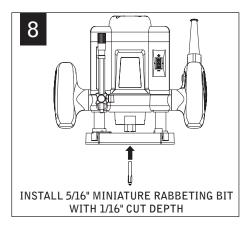


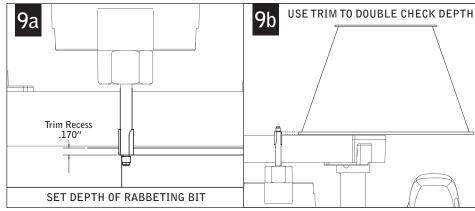


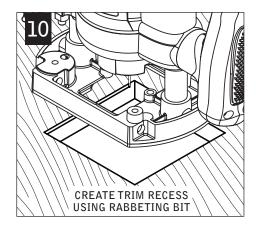


Fixtures must be installed by a qualified electrician (check with local and national codes for proper installation).

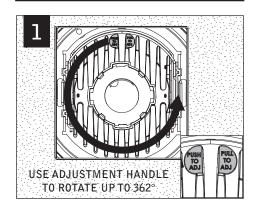
To prevent electrical shock, disconnect electrical supply before installation or servicing.



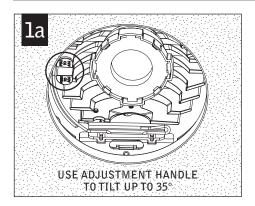


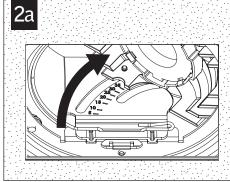


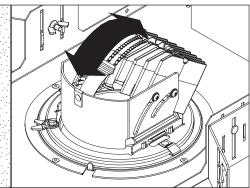
ROTATE



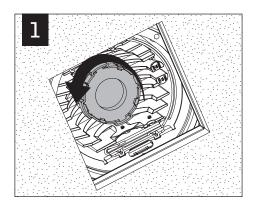
TILT

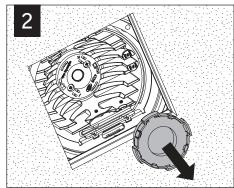


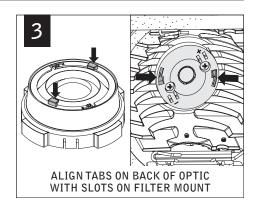




OPTIC SERVICE

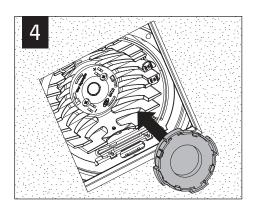


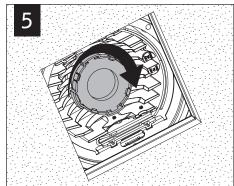




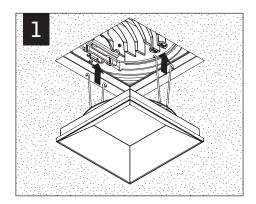
Fixtures must be installed by a qualified electrician (check with local and national codes for proper installation).

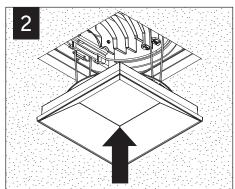
To prevent electrical shock, disconnect electrical supply before installation or servicing.





TRIM INSTALLATION

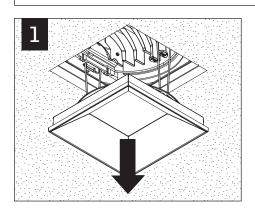


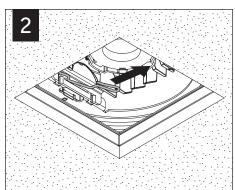


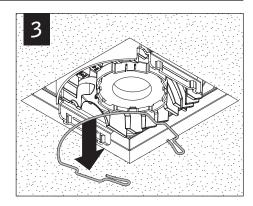
DRIVER SERVICE

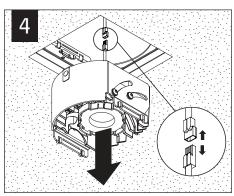


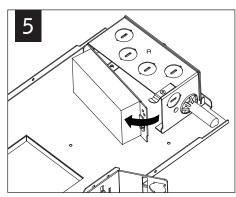
TO PREVENT ELECTRICAL SHOCK, DISCONNECT ELECTRICAL SUPPLY BEFORE SERVICING

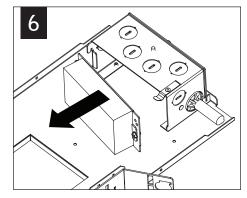












Contractor is responsible for adequately reinforcing walls and/or ceilings to support fixture weight. Focal Point, LLC accepts no responsibility for inadequately reinforced walls and/or ceilings. The information contained in this drawing is the sole property of Focal Point, LLC. Any reproduction in part or whole without the written permission of Focal Point, LLC is prohibited.