id+3.5" square adjustable

FLCS33

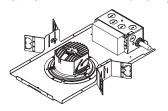




LUMINAIRE MUST BE INSTALLED PRIOR TO DRYWALL CEILING. ALL GRID LUMINAIRES MUST BE SECURED TO STRUCTURE ABOVE.



NON-EMERGENCY - THERMALLY PROTECTED, NON-IC











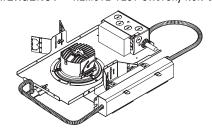
ATTENTION ____ LEVEL

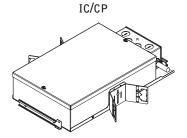




SEE ADDITIONAL **INSTRUCTIONS**

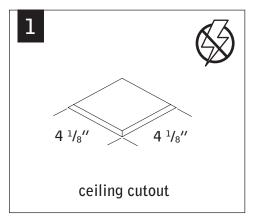


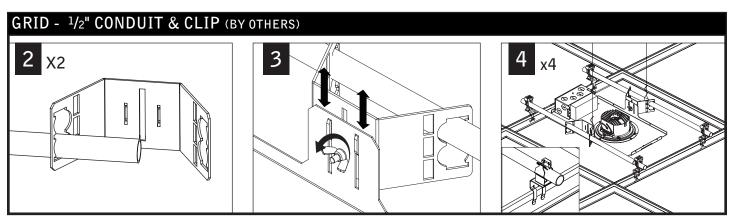




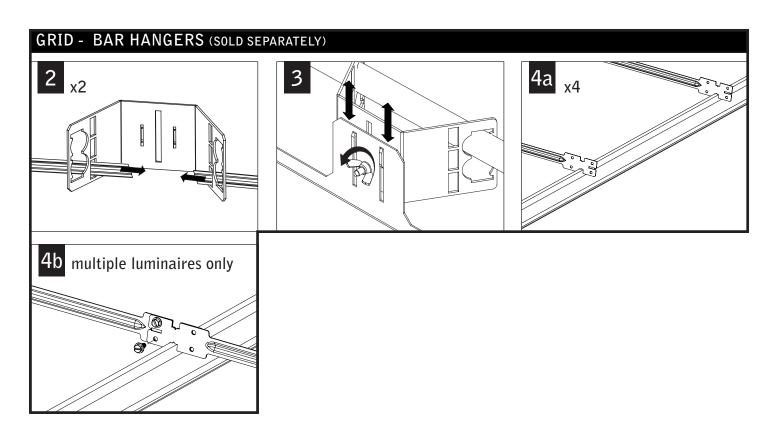


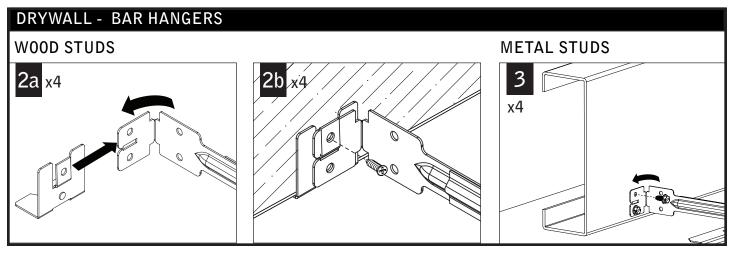


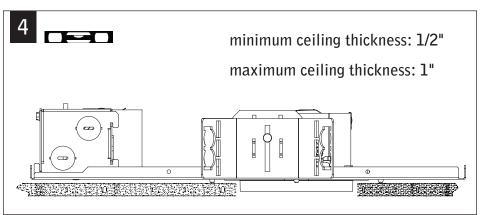


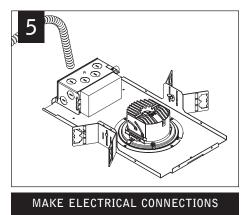


Luminaires must be installed by a qualified electrician (check with local and national codes for proper installation). To prevent electrical shock, disconnect electrical supply before installation or servicing.







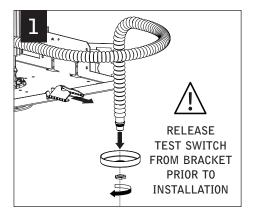


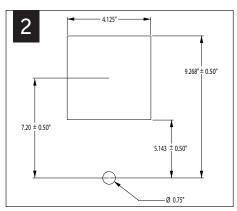
Fixtures must be installed by a qualified electrician (check with local and national codes for proper installation).

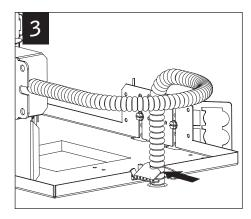
To prevent electrical shock, disconnect electrical supply before installation or servicing.

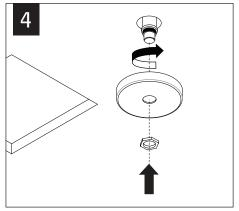
EMERGENCY - REMOTE TEST SWITCH

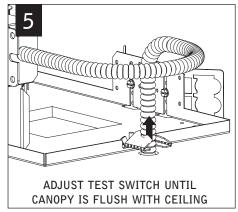
▲ ABOVE CEILING ACCESS REQUIRED ▲

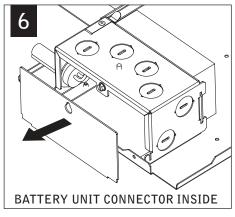
















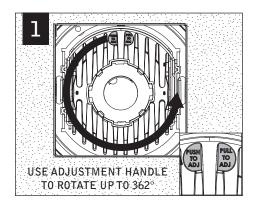
EM- MOUNTING HEIGHT



SEE BATTERY MANUFACTURER INSTRUCTIONS

EMERGENCY MAXIMUM MOUNTING HEIGHT: 10.8^{\prime}

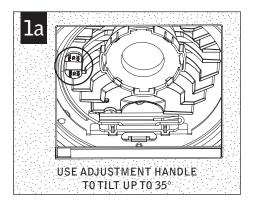
ROTATE

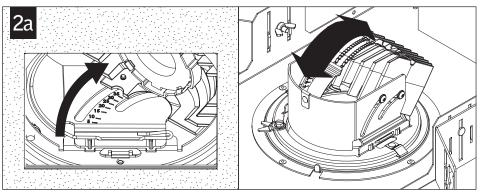


Fixtures must be installed by a qualified electrician (check with local and national codes for proper installation).

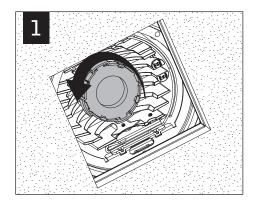
To prevent electrical shock, disconnect electrical supply before installation or servicing.

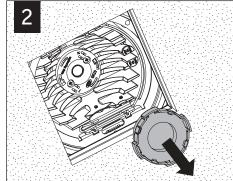
TILT

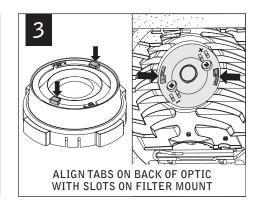


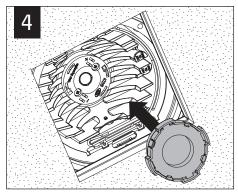


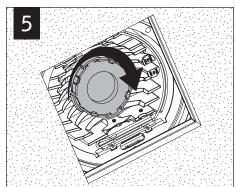
OPTIC SERVICE



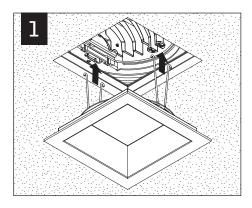


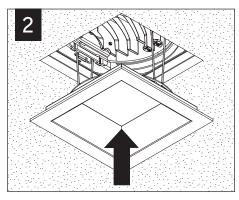


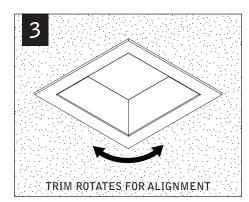




TRIM INSTALLATION







Fixtures must be installed by a qualified electrician (check with local and national codes for proper installation).

To prevent electrical shock, disconnect electrical supply before installation or servicing.

DRIVER SERVICE



TO PREVENT ELECTRICAL SHOCK,
DISCONNECT ELECTRICAL SUPPLY
BEFORE SERVICING

