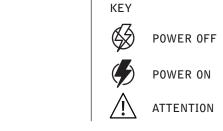
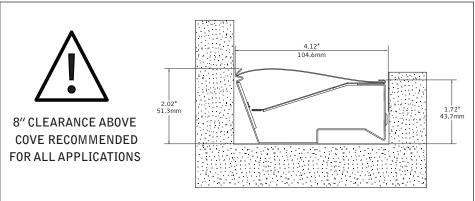
Covert Lite®

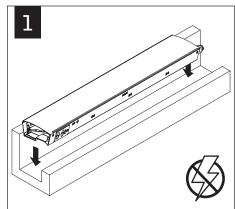


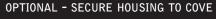


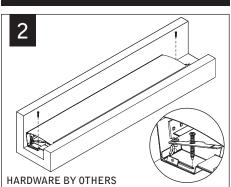




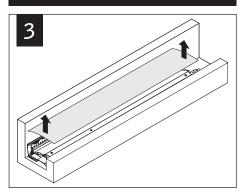


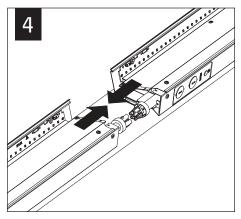




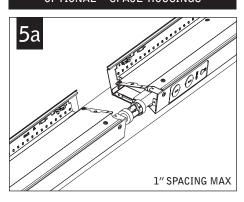


INDIVIDUAL INSTALLATIONS SKIP TO STEP 7

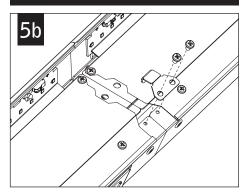


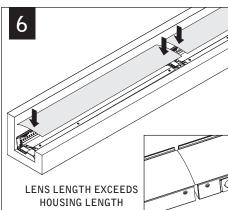


OPTIONAL - SPACE HOUSINGS



OPTIONAL - JOIN HOUSINGS

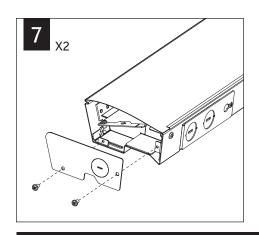


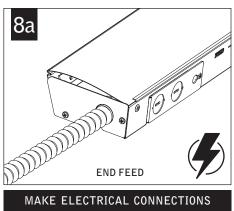


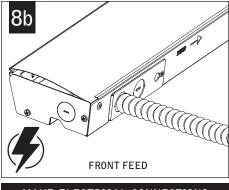
Luminaires must be installed by a qualified electrician (check with local and national codes for proper installation).

To prevent electrical shock, disconnect electrical supply before installation or servicing.

Contractor is responsible for adequately reinforcing walls and/or ceilings to support luminaire weight. Focal Point, LLC accepts no responsibility for inadequately reinforced walls and/or ceilings. The information contained in this drawing is the sole property of Focal Point, LLC. Any reproduction in part or whole without the written permission of Focal Point, LLC is prohibited.

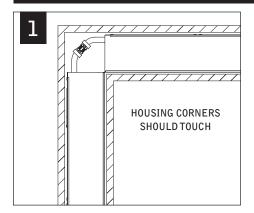




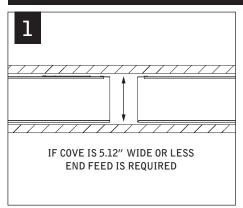


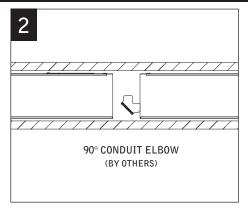
MAKE ELECTRICAL CONNECTIONS

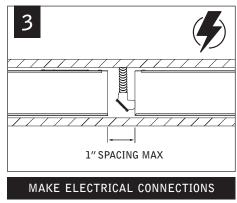
INSIDE CORNERS



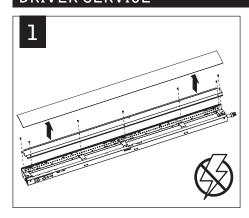
ELECTRICAL / EC FEED (MIDDLE OF RUN)







DRIVER SERVICE



Contractor is responsible for adequately reinforcing walls and/or ceilings to support luminaire weight. Focal Point, LLC accepts no responsibility for inadequately reinforced walls and/or ceilings. The information contained in this drawing is the sole property of Focal Point, LLC. Any reproduction in part or whole without the written permission of Focal Point, LLC is prohibited.