
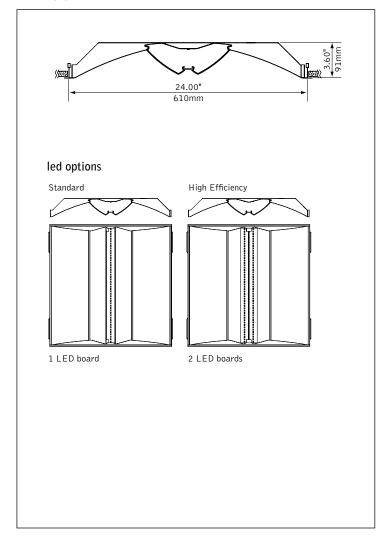
Aerion® 2x2





DIMENSIONAL DATA



FEATURES

Architectural recessed LED luminaire.

Aerion's sweeping curves and contemporary lines complement architecture.

Aerion's center lamp chamber provides minimal contrast between the diffuser and side reflectors creating even illumination and comfort.


Aerion features a shallow 3.6" housing depth which flies under the radar of most plenum obstructions.

Stylized sloped endcaps highlight Aerion's distinctive look.

Acrylic diffuser has been designed with an upper and lower track that accepts individual or combinations of accent strips.

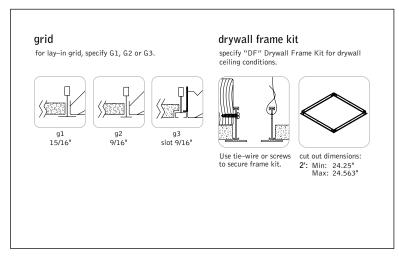
PoE compatible: Integrates with Power over Ethernet lighting systems via standard, low-voltage wires.

PERFORMANCE



xture: project

MOUNTING INFORMATION



SPECIFICATIONS

LED System

Proprietary linear LED module incorporates premium LEDs on a robust platform to achieve excellent thermal management. LEDs are placed to promote a uniform appearance. Available in 3000K, 3500K or 4000K with CRI>80, 3SDCM. 0-10V dimming driver standard. LED modules are replaceable from below.

Construction

One piece 20 Ga. steel reflector and housing. Side access 20 Ga. steel driver compartment. Positional brackets supplied as standard. Unit weight: 17 lbs.

Optic

20 Ga. steel reflectors finished in matte satin white powder coat. .095" thick frosted white acrylic lamp diffusers with linear micro-prism pattern. Optional .020" thick acrylic accent strip available in round or square pattern.

Electrical

Standard 120-277V driver includes 0-10V analog dimming. Power factor > .9. Optional EcoSystem or forward phase dimming drivers from Lutron available. PoE compatible: Integrates with Power over Ethernet lighting systems via standard, low-voltage wires.

Emergency Battery

Bodine BSL310-CAN. Emergency output—10 watts for 90 minutes. Grid and Drywall Frame kit mounting only.

Labels

UL and cUL Listed. Suitable for Dry or Damp Locations, indoor use only.

Finish

Polyester powder coat applied over a multi-stage pre-treatment. Optional Matte Satin White with anti-microbial coating provides 99.99% protection against a broad spectrum of micro-organisms.

Lumen Maintenance

Reported: L90 at >61,000 hours Calculated: L90 at 114,000 hours

Derived from EPA TM-21 calculator. Based on typical conditions, consult factory for additional data.

Reliability

At Focal Point, our products are designed to stand the test of time. Each luminaire is engineered using superior components, manufactured with the utmost care and rigorously tested. Contact us for reliability data.

Warranty

LED system rated for operation in ambient environments up to 25°C. 5-year limited warranty.

PERFORMANCE CHART

Delivered Lumens		Tested System Watts	LPW
2000 Lumens	2000L	19	105
2500 Lumens	2500L	26	96
	2500LH	24	104
3000 Lumens	3000L	32	94
	3000LH	29	103
3500 Lumens	3500LH	35	100
4000 Lumens	4000LH	41	98

Lumen output may vary +/- 5%. Actual wattage may vary +/- 5%

ORDERING		
Luminaire Series		FARL
Aerion LED	FARL	
Nominal Size	22	22
Shielding	22	
Acrylic Diffuser	AC	
Acrylic Diffuser with Round Accent Strip	RA	
Acrylic Diffuser with	SA	
Square Accent Strip		
Optional Color Inserts (Leave blank for no color)		
Red	R	
Green Blue	G B	
Lumen Output	5	
Standard		
2000 Lumens	2000L	
2500 Lumens 3000 Lumens	2500L 3000L	
High Efficiency		
2500 Lumens	2500LH	
3000 Lumens 3500 Lumens	3000LH 3500LH	
4000 Lumens	4000LH	
Color Temperature		
3000K, 80+ CRI	30K	
3500K, 80+ CRI 4000K, 80+ CRI	35K 40K	
Circuit	4010	1C
Single Circuit	1C	
Voltage		
120 Volt	120	
277 Volt UNV Volt	277 UNV	
(Cannot be specified with EM option) Low Voltage	LV	
Control System & Dimming Level	LV	
0-10V - 1% Dimming	L11	
0-10V - 10% Dimming	LD1	
Low Voltage, PoE compatible (No driver. Not available with EM or EC. LV Voltage only.)	LVN	
Lutron Hi-Lume EcoSystem (LDE1) -		
1% Dimming Lutron Hi-Lume - Forward Phase -	LH1	
1% Dimming	LTE	
(120 only) (Grid and drywall mounting only) Step Dimming	SD5	
(Grid and drywall mounting only)	D11	
DALI - 1% Dimming (Consult factory)	D11	
Mounting		
24" Aircraft Cable 48" Aircraft Cable	C24 C48	
96" Aircraft Cable	C48	
15/16" Grid	G1	
9/16" Grid 9/16" Slot Tee	G2 G3	
Drywall Frame Kit	F	
(Cut out dimensions: Min: 24.25"/Max: 24.563")		
Surface Mount	SM	
Factory Options Air Return	AR	
(Overall height for luminaire with Air Return is 4.25")		
Chicago Plenum	CP	
Emergency Battery Pack with Integral Test Switch	EM	
6' New York City Flex Whip	FNY	
6' Flex Whip	FW	
Finish		
Matte White Housing Matte Satin White	WH WHA	
with Anti-Microbial Coating	VV I TA	

