





BEFORE YOU BEGIN

- Luminaires must be installed by a qualified electrician (check with local and national codes for proper installation).
- To prevent electrical shock, disconnect electrical supply before installation or servicing.
- Contractor is responsible for adequately reinforcing walls and/or ceilings to support fixture weight.
- Focal Point, LLC accepts no responsibility for inadequately reinforced walls and/or ceilings.
- The information contained in this drawing is the sole property of Focal Point, LLC. Any reproduction in part or whole without the written permission of Focal Point, LLC is prohibited.

INSTRUCTION KEY

ATTENTION



SEE ADDITIONAL INSTRUCTIONS

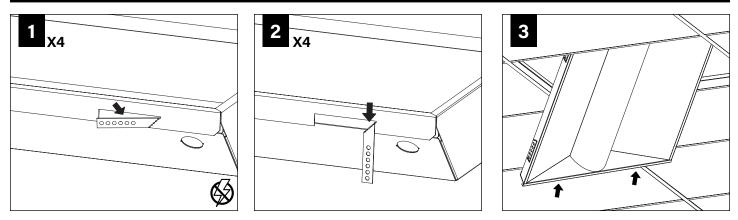


POWER OFF



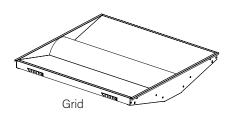
POWER ON

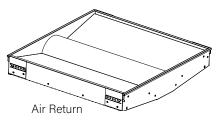
GRID INSTALLATION

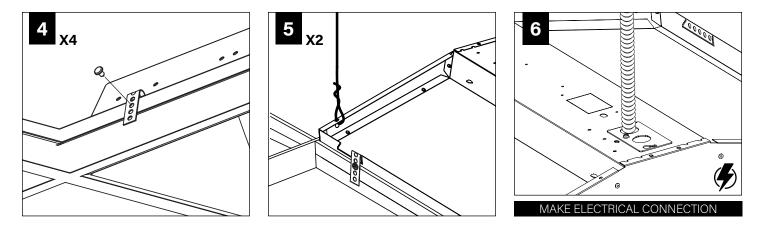


COMPONENT KEY

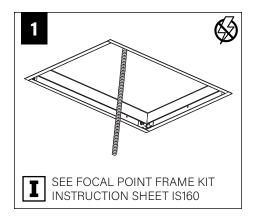
FOCAL POINT



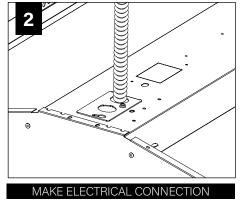


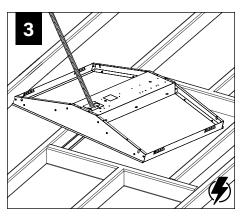


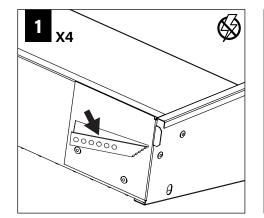
DRYWALL INSTALLATION

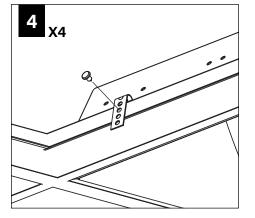


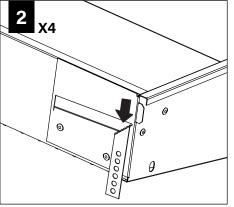
AIR RETURN INSTALLATION

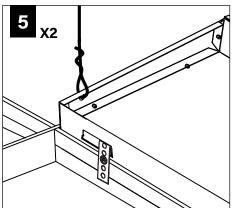


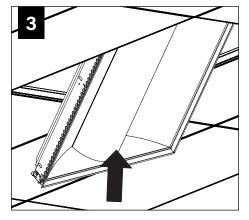


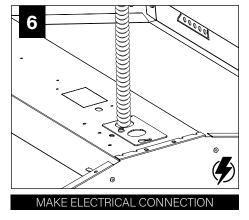






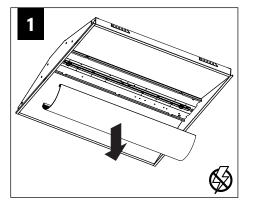


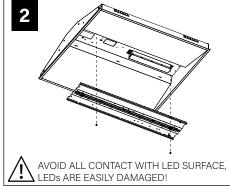




SERVICE

EMERGENCY







SEE BATTERY MANUFACTURER INSTRUCTIONS

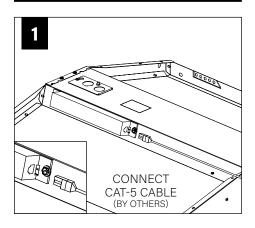
EMERGENCY MAXIMUM MOUNTING HEIGHT:

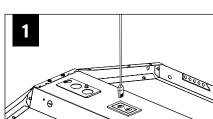
1x2: 19.9′ 1x4: 22.5′

2x2: 19.9' 2x4: 22.5'

CONSCIENTIONS

ACUITY nLIGHT





Θ

CONNECT

CAT-5 CABLE

(BY OTHERS)

WATTSTOPPER

HUBBELL NX

