



## Amica 2 Economical Recessed Luminaire

Amica 2 is the next generation of Amica offering even illumination, high efficacy, a broad selection of lumen outputs, and integration with several building control systems, all at a very competitive price point. The new design, available in four sizes, accommodates shallow plenum ceilings while maintaining its classic lines. It features superior craftsmanship with a secured ribbed lens and hidden air return vents. It is the ideal luminaire for large commercial projects such as office buildings, education or healthcare facilities, and it is available fast via our 5-day Quickship program!





1' x 2'



2' x 2'



1' x 4'





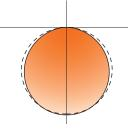


## **HIGH PERFORMANCE**

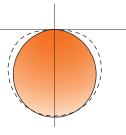
Standard and high lumen outputs meet stringent energy standards.

Size	Delivered Lumens	Tested System Watts	LPW
1' x 2'	2000 - 4000 Lumens	15 - 31	117 - 131
	High Efficiency 2000 - 5000 Lumens	14 - 42	113 - 132
1' x 4'	4000 - 7500 Lumens	30 - 64	117 - 124
	High Efficiency 4000 - 8000 Lumens	29 - 63	129 - 138
2' x 2'	2000 - 4000 Lumens	17 - 32	115 - 127
	High Efficiency 2000 - 5000 Lumens	15 - 42	116 - 132
2' x 4'	4000 - 7500 Lumens	32 - 67	121 - 129
	High Efficiency 4000 - 8000 Lumens	30 - 64	131 - 140

Based on 3500K. Lumen output may vary +/- 8%. Actual wattage may vary +/- 5%. \*Indicates DLC Standard qualified products. \*Not DLC listed. Visit designlights.org/QPL for model specifics.



1' x 2' & 1' x 4' example distribution



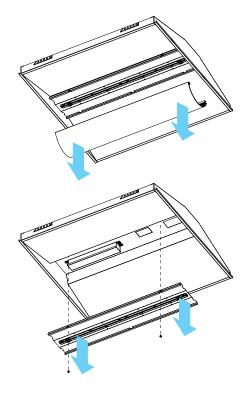
2' x 2' & 2' x 4' example distribution



Ensures consistent delivered lumen outputs as technology upgrades occur, and offers the possibility to custom-program to specific wattages or lumen outputs within the range.

## SUPERIOR DESIGN AND CRAFTSMANSHIP

Below ceiling access ensures easy maintenance of LED boards and drivers. The tight fit of the lens to the angular housing prevents light leak and promotes safety.





Integrates with intelligent building management systems through wired and wireless networks.



