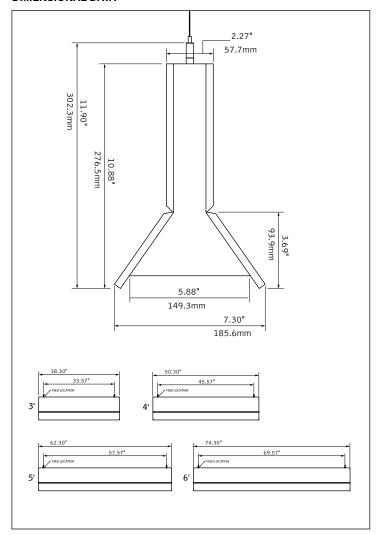






#### **DIMENSIONAL DATA**



#### **FEATURES**

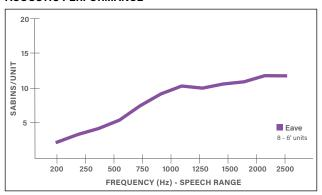
Nominal 11" height decorative PET felt pendant with wood end caps. Available in 3', 4', 5' and 6' lengths.

Direct only or independently controlled Indirect/Direct distributions (3' direct only).

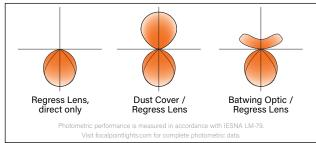
AirCore™ Technology: patent pending, eco-friendly technology that maximizes sound absorption and reduces ecological impact.

Excellent companion to Seem 1 Acoustic and Seem 1 Acoustic Trio with matching baffle width.

#### **ACOUSTIC PERFORMANCE**



# DISTRIBUTIONS



ixture: proied

#### **SPECIFICATIONS**

#### Acoustic Material

Content	Housing material is 100% polyester containing up to 50% of recycled plastic bottles (PET felt) with an ASTM E-84 Class A / CAN ULC S102 fire rating and is moisture resistant.  See page 3 for color offering. Acoustic material colors are subject to change without notice. For the most current color options, please visit focalpointlights.com/acousticsolutions. Lead times may vary depending on color.
Cleaning and Care	Remove dust and debris with a clean, soft, lint-free cloth or vacuum
PET Thickness	9mm
NRC	0.9

#### **Acoustic Performance**

Acoustic testing is performed on all Focal Point acoustic products and varies based on installation and configuration. ASTM C423 test reports can be downloaded from focalpointlights.com. Contact acoustic. solutions@focalpointlights.com for technical questions.

#### LED System

Proprietary linear LED module incorporates premium LEDs on a robust platform to achieve excellent thermal management. LEDs are placed to promote a uniform appearance. 80 and 90 CRI available in 3000K, 3500K or 4000K color temperatures. LED drivers are replaceable from above. Color accuracy <3 SDCM.

#### Weight

3' length = 13lbs. 4' length = 19lbs. 5' length = 25lbs. 6' length = 27lbs.

#### Optic

Reflectors fabricated of 22 Ga. steel finished in Matte White powder coat. Extruded acrylic lens .05" thick with frosted finish. 0.02" thick clear acrylic dust cover.

#### End Cap

0.75" thickness White Oak. Available in Amber Oak, Espresso Oak or White Oak finishes. Consult factory for custom finishes. Slight variations in color and grain are inherent to the nature of real wood products and should be expected.

#### Installation

Individual units only. Not intended for use in straight rows. Cannot be joined in the field.

#### Electrica

Luminaires are pre-wired with factory installed branch circuit wiring and over-molded quick connects. Standard 120-277V constant current driver includes 0-10V analog dimming. Power factor > .9.

#### Labels

ETL listed in accordance with UL standards. Suitable for Dry Locations, indoor use only.

#### Lumen Maintenance

Reported: L70 at >61,000 hours Calculated: L70 at 470,000 hours L90 at >61,000 hours L90 at 115,000 hours Calculator. Based on typical conditions, consult factory for additional data.

#### Reliability

At Focal Point, our products are designed to stand the test of time. Each luminaire is engineered using superior components, manufactured with the utmost care and rigorously tested. Contact us for reliability data.

#### Warranty

LED system rated for operation in ambient environments up to 25°C and when mounted no less than 7.5" from the ceiling. 5-year limited warranty.

#### 4' DIRECT PERFORMANCE CHART

See page 4 for Direct/Indirect performance

Shielding	Lumens per Foot	Delivered Lumens	Tested System Watts	LPW
Regress	200	800	12	67
	300	1200	17	72
	400	1607	22	75
Lens	500	2064	27	76
	600	2400	33	73
	700	2800	38	74
•	500 600 700	2064 2400 2800	27 33 38	76 73

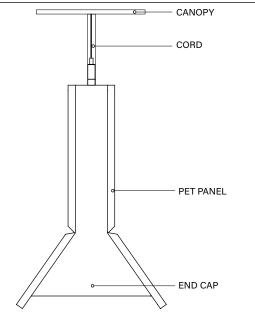
Actual wattage may vary +/- 5%.

ORDERING		
Luminaire Series Eave Acoustic Pendant	DVGP	DVGP
Luminaire Length (Lengths are nominal. Individual units only. Not intended for use in straight rows. Cannot be joined in the field.)		
3' (3ft unit direct distribution only)	3	
4' 5'	4 5	
6'	6	
Acoustic Panel Color See page 3 for color offering		
End Cap Finish Amber Oak	AOK.	
Espresso Oak White Oak	AOK EOK WOK	
Suspension		
24" Aircraft Cable Suspension	C24	
48" Aircraft Cable Suspension 96" Aircraft Cable Suspension	C48 C96	
120" Aircraft Cable Suspension	C120	
Canopy Finish (All canopies are 5" round)		
Amber Oak	AOK	
Espresso Oak White Oak	EOK WOK	
Black painted	BK	
White painted Titanium Silver painted	WH	
Cable Color	TS	
Black	BK	
White	WH	
Gray (Gray cord 1C only)	GRY	
Shielding		
Regress lens, direct only (Required with 3ft.)	RL	
Dust Cover top/Regress lens bottom Batwing Optic top/Regress lens bottom	DCRL BWRL	
Direct Distribution		
200 Lumens per foot 300 Lumens per foot	200DN 300DN	
400 Lumens per foot	400DN	
500 Lumens per foot	500DN	
600 Lumens per foot 700 Lumens per foot	600DN 700DN	
Indirect Distribution No indirect	0UP	
(Required with RL Shielding. Required with 3ft.)		
125 Lumens per foot (LD1 driver only with 4ft length)	125UP	
250 Lumens per foot 375 Lumens per foot	250UP 375UP	
500 Lumens per foot	500UP	
625 Lumens per foot	625UP	
800 Lumens per foot  Color Temperature	800UP	
3000K, 80CRI or 90 CRI	30K or 930K	
3500K, 80CRI or 90 CRI	35K or 935K	
4000K, 80CRI or 90 CRI	40K or 940K	
Circuit Single Circuit	1C	
Dual Circuit	2C	
(Direct/Indirect luminaires only)		11807
Voltage 120/277 UNV Volt	UNV	UNV
Control System & Dimming Level		
0-10V - 10% Dimming 0-10V - 1% Dimming	LD1 L11	
U-IUV - 1% DIMMING Lutron Hi-Lume EcoSystem (LDE1) - 1	LII LH1	
% Dimming	D11	
DALI 1% Dimming	D11	

# Decorative Finishes



# **Finish Diagram**



# End Cap & Canopy Finishes<sup>†</sup>



## **Canopy only Finishes**



### **Cord Material**



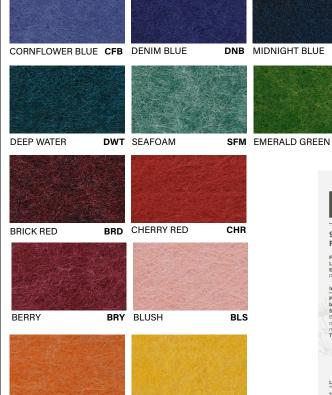
## **PET Material\***



#### PREMIUM COLORS\*\*

CARROT

CINNAMON



CRT PINEAPPLE

**CNM** LIMESTONE

**PNA** 

LMS



MNB DEEP PURPLE

DPP

<sup>†</sup>Slight variations in color and grain are inherent to the nature of real wood products and should be expected.

<sup>\*</sup>Slight variations in the color of the PET felt should be expected as a result of the manufacturing process. \*\*Contact factory for lead time and pricing.

# Dust Cover Regress Lens Batwing Optic Regress Lens

IRECT/INDIRECT PERFORMANCE CHART		Regress Lens		Regress Lens				
Direct Distribution	Indirect Distribution	Distribution % (Direct/Indirect)	Total Delivered Lumens	Tested System Watts	LPW	Total Delivered Lumens	Tested System Watts	LPW
200DN	125UP	62/38	1388	18	75	1376	18	74
	250UP	44/56	1728	20	87	1728	20	87
	375UP	35/65	2257	23	97	2224	23	96
	500UP	29/71	2750	27	104	2706	27	102
	625UP	24/76	3240	30	108	3184	30	106
	800UP	20/80	3912	35	110	3841	35	108
	125UP	71/29	1789	23	77	1776	23	77
	250UP	55/45	2128	25	87	2128	25	87
200001	375UP	44/56	2657	28	95	2624	28	94
300DN	500UP	38/62	3151	31	101	3106	31	99
	625UP	32/68	3640	35	105	3584	35	104
	800UP	27/73	4312	40	107	4241	40	106
	125UP	76/24	2196	28	78	2183	28	78
	250UP	62/38	2535	29	86	2535	29	86
400DN	375UP	52/48	3064	33	94	3031	33	93
400DN	500UP	44/56	3557	36	99	3513	36	97
	625UP	39/61	4047	39	103	3991	39	101
	800UP	33/67	4719	45	105	4648	45	103
	125UP	80/20	2652	34	79	2639	34	79
	250UP	67/33	2992	35	86	2992	35	86
500DN	375UP	57/43	3520	38	92	3487	38	91
	500UP	50/50	4014	42	96	3970	42	95
	625UP	44/56	4503	45	100	4448	45	99
	800UP	38/62	5175	51	102	5104	51	101
	125UP	80/20	2988	39	76	2976	39	76
	250UP	67/33	3328	41	82	3328	41	82
600DN	375UP	57/43	3857	44	88	3824	44	87
	500UP	50/50	4350	47	92	4306	47	91
	625UP	44/56	4840	51	96	4784	51	95
	800UP	38/62	5512	56	98	5441	56	97
	125UP	80/20	3388	44	76	3376	44	76
700DN	250UP	67/33	3728	46	81	3728	46	81
	375UP	57/43	4257	49	87	4223	49	86
	500UP	50/50	4750	52	91	4706	52	90
	625UP	44/56	5239	56	94	5184	56	93
	800UP	38/62	5912	61	96	5841	61	95

<sup>\*</sup>Based on 3500k, 80CRI, 4' lengths. Lumen multipliers: Dust Cover Top = 1.23, 90 CRI = 0.87. Lumen output may vary +/- 5%. Actual wattage may vary +/- 5%.

4' DIRECT/INDIRECT PERFORMANCE CHART