
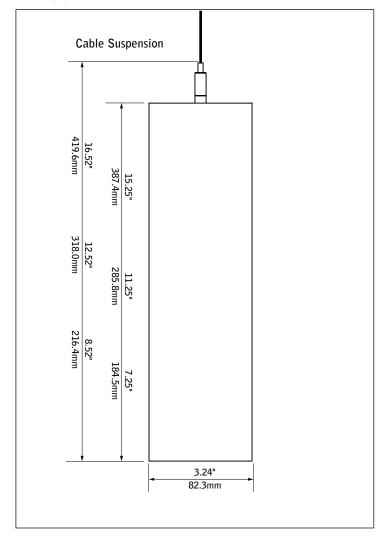
### Seem® 2 Acoustic LED DIRECT/INDIRECT





#### **DIMENSIONAL DATA**



#### **FEATURES**

2.5" aperture sound absorbing linear direct/indirect LED luminaire.

Available in 4' to 208' lengths in 1" increments with 8", 12", or 16" nominal housing heights in straight lengths or patterns with 90° corners.

Frosted acrylic lens provides uninterrupted illumination, without pixels or shadows.

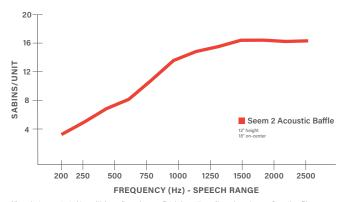
LED position and lens material optimized to provide the perfect blend of high performance and visual comfort.

AirCore® Technology: patented, eco-friendly technology that maximizes sound absorption and reduces ecological impact.

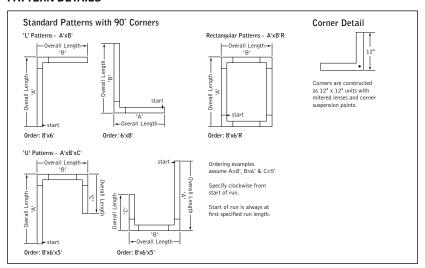
Pair with Seem 2 Acoustic unlit baffle, AirCore Blade®, or TruBlade® to create a coordinated look in interior spaces.

Available with The Naturals, a series of finishes that exude biophilic beauty.

#### **ACOUSTIC PERFORMANCE**



#### **PATTERN DETAILS**



#### **SPECIFICATIONS**

#### **Acoustic Material**

Content	Housing material is 100% polyester containing up to 50% of recycled plastic bottles (PET felt) and is moisture resistant.  See page 3 for color offering. Acoustic material colors are subject to change without notice. For the most current color options, please visit focalpointlights.com/acoustic-solutions. Lead times may vary depending on color.
Cleaning and Care	Remove dust and debris with a clean, soft, lint-free cloth or vacuum
PET Thickness	9mm
Surface Burning	ASTM E84 Class A / CAN ULC S102
Characteristcs	Flame Spread: 0, Smoke Development Index: 300

#### Acoustic Performance

Acoustic testing is performed on all Focal Point acoustic products and varies based on installation and configuration. ASTM C423 test reports can be downloaded from focalpointlights.com.

 $Contact\ acoustic.solutions@focalpointlights.com\ for\ technical\ questions.$ 

	Sabins is a unit of sound absorption. It measures how well one square foot of material absorbs sound. Focal Point has averaged the Sabins per unit at four specific frequency bands representing the human speech range (250, 500, 1000, 2000 Hz) to determine the Sabins per product.  8' length, 12" height: 12" OC = 10.26 Sabins, 18" OC = 11.67 Sabins, 24" OC = 12.43 Sabins
--	--

#### LED System

Proprietary linear LED module incorporates premium LEDs on a robust platform to achieve excellent thermal management. LEDs are placed to promote a uniform appearance. Available in 2700K, 3000K, 3500K or 4000K with both 80 and 90 CRI options. LED drivers are replaceable from above. Color accuracy <3 SDCM.

Weight- 12" height, 4' length = 18.6lbs

#### Optic

Reflectors fabricated of 22 Ga. steel finished in Matte White powder coat. Extruded acrylic lens .05" thick with frosted finish, up to 8' continuous. 0.02" thick clear acrylic dust cover.

#### Mounting

Minimum mounting height 7.5" from the ceiling.

#### Electrica

Luminaires are pre-wired with factory installed branch circuit wiring and over-molded quick connects. Standard 120-277V constant current driver includes 0-10V analog dimming. Power factor > .9. Power cord white as standard.

#### Canopy

Polyester powder coat applied over a multi-stage pre-treatment. Canopy white as standard.

#### **Emergency Battery**

Emergency output - 10 watts for 90 minutes. Maximum mounting height: 16.83 ft See EM/EC Guide (page 5) for default locations and ordering details.

#### Labels

UL and cUL listed. Suitable for Dry Locations, indoor use only.

#### Lumen Maintenance

Derived from EPA TM-21 calculator. Based on typical conditions, consult factory for additional data

#### Reliability

At Focal Point, our products are designed to stand the test of time. Each luminaire is engineered using superior components, manufactured with the utmost care and rigorously tested. Contact us for reliability data.

#### Marranti

LED system rated for operation in ambient environments up to 25°C and when mounted no less than 7.5" from the ceiling, 5-year limited warranty.

#### 4' PERFORMANCE CHART

See page 4

See	Luminaire Series m 2 Acoustic Direct/Indirect LED	ASM2BS	ASM2BS
	Shielding		
Asymmetric Optic top	Regress lens bottom Regress Batwing Lens bottom Regress Asymmetric Lens bottom	ASRL ASBW ASAS	
Batwing Optic top	Regress lens bottom Regress Batwing Lens bottom Regress Asymmetric Lens bottom	BWRL BWBW BWAS	
Dust Cover top	Regress lens bottom Regress Batwing Lens bottom Regress Asymmetric Lens bottom	DCRL DCBW DCAS	
	Luminaire Height		
	(heights are nominal)	8	
	12"	12	
	16"	16	
	Direct Distribution		
	200 Lumens per foot	200DN	
	300 Lumens per foot	300DN	
	400 Lumens per foot	400DN	
	500 Lumens per foot 700 Lumens per foot	500DN 700DN	
	900 Lumens per foot	900DN	
	1000 Lumens per foot	1000DN	
	1200 Lumens per foot	1200DN	
	Indirect Distribution		
	200 Lumens per foot	200UP	
	300 Lumens per foot 400 Lumens per foot	300UP 400UP	
	500 Lumens per foot	500UP	
	700 Lumens per foot	700UP	
	900 Lumens per foot	900UP	
	1000 Lumens per foot	1000UP	
	Color Temperature 2700K, 80CRI or 90CRI	27K <b>or</b> 927K	
	3000K, 80CRI <b>or</b> 90CRI	30K <b>or</b> 930K	
	3500K, 80CRI <b>or</b> 90CRI	35K or 935K	
	4000K, 80CRI or 90CRI Circuits & Zones	40K <b>or</b> 940K	
	1 Circuit, non-emergency	1C	
2 non-emerg	gency circuits provide independent	2C	
	ntrol of Direct and Indirect sources		
	sult Ordering Guide on page 5 for iple circuiting and zoning options	_C_Z_DL	
mun	Voltage		UNV
	120/277 UNV Volt	UNV	
С	ontrol System & Dimming Level		
	0-10V - 10% Dimming	LD1	
Lut	0-10V - 1% Dimming ron Hi-Lume EcoSystem (LDE1) -	L11 LH1	
	1% Dimming DALI 1% Dimming	D11	
	Mounting	ווט	
(Mounting hang	kits ship with order. Power cable is 18" longer than yth. Consult factory for longer power cable lengths.)		
suspension leng	24" Cable Suspension	J24	
	48" Cable Suspension	J48	
	96" Cable Suspension 120" Cable Suspension	J96 J120	
(Specify canopy	color White (WH), Black (BK) or Titanium Silver	1120	
	(TS). Example: J24WH.) (Consult factory for sloped ceiling applications)		
	Factory Options (See Ordering Guide on page 5 for		
	ordering details for DC, EC, EM & ECD.)	21/22	
	Black Cord Daylight Circuit	BKCD DC	
	Emergency Circuit	_EC	
	Emergency Battery Pack <sup>†</sup> Emergency Control Device <sup>†</sup>	_	
†(6' minim	ium length. Consult factory for available options.)	_LCD	
	Acoustic Panel Color See page 3 for color offering		
(Leave bl	Luminaire Length ank for patterns. Luminaires are 3/4" longer than		ft in
	nd cannot be cut to length or joined in the field.)	4 :-	
	Specify length in 1" increments from 4' to 208'	_ft _in	
(16' maximu	im for DTG, consult factory for alternate lengths.)		
	Pattern Options		
	(Patterns available with LD1 and L11 drivers only.) (5' minimum leg length for L patterns.		
6′ m	inimum leg length for U and Rectangle patterns)	A' x B'	
	'U' pattern		
	Rectangular pattern	A' v D' D	

Rectangular pattern A'x B' R

(Consult factory for other pattern options)

ORDERING Luminaire Series

ASM2BS

## **Acoustic Materials**



FOCAL POINTS

DPP

**BLS** 

#### THE NATURALS (25% SCALE)











STANDARD PET












HAZELWOOD HZW


#### **PREMIUM PET**











NTL

















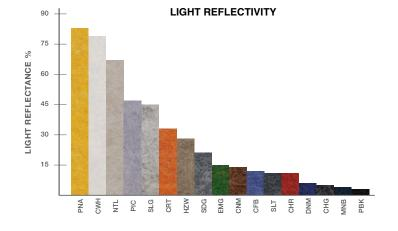
**SFM** EMERALD GREEN





## Declare. Focal Point, LLC Final Assembly: Chicago, Illinois, USA Life Expectancy: 30 Year(s) End of Life Options: Salvageable/Reusable in its Entirety, Recyclable (100%) Polyethylene terephthalate: PET, N, N\*Ethylene blsstearamide: Octadecanamide, N,N\*1,2-ethanediylbis-; Stearic Acid: Stearic Acid: Antioxidant 1076: Benzenepropanoic acid, 3,5-bis(1)-dimethylethyl)-4-hydroxy-octadecyl ester; Antioxidant KY\*405; Benzenamine, 4-(1-methyl-1-phenylethyl)-yhenyltyl)-X-(4-(1-methyl-1-phenylethyl)-yhenyltyl; N;Titanium Dioxide: Titanium dioxide Living Building Challenge Criteria: I-13 Red List: ■ LBC Red List Free % Disclosed: 100% at 100ppm □ LBC Red List Approved VOC Content: Not Applicable I-10 Interior Performance: Not Compliant I-14 Responsible Sourcing: Not Applicable EXP. 01 APR 2025 Original Issue Date: 2020

INTERNATIONAL LIVING FUTURE INSTITUTE" living-futureorg/dec



					Lumens per Watt (LPW)								
Direct Distribution	Indirect Distribution	Distribution % (Direct/Indirect)	Total Delivered Lumens	Tested System Watts									
					ASRL	ASAS	ASBW	BWRL	BWAS	BWBW	DCRL	DCAS	DCBW
	200UP	50/50	1600	15	108	113	111	109	114	113	110	115	113
	300UP	40/60	2000	18	113	117	116	114	119	117	115	119	118
	400UP	33/67	2400	20	118	122	120	119	123	121	120	124	123
200DN	500UP	29/71	2800	23	121	124	123	123	126	125	124	127	126
	700UP	22/78	3600	29	122	124	123	124	126	125	125	128	127
	900UP	18/82	4400	35	123	125	125	125	128	127	127	129	129
	1000UP	17/83	4800	38	124	126	125	126	128	127	128	130	129
	200UP	60/40	2000	18	109	115	113	110	116	114	110	117	114
	300UP	50/50	2400	21	112	119	116	114	120	117	114	120	118
	400UP	43/57	2800	24	117	122	120	118	123	121	119	124	122
300DN	500UP	38/62	3200	26	119	125	123	121	126	124	122	127	125
	700UP	30/70	4000	33	120	124	123	122	126	125	123	128	126
	900UP	25/75	4800	39	122	125	124	124	127	126	125	129	128
	1000UP	23/77	5200	41	123	126	125	124	128	127	126	130	128
	200UP	67/33	2400	22	111	119	116	111	120	117	111	120	117
	300UP	57/43	2800	24	114	121	118	115	122	119	115	123	120
	400UP	50/50	3200	27	117	124	121	118	125	122	119	126	123
400DN	500UP	44/56	3600	30	120	126	124	121	127	125	122	128	126
	700UP	36/64	4400	36	120	126	124	122	127	125	123	129	127
	900UP	31/69	5200	42	122	126	125	124	128	127	125	130	128
	1000UP	29/71	5600	45	122	127	125	124	129	127	126	130	129
	200UP	71/29	2800	25	111	121	117	112	121	118	112	122	118
	300UP	63/37	3200	28	114	122	119	115	123	120	115	124	121
	400UP	56/44	3600	30	117	125	122	118	126	123	119	127	124
500DN	500UP	50/50	4000	33	119	127	124	120	128	125	121	129	126
	700UP	42/58	4800	39	120	126	124	122	128	126	123	129	127
	900UP	36/64	5600	45	121	127	125	123	129	127	124	130	128
	1000UP	33/67	6000	48	122	127	125	124	129	127	125	130	128
	200UP	78/22	3600	33	109	119	115	109	120	116	109	120	116
	300UP	70/30	4000	36	111	121	117	111	121	118	112	122	118
	400UP	64/36	4400	38	114	123	119	114	124	120	115	124	121
700DN	500UP	58/42	4800	41	116	124	121	116	125	122	117	126	123
	700UP	50/50	5600	47	117	124	122	118	126	123	119	127	124
	900UP	44/56	6400	53	118	125	123	120	127	124	121	128	125
	1000UP	41/59	6800	56	119	125	123	120	127	125	121	128	126
	200UP	82/18	4400	41	107	119	115	108	120	115	108	120	115
	300UP	75/25	4800	4	109	120	116	110	121	117	110	121	117
	400UP	69/31	5200	46	112	122	118	112	123	119	113	123	119
900DN	500UP	64/36	5600	49	114	124	120	114	124	121	115	125	121
	700UP	56/44	6400	55	115	124	120	116	125	121	116	126	122
	900UP	50/50	7200	61	116	124	121	117	126	123	118	127	124
	1000UP	47/53	7600	64	117	125	122	118	126	123	119	127	124
	200UP	83/17	4800	45	107	119	114	107	119	115	107	119	115
	300UP	77/23	5200	48	109	120	116	109	120	116	109	121	117
	400UP	71/29	5600	50	111	122	118	111	122	118	112	123	119
1000DN	500UP	67/33	6000	53	113	123	119	113	124	120	114	124	120
	700UP	59/41	6800	59	114	123	120	115	124	121	115	125	121
	900UP	53/47	7600	65	115	124	121	116	125	122	117	126	123
	1000UP	50/50	8000	68	116	124	121	117	125	122	118	127	123
	200UP	86/14	5600	53	105	118	113	106	118	113	106	118	113
	300UP	80/20	6000	56	107	119	114	107	119	115	108	119	115
	400UP	75/25	6400	58	109	120	116	109	121	117	110	121	117
1200DN	500UP	71/29	6800	61	111	121	117	111	122	118	111	123	119
	700UP	63/37	7600	67	112	122	118	113	123	119	113	123	120
	900UP	57/43	8400	73	113	123	119	114	124	120	115	125	121
	1000UP	55/45	8800	76	114	123	120	115	124	121	116	125	122

#### INDIRECT ASYMMETRIC

 $\downarrow \texttt{FEED LOCATION}$ 

Standard Application Example

Asymmetric Optic

Distribution Direction

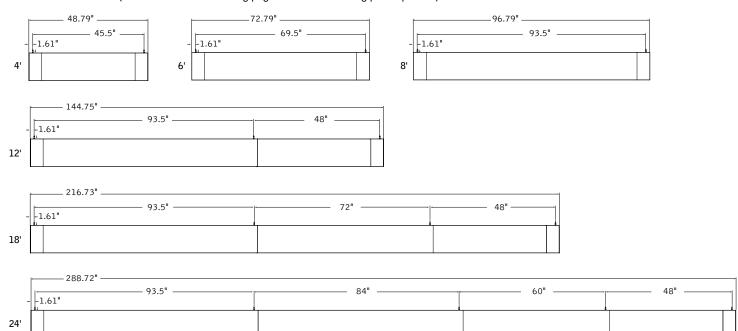
#### **DIRECT/INDIRECT ASYMMETRIC**

Asymmetric Optic
Distribution Direction

Asymmetric Lens
Distribution Direction

15–30" Recommended Distance from Wall

#### MOUNTING DETAILS (see Run Chart on following page for number of hang points per run)



## Ordering Guide

#### **Linear Circuitry, Zones & Factory Options**

#### **HOW TO USE THIS GUIDE**

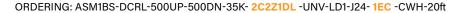
Fill out the worksheet on the following page to specify your requirements for circuitry, zones, and factory options.

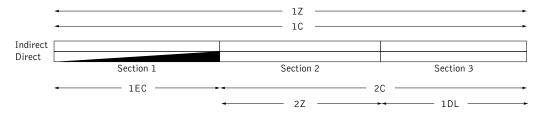
Refer to the run chart for standard run configurations, consult factory for custom configurations.

Complete the Totals / Ordering Codes at the bottom of the worksheet and add to your ordering logic on the cut sheet.

Submit the worksheet along with your order.

	TOTAL RUN	LENGTH: _	20ft	JOB NAME:				FIXTURE TYPE:																				
				SHARED ELECTRICAL FEED,		FACTORY OPTIONS																						
	HOUSING	SECTION	LIGHT	NORMAL POWER		SEFANAIL LEECTH			ELECTRICAL FE	AL FEEDS																		
	SECTION	LENGTH	DISTRIBUTION	SWITCHING CIRCUIT	DIMMING ZONE	DAYLIGHT ZONE	DAYLIGHT CIRCUIT	EMERGENCY CIRCUIT	ECD	ЕМ																		
EX	1	0	Indirect	1C	1Z																							
EXAMPLE	'	8	8	8	8	8	8	8	8	8	8	8	8	8	8	0	0	0	0	0	Direct					1EC		
m		7	Indirect	1C	1Z																							
	2 7	/	Direct	2C	2Z																							
	2	E	Indirect	1C	1Z																							
	3 5	Direct	2C		1DL																							
	Totals / Orde	ering Codes		2C	<b>2Z</b>	1DL		1EC																				





KEY	
C = Switching Circuit Switched Hot / Shared Neutral	DC = Daylight Circuit Switched Hot / Separate Neutral
Z = Dimming Zone Dimming Control Wires	EC = Emergency Circuit Switched Hot / Separate Neutral
DL = Daylight Zone Daylight Dimming Control Wires	ECD = Emergency Control Device Unswitched Hot / Separate Neutral
	EM = Emergency Battery Unswitched Hot / Shared Neutral

#### **DEFAULTS**

- Zones and Factory Options illuminate entire sections from 4' to 8' in length.
- EC, EM, and ECD only available for direct distribution.
- One shared or isolated circuit and zone required per housing section.
- Additional electrical feed required for applications greater than three shared circuits and zones.
- Limit of one EM or ECD per housing section.
- Each EC, DC and ECD require an additional electrical feed.
- ECD not available in the same housing section as EC.
- Longer lead times and additional pricing may apply for custom run configurations.

#### **CUSTOM LENGTHS**

- If partial illumination of emergency or daylight section is required, indicate in ordering guide and add "partial illumination" in Order Notes. Drawing required.
- Engineering validation required, longer lead times may apply.

# Ordering Guide Worksheet

**Linear Circuitry, Zones & Factory Options** 

HOUSING SECTION LENGTH    HOUSING SECTION   LIGHT DISTRIBUTION   SUITCHING   DIMMING ZONE   DAYLIGHT ZONE   DAYLIGHT ZONE   DIMMING ZONE   DAYLIGHT ZONE   DAY	FIXTURE TYPE:					
SECTION   LENGTH   DISTRIBUTION   SWITCHING   DIMMING   ZONE   ZONE   DAYLIGHT   CIRCUIT   EMERGENCY   ECD	FACTORY OPTIONS					
1						
1	EM					
Direct   Indirect						
Page   Direct   Direct						
Direct   Indirect						
3   Direct						
Direct						
4 Direct  5 Direct  Direct  Indirect  Direct  Indirect  Indirect  Indirect  Indirect  Indirect						
Direct   Indirect						
5 Direct  6 Direct  Indirect  Direct  Indirect						
7 Indirect						
7 Indirect						
7 Indirect						
7						
Direct						
8 Indirect						
Direct Direct						
9 Indirect						
Direct Direct						
10 Indirect						
Direct Direct						
11 Indirect						
Direct Direct						
12 Indirect						
Direct Direct						
Totals / Ordering Codes						

Combine to create Circuits & Zones ordering code

Enter as individual Factory Options

#### **RUN CHART**

Run length (ft)	Housing Configuration Section Lengths	# of hang points per run
9	5 + 4	3
10	6 + 4	3
11	7 + 4	3
12	8 + 4	3
13	8 + 5	3
14	8 + 6	3
15	8 + 7	3
16	8 + 8	3
17	8 + 5 + 4	4
18	8 + 6 + 4	4
19	8 + 7 + 4	4
20	8 + 7 + 5	4
21	8 + 7 + 6	4
22	8 + 7 + 7	4
23	8 + 7 + 8	4
24	8 + 7 + 5 + 4	5
25	8 + 7 + 6 + 4	5
26	8 + 7 + 7 + 4	5
27	8 + 7 + 7 + 5	5

Run length (ft)	Housing Configuration Section Lengths	# of hang points per run
28	8 + 7 + 7 + 6	5
29	8 + 7 + 7 + 7	5
30	8 + 7 + 7 + 8	5
31	8 + 7 + 7 + 5 + 4	6
32	8 + 7 + 7 + 6 + 4	6
33	8 + 7 + 7 + 7 + 4	6
34	8 + 7 + 7 + 7 + 5	6
35	8 + 7 + 7 + 7 + 6	6
36	8 + 7 + 7 + 7 + 7	6
37	8 + 7 + 7 + 7 + 8	6
38	8 + 7 + 7 + 7 + 5 + 4	7
39	8 + 7 + 7 + 7 + 6 + 4	7
40	8 + 7 + 7 + 7 + 7 + 4	7
41	8 + 7 + 7 + 7 + 7 + 5	7
42	8+7+7+7+6	7
43	8 + 7 + 7 + 7 + 7 + 7	7
44	8 + 7 + 7 + 7 + 7 + 8	7
45	8 + 7 + 7 + 7 + 7 + 5 + 4	8
46	8+7+7+7+7+6+4	8