
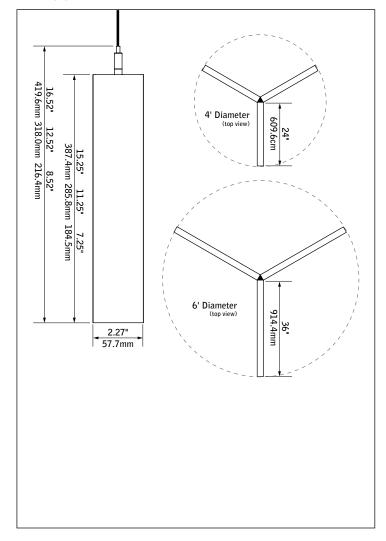
Seem® 1 Acoustic Trio



FOCAL POINT



DIMENSIONAL DATA



FEATURES

Narrow, sound absorbing 1.5" aperture 'Y' shaped acoustic pendant with direct distribution.

Available in 4' and 6' diameters with 8", 12", and 16" nominal housing heights.

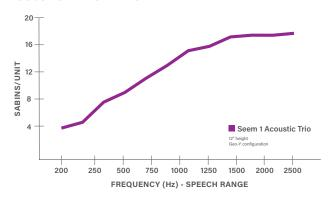
LED position and lens material optimized to provide the perfect blend of high performance and visual comfort.

Engineered to maximize sound absorption and to create a statement as a stand-alone pendant, in a cluster or as part of a system when paired with Seem 1 Acoustic.

AirCore™: patent pending, eco-friendly technology that maximizes sound absorption and reduces ecological impact.

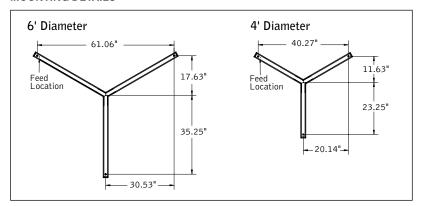
Wide range of color options provides design flexibility and personalization for any project.

ACOUSTIC PERFORMANCE



fixture: project

MOUNTING DETAILS



SPECIFICATIONS

Acoustic Material

Content	Housing material is 100% polyester containing up to 50% of recycled plastic bottles (PET felt) and is moisture resistant.
	See page 3 for color offering. Acoustic material colors are subject to change without notice. For the most current color options, please visit focalpointlights.com/acousticsolutions. Lead times may vary depending on color.
Cleaning and Care	Remove dust and debris with a clean, soft, lint-free cloth or vacuum
PET Thickness	9mm
Surface Burning	ASTM E84 Class A / CAN ULC S102
Characteristcs Flame Spread: 0	
	Smoke Development Index: 300

Acoustic Performance

Acoustic testing is performed on all Focal Point acoustic products and varies based on installation and configuration. ASTM C423 test reports can be downloaded from focalpointlights.com. Contact acoustic.solutions@focalpointlights.com for technical questions.

Sabins	Sabins is a unit of sound absorption. It measures how well one square foot of material absorbs sound. Focal Point has averaged the Sabins per unit at four specific frequency bands representing the human speech range (250, 500, 1000, 2000 Hz) to determine the Sabins per product.
	Sabins/unit varies based on configuration: Geo Y Configuration = 12.24 Sabins Staggered Hex Configuration = 12.07 Sabins

LED System

Proprietary linear LED module incorporates premium LEDs on a robust platform to achieve excellent thermal management. LEDs are placed to promote a uniform appearance. Available in 3000K, 3500K or 4000K with both 80 and 90 CRI options. LED drivers are replaceable from above. Color accuracy <3 SDCM.

Weight

12" height, 4' diameter = 17.5lbs. 12" height, 6' diameter = 26.3lbs.

Optio

Reflectors fabricated of 22 Ga. steel finished in Matte White powder coat. Extruded acrylic lens .05" thick with frosted finish, up to 8' continuous. 0.02" thick clear acrylic dust cover.

Flectrica

Luminaires are pre–wired with factory installed branch circuit wiring and over-molded quick connects. Standard 120-277V constant current driver includes 0-10V analog dimming. Power factor > .9. Power cord white as standard.

Canopy

Polyester powder coat applied over a multi-stage pre-treatment. Canopy white as standard.

Labels

ETL listed in accordance with UL standards. Suitable for Dry Locations, indoor use only.

Lumen Maintenance

Derived from EPA TM-21 calculator. Based on typical conditions, consult factory for additional data.

Reliability

At Focal Point, our products are designed to stand the test of time. Each luminaire is engineered using superior components, manufactured with the utmost care and rigorously tested. Contact us for reliability data.

Warranty

LED system rated for operation in ambient environments up to 25°C. 5-year limited warranty.

4' PERFORMANCE CHART

See page 4

Focal Point LLC reserves the right to change specifications for product improvement without notification.

ORDERING ASM1TP Luminaire Series Seem 1 Acoustic Trio Direct ASM1TP **Nominal Size** 4' Diameter 4 6' Diameter 6 Shielding RL Regress lens RL **Luminaire Height** (heights are nominal) 8" nominal 8 12" nominal 12 16" nominal 16 **Direct Lumen Output** 4' Diameter 600 Lumens 600L 1200 Lumens 1200L 1800 Lumens 1800L 2400 Lumens 2400L 3000 Lumens 3000L 6' Diameter 900 Lumens 900L 1800 Lumens 1800L 2700 Lumens 2700L 3600 Lumens 3600L 4500 Lumens 4500L **Color Temperature** 3000K, 80CRI or 90CRI 30K or 930K 3500K, 80CRI or 90CRI 35K or 935K 4000K, 80CRI or 90CRI 40K or 940K Circuit 1C Single Circuit 1C Voltage UNV 120/277 UNV Volt UNV **Control System & Dimming Level** 0-10V - 10% Dimming LD1 0-10V - 1% Dimming Lutron Hi-Lume EcoSystem (LDE1) -1% Dimming DALI 1% Dimming D11 Mounting (Mounting hang kits ship with order. Pow 24" Cable Suspension J24_ 48" Cable Suspension J48_ 96" Cable Suspension J96 120" Cable Suspension J120_ (Specify canopy color White (WH), Black (BK) or Titanium Silver (TS). Example: J24WH.) (Consult factory for sloped ceiling applications) **Factory Options** Black Cord BKCD

Acoustic Panel Color

See page 3 for color offering (Consult factory for multi-colored untis)

Acoustic Material Colors



DPP

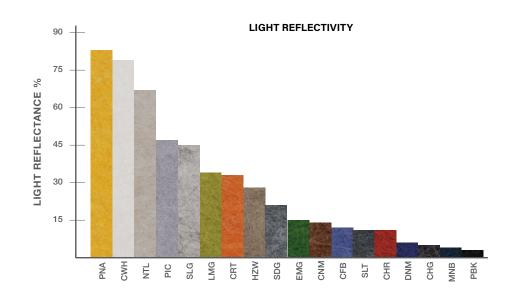
LMG

BLS



*Contact factory for lead time and pricing.





4' DIAMETER PERFORMANCE CHART

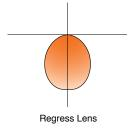
Regress Lens	

Photometric performance is measured in accordance with IESNA LM-79.
Visit focalpointlights.com for complete photometric data.

Delivered Lumens	Tested System Watts	LPW
600	7.2	85
1200	12.5	98
1800	17.9	101
2400	24.2	102
3000	30.2	100

^{*}Based on 3500k, 80CRI, 4' lengths. Lumen multipliers: 90 CRI = 0.87. Lumen output may vary +/- 5%. Actual wattage may vary +/- 5%.

6' DIAMETER PERFORMANCE CHART



Photometric performance is measured in accordance with IESNA LM-79.

Visit focalpointlights.com for complete photometric data.

Delivered Lumens	Tested System Watts	LPW
900	9.0	103
1800	15.9	114
2700	23.4	116
3600	31.7	114
4500	40.0	113

^{*}Based on 3500k, 80CRI, 4' lengths. Lumen multipliers: 90 CRI = 0.87. Lumen output may vary +/-5%. Actual wattage may vary +/-5%.