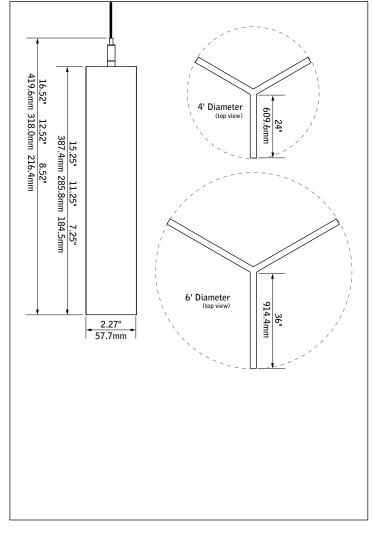
Seem® 1 Acoustic Trio





DIMENSIONAL DATA



FEATURES

Narrow, sound absorbing 1.5" aperture 'Y' shaped acoustic pendant with indirect distribution.

Available in 4' and 6' diameters with 8", 12", and 16" nominal housing heights.

LED position and lens material optimized to provide the perfect blend of high performance and visual comfort.

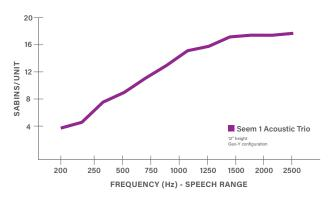
Engineered to maximize sound absorption and to create a statement as a stand-alone pendant, in a cluster or as part of a system when paired with Seem 1 Acoustic.

AirCore™: patent pending, eco-friendly technology that maximizes sound absorption and reduces ecological impact.

Wide range of color options provides design flexibility and personalization for any project.

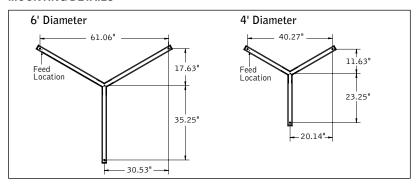
Available with The Naturals, a series of finishes that exude biophilic beauty.

ACOUSTIC PERFORMANCE



ixture: projec

MOUNTING DETAILS



SPECIFICATIONS

Acoustic Material

Content	Housing material is 100% polyester containing up to 50% of recycled plastic bottles (PET felt) and is moisture resistant.
	See page 3 for color offering. Acoustic material colors are subject to change without notice. For the most current color options, please visit focalpointlights.com/acousticsolutions. Lead times may vary depending on color.
Cleaning and Care	Remove dust and debris with a clean, soft, lint-free cloth or vacuum
PET Thickness	9mm
Surface Burning	ASTM E84 Class A / CAN ULC S102
Characteristcs	Flame Spread: 0
	Smoke Development Index: 300

Acoustic Performance

Acoustic testing is performed on all Focal Point acoustic products and varies based on installation and configuration. ASTM C423 test reports can be downloaded from focalpointlights.com. Contact acoustic.solutions@focalpointlights.com for technical questions.

Sabins	Sabins is a unit of sound absorption. It measures how well one square foot of material absorbs sound. Focal Point has averaged the Sabins per unit at four specific frequency bands representing the human speech range (250, 500, 1000, 2000 Hz) to determine the Sabins per product.
	Sabins/unit varies based on configuration: Geo Y Configuration = 12.24 Sabins Staggered Hex Configuration = 12.07 Sabins

LED System

Proprietary linear LED module incorporates premium LEDs on a robust platform to achieve excellent thermal management. LEDs are placed to promote a uniform appearance. Available in 3000K, 3500K or 4000K with both 80 and 90 CRI options. LED drivers are replaceable from above. Color accuracy <3 SDCM.

Weight

12" height, 4' diameter = 17.5lbs. 12" height, 6' diameter = 26.3lbs.

Optio

Reflectors fabricated of 22 Ga. steel finished in Matte White powder coat. Extruded acrylic lens .05" thick with frosted finish, up to 8' continuous. 0.02" thick clear acrylic dust cover.

Mounting

Minimum mounting height 7.5" from the ceiling.

Flectrica

Luminaires are pre-wired with factory installed branch circuit wiring and over-molded quick connects. Standard 120-277V constant current driver includes 0-10V analog dimming. Power factor > .9. Power cord white as standard.

Canopy

Polyester powder coat applied over a multi-stage pre-treatment. Canopy white as standard.

Labels

UL and cUL listed. Suitable for Dry Locations, indoor use only.

Lumen Maintenance

Reported: L70 at >61,000 hours Calculated: L70 at 470,000 hours L90 at >61,000 hours L90 at 115,000 hours Calculator. Based on typical conditions, consult factory for additional data.

Reliability

At Focal Point, our products are designed to stand the test of time. Each luminaire is engineered using superior components, manufactured with the utmost care and rigorously tested. Contact us for reliability data.

Warranty

LED system rated for operation in ambient environments up to 25°C and when mounted no less than 7.5" from the ceiling. 5-year limited warranty.

4' PERFORMANCE CHART

ORDERING Luminaire Series		ASM1TIP_
Seem 1 Acoustic Trio Indirect	ASM1TIP	
Nominal Size		
4' Diameter 6' Diameter	4 6	
	U	
Shielding	514	
Batwing Optic Dust Cover	BW DC	
Luminaire Height (heights are nominal)		
(neights are nominal) 8" nominal	8	
12" nominal	12	
16" nominal	16	
Indirect Lumen Output		
4' Diameter	7501	
750 Lumens	750L	
1500 Lumens 2250 Lumens	1500L 2250L	
3000 Lumens	3000L	
3750 Lumens	3750L	
4800 Lumens	4800L	
6' Diameter		
1125 Lumens	1125L	
2250 Lumens	2250L	
3375 Lumens	3375L	
4500 Lumens 5625 Lumens	4500L	
7200 Lumens	5625L 7200L	
Color Temperature	7200L	
3000K, 80CRI or 90CRI	30K or 930K	
3500K, 80CRI or 90CRI	35K or 935K	
4000K, 80CRI or 90CRI	40K or 940K	
Circuit Single Circuit	1C	1C
Voltage	10	UNV
120/277 UNV Volt	UNV	UNV
Control System & Dimming Level		
0-10V - 10% Dimming	LD1	
0-10V - 1% Dimming	L11	
Lutron Hi-Lume EcoSystem (LDE1) -	LH1	
1% Dimming	D44	
DALI 1% Dimming	D11	
Mounting (Mounting hang kits ship with order. Power cable is 18" longer than suspension length.)		
24" Cable Suspension	J24	
48" Cable Suspension	J48	
96" Cable Suspension	J96	
120" Cable Suspension specify canopy color White (WH), Black (BK) or Titanium Silver (TS). Example: J24WH.)	J120	
(Consult factory for sloped ceiling applications)		
Factory Options		
Black Cord	BKCD	
Acoustic Panel Color		
See page 3 for color offering (Consult factory for multi-colored untis)		

Acoustic Materials



FOCAL POINT®

DPP

BLS

THE NATURALS (25% SCALE)









MNB DEEP PURPLE

BRY BLUSH

STANDARD PET

PURE BLACK

PBK

CHARCOAL GRAY

CHG

SLATE

SLT

SHADOW GRAY

SDG

SILVER GRAY

SLG

PEARL ICE

PIC

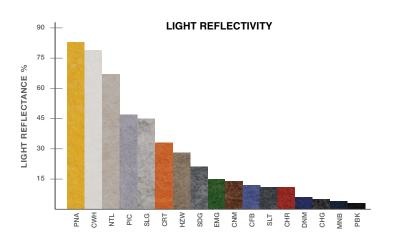
CLASSIC WHITE

CWH

NATURAL LINEN

NTL



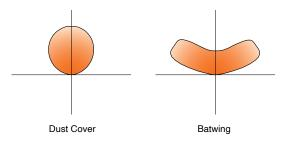




HAZELWOOD

HZW

4' DIAMETER PERFORMANCE CHART

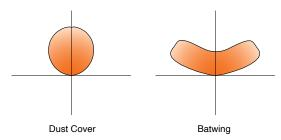


Photometric performance is measured in accordance with IESNA LM-79. Visit focalpointlights.com for complete photometric data.

Delivered Lumens	Tested System Watts	LPW
750	6.6	119
1500	11.1	136
2250	16.2	141
3000	21.0	143
3750	27.0	140
4800	35.1	137

^{*}Based on 3500k, 80CRI, 4' lengths. Lumen multipliers: 90 CRI = 0.87. Lumen output may vary +/- 5%. Actual wattage may vary +/- 5%.

6' DIAMETER PERFORMANCE CHART



Photometric performance is measured in accordance with IESNA LM-79. Visit focalpointlights.com for complete photometric data.

Delivered Lumens	Tested System Watts	LPW
1125	8.5	136
2250	15.2	151
3375	22.4	151
4500	30.1	151
5625	37.5	149
7200	49.7	145

^{*}Based on 3500k, 80CRI, 4' lengths. Lumen multipliers: 90 CRI = 0.87. Lumen output may vary +/- 5%. Actual wattage may vary +/- 5%.