
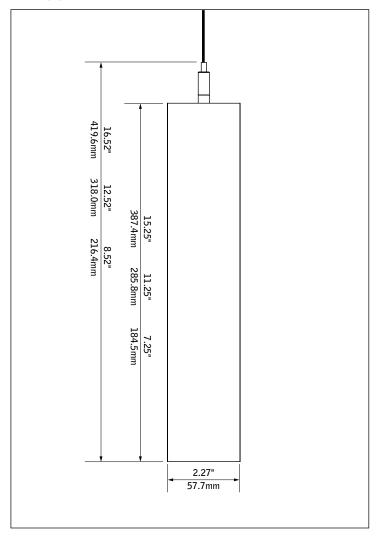
# Seem® 1 Acoustic





#### **DIMENSIONAL DATA**



#### **FEATURES**

Narrow, sound absorbing 1.5" aperture linear indirect acoustic LED luminaire.

Available in 3' to 208' lengths in 1" increments with 8", 12" or 16" nominal housing heights. in straight lengths or patterns with 90° corners.

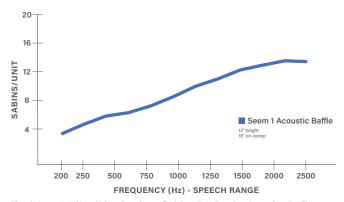
Indirect batwing optic allows for wide on-center spacing while maintaining ceiling uniformity.

AirCore® Technology: patented, eco-friendly technology that maximizes sound absorption and reduces ecological impact.

Pair with Seem 1 Acoustic unlit baffle, Seem 1 Acoustic Trio, AirCore Blade®, or TruBlade® to create a coordinated look in interior spaces.

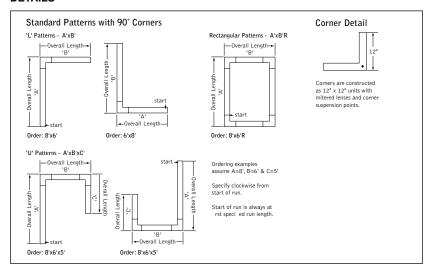
Available with The Naturals, a series of finishes that exude biophilic beauty.

#### **ACOUSTIC PERFORMANCE**



kture: proje

#### **DETAILS**



#### **SPECIFICATIONS**

#### Acoustic Material

Content	Housing material is 100% polyester containing up to 50% of recycled plastic bottles (PET felt) and is moisture resistant.  See page 3 for color offering. Acoustic material colors are subject to change without notice. For the most current color options, please visit focalpointlights. com/acousticsolutions. Lead times may vary depending on color.	
Cleaning and Care	Remove dust and debris with a clean, soft, lint-free cloth or vacuum	
PET Thickness	9mm	
Surface Burning Characteristcs	ASTM E84 Class A / CAN ULC S102 Flame Spread: 0, Smoke Development Index: 300	

#### **Acoustic Performance**

Acoustic testing is performed on all Focal Point acoustic products and varies based on installation and configuration. ASTM C423 test reports can be downloaded from focalpointlights.com. Contact acoustic.solutions@focalpointlights.com for technical questions.

Sabins	Sabins is a unit of sound absorption. It measures how well one square foot of material absorbs sound. Focal Point has averaged the Sabins per unit at four specific frequency bands representing the human speech range (250, 500, 1000, 2000 Hz) to determine the Sabins per product.
	8' length, 12" height: 12" OC = 5.08 Sabins, 18" OC = 9.05 Sabins, 24" OC = 9.46 Sabins

#### LED System

Proprietary linear LED module incorporates premium LEDs on a robust platform to achieve excellent thermal management. LEDs are placed to promote a uniform appearance. Available in 3000K, 3500K or 4000K with both 80 and 90 CRI options. LED drivers are replaceable from above. Color accuracy <3 SDCM.

#### Weight

12" height, 4' length = 10.75lbs. 12" height, 6' length = 16.13lbs. 12" height, 8' length = 21.5lbs.

#### Optic

Reflector fabricated of 22 Ga. steel finished in Matte White powder coat. 0.02" thick clear acrylic dust cover.

#### Mounting

Minimum mounting height 7.5" from the ceiling.

#### Electrical

Luminaires are pre-wired with factory installed branch circuit wiring and over-molded quick connects. Standard 120-277V constant current driver includes 0-10V analog dimming. Power factor > .9. Power cord white as standard.

#### Canopy

Polyester powder coat applied over a multi-stage pre-treatment. Canopy white as standard.

#### Labels

ETL listed in accordance with UL standards. Suitable for Dry Locations, indoor use only.

#### Lumen Maintenance

Derived from EPA TM-21 calculator. Based on typical conditions, consult factory for additional data.

#### Reliability

At Focal Point, our products are designed to stand the test of time. Each luminaire is engineered using superior components, manufactured with the utmost care and rigorously tested. Contact us for reliability data.

#### Warranty

LED system rated for operation in ambient environments up to  $25^{\circ}$ C and when mounted no less than 7.5" from the ceiling. 5-year limited warranty.

#### 4' PERFORMANCE CHART

See page 4

**Luminaire Series** ASM1S ASM1S Seem 1 Acoustic Indirect LED Shielding Batwing Top/Solid Bottom **BWSD** Dust Cover Top/Solid Bottom **Luminaire Height** 8" 8 12" 12 16" **Lumen Output** 125 Lumens per foot (4' minimum. Consult factory for Lutron & DALI) 250 Lumens per foot 375 Lumens per foot 500 Lumens per foot 500LF 625 Lumens per foot 625LF 800 Lumens per foot 800LF **Color Temperature** 3000K, 80CRI or 90CRI 30K or 930K 3500K, 80CRI or 90CRI 35K or 935K 4000K, 80CRI or 90CRI 40K or 940K Circuit 1C Single Circuit 1C Voltage UNV 120/277 UNV Volt **Control System & Dimming Level** 0-10V - 10% Dimming 0-10V - 1% Dimming I 11 Lutron Hi-Lume EcoSystem (LDE1) - 1% Dimmina DALI 1% Dimming D11 Mounting (Mounting hang kits ship with order. Power cable is 18" longer than suspension length.) 24" Cable Suspension 48" Cable Suspension J48 96" Cable Suspension (Specify canopy color White (WH), Black (BK) or Titanium Silver (TS). Example: J24WH.) (Consult factory for sloped ceiling applications) **Factory Options Black Cord** BKCD **Acoustic Panel Color** See page 3 for color offering **Luminaire Length** ft in (Leave blank for patterns. Luminaires are are 3/4" longer than specified and cannot be cut to length or joined in the field.) Specify length in 1" increments \_ft \_in from 3' to 208' (Consult factory for alternate lengths.) **Pattern Options** (Patterns available with LD1 and L11 drivers only.) (5' minimum leg length for L pattern 6' minimum leg length for U and Rectangle 'L' pattern A' x B' A' x B' x C' 'U' pattern Rectangular pattern A'xB'R (Consult factory for other pattern options)

**ORDERING** 



Options in orange quality for the Quickship program. Five color options. Available in 4', 6', 8', 10', 12', 14', 16', lengths. Maximum linear feet is 200' of acoustic products per order. Refer to Quickship Guide for complete details.

# **Acoustic Materials**



FOCAL POINTS

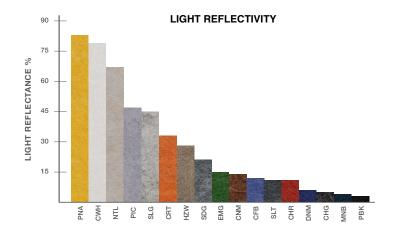
DPP

**BLS** 





# STANDARD PET **PREMIUM PET** PURE BLACK PBK CHARCOAL GRAY **DNB** MIDNIGHT BLUE CHG CORNFLOWER BLUE CFB DENIM BLUE SLATE **SLT** SHADOW GRAY **BRD** CHERRY RED CHR BERRY BRICK RED SILVER GRAY **SLG** PEARL ICE PIC DEEP WATER **DWT** SEAFOAM **SFM** EMERALD GREEN **CLASSIC WHITE CWH** NATURAL LINEN CARROT **CRT** PINEAPPLE **PNA** HAZELWOOD HZW CINNAMON **CNM** LIMESTONE **LMS**





MNB DEEP PURPLE

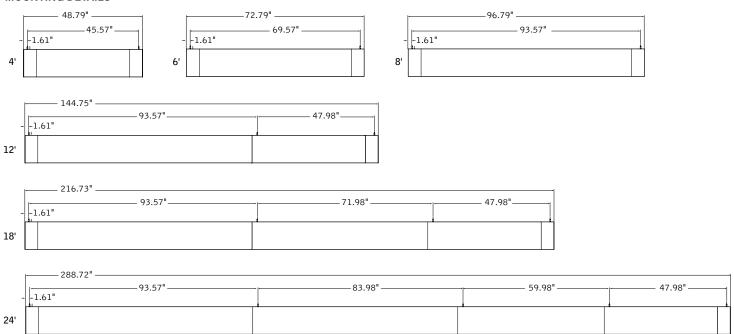
BRY BLUSH

## 4' PERFORMANCE CHART

	Lumens per \	Watt (LPW)
Tested System Watts	BW	DC
7	91	96
8	118	123
12	130	130
15	134	134
18	136	136
24	133	133
	7 8 12 15 18	Tested System Watts  BW  7 91  8 118  12 130  15 134  18 136

Based on 3500k, 80CRI, 4' lengths. 90 CRI Lumen multiplier = 0.87. Lumen output may vary +/- 5%. Actual wattage may vary +/- 5%

#### **MOUNTING DETAILS**



↓ FEED LOCATION

## **RUN CHART**

Run length (ft)	Housing Configuration Section Lengths	# of hang points per run
9	5 + 4	3
10	6 + 4	3
11	7 + 4	3
12	8 + 4	3
13	8 + 5	3
14	8 + 6	3
15	8 + 7	3
16	8 + 8	3
17	8 + 5 + 4	4
18	8 + 6 + 4	4
19	8 + 7 + 4	4
20	8 + 7 + 5	4
21	8 + 7 + 6	4
22	8 + 7 + 7	4
23	8 + 7 + 8	4
24	8 + 7 + 5 + 4	5
25	8 + 7 + 6 + 4	5
26	8 + 7 + 7 + 4	5
27	8 + 7 + 7 + 5	5
28	8 + 7 + 7 + 6	5

Run length (ft)	Housing Configuration Section Lengths	# of hang points per run
29	8 + 7 + 7 + 7	5
30	8 + 7 + 7 + 8	5
31	8 + 7 + 7 + 5 + 4	6
32	8 + 7 + 7 + 6 + 4	6
33	8 + 7 + 7 + 7 + 4	6
34	8+7+7+7+5	6
35	8+7+7+7+6	6
36	8 + 7 + 7 + 7 + 7	6
37	8 + 7 + 7 + 7 + 8	6
38	8+7+7+7+5+4	7
39	8 + 7 + 7 + 7 + 6 + 4	7
40	8+7+7+7+4	7
41	8+7+7+7+7+5	7
42	8+7+7+7+6	7
43	8 + 7 + 7 + 7 + 7 + 7	7
44	8+7+7+7+8	7
45	8+7+7+7+7+5+4	8
46	8+7+7+7+7+6+4	8
47	8+7+7+7+7+4	8
48	8+7+7+7+7+5	8