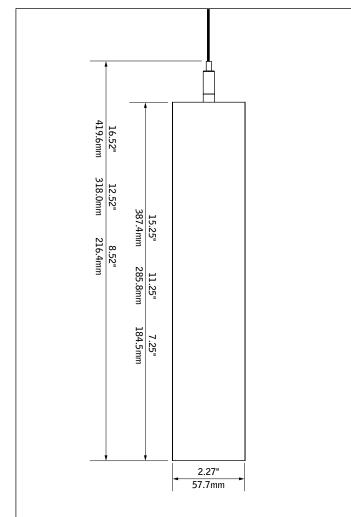
Seem[®] 1 Acoustic





DIMENSIONAL DATA



FEATURES

Narrow, sound absorbing 1.5" aperture linear direct/indirect acoustic LED luminaire.

Available in 4' to 208' lengths in 1" increments with 8", 12" or 16" nominal housing heights in straight lengths or patterns with 90° corners.

Frosted acrylic lens provides uninterrupted illumination, without pixels or shadows.

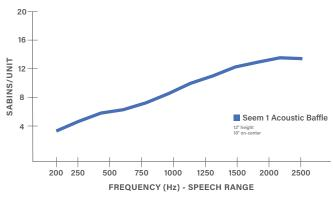
LED position and lens material optimized to provide the perfect blend of high performance and visual comfort.

AirCore® Technology: patented, eco-friendly technology that maximizes sound absorption and reduces ecological impact.

Pair with Seem 1 Acoustic unlit baffle, Seem 1 Acoustic Trio, AirCore Blade[®], or TruBlade[®] to create a coordinated look in interior spaces.

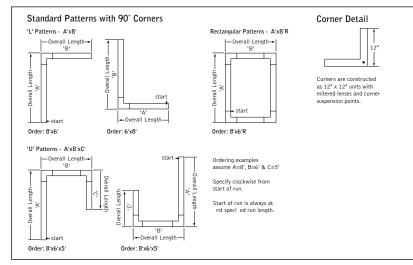
Available with The Naturals, a series of finishes that exude biophilic beauty.

ACOUSTIC PERFORMANCE



All products were tested in multiple configured arrays. Total absorption will vary based on configuration. Please refer to ASTM C423 reports for more information.

DETAILS



SPECIFICATIONS Acoustic Material

Housing material is 100% polyester containing up to 50% of recycled plastic Content bottles (PET felt) and is moisture resistant. See page 3 for color offering. Acoustic material colors are subject to change without notice. For the most current color options, please visit focalpointlights. com/acousticsolutions. Lead times may vary depending on color. Cleaning and Care Remove dust and debris with a clean, soft, lint-free cloth or vacuum PET Thickness 9mm Surface Burning ASTM E84 Class A / CAN ULC S102 Characteristcs Flame Spread: 0, Smoke Development Index: 300 Acoustic Performance

Acoustic testing is performed on all Focal Point acoustic products and varies based on installation and configuration. ASTM C423 test reports can be downloaded from focalpointlights.com. Contact acoustic.solutions@focalpointlights.com for technical questions.

Sabins is a unit of sound absorption. It measures how well one square foot of material absorbs sound. Focal Point has averaged the Sabins per unit at four specific frequency bands representing the human speech range (250, 500, 1000, 2000 Hz) to determine the Sabins per product.
8' length, 12" height: 12" OC = 5.08 Sabins, 18" OC = 9.05 Sabins, 24" OC = 9.46 Sabins

LED System

Proprietary linear LED module incorporates premium LEDs on a robust platform to achieve excellent thermal management. LEDs are placed to promote a uniform appearance. Available in 3000K, 3500K or 4000K with both 80 and 90 CRI options. LED drivers are replaceable from above. Color accuracy <3 SDCM.

Weight - 12" height, 4' length = 13.38lbs. 12" height, 6' length = 19.51lbs. 12" height, 8' length = 25.64lbs. Optic

Reflectors fabricated of 22 Ga. steel finished in Matte White powder coat. Extruded acrylic lens .05" thick with frosted finish, up to 8' continuous. 0.02" thick clear acrylic dust cover.

Mounting

Minimum mounting height 7.5" from the ceiling.

Electrical

Luminaires are pre-wired with factory installed branch circuit wiring and over-molded quick connects. Standard 120-277V constant current driver includes 0-10V analog dimming. Power factor > .9. Power cord white as standard.

Canopy

Polyester powder coat applied over a multi-stage pre-treatment. Canopy white as standard. **Emergency Battery**

Emergency output - 10 watts for 90 minutes. Maximum mounting height: 16.83ft.

Labels

ETL listed in accordance with UL standards. Suitable for Dry Locations, indoor use only. Lumen Maintenance

Reported:	L70 at >61,000 hours	Calculated:	L70 at 470,000 hours
	L90 at >61,000 hours		L90 at 115,000 hours

Derived from EPA TM-21 calculator. Based on typical conditions, consult factory for additional data.

Reliability

At Focal Point, our products are designed to stand the test of time. Each luminaire is engineered using superior components, manufactured with the utmost care and rigorously tested. Contact us for reliability data. Warrantv

LED system rated for operation in ambient environments up to 25°C and when mounted no less than 7.5" from the ceiling. 5-year limited warranty.

4' PERFORMANCE CHART

See page 4



Options in orange qualify for the Quickship program. Five color options. Available in 4/ 6/ 8/ 10/ 12/ 14/ 16/ lengths. Maximum linear fe is 200' of acoustic products per order. Refer to Quickship Guide for

Focal Point LLC reserves the right to change specifications for product improvement without notification.

ORDERING

Luminaire Series Seem 1 Acoustic Direct/Indirect LED ASM1BS

Shielding

ASM1BS

omoranig	
Batwing Optic Top/Asymmetric Wall Wash	
Bottom	BWAS
Batwing Optic Top/Batwing Lens Bottom	BWBW
Batwing Optic Top/Regress Lens	BWRL
Dust Cover Top/Asymmetric Wall Wash	
Bottom	DCAS
Dust Cover Top/Batwing Lens Bottom	DCBW
Dust Cover Top/Regress Lens	DCRL

Luminaire Height (heights are nominal)

12" 16" 16 **Direct Distribution** (Consult factory for Lutron & DALI) 200 Lumens per foot 300 Lumens per foot 300DN 400 Lumens per foot 400DN 500 Lumens per foot 500DN Indirect Distribution s per foot

8

(Consult factory for Lutron & DALI) 250 Lumens per foot 375 Lumens per foot 375UP 500 Lumens per foot 625 Lumens per foot 625UP 800 Lumens per foot 800UP (Not available with D11)

Color Temperature 3000K, 80CRI or 90CRI 30K or 930K

3500K, 80CRI or 90CRI 35K or 935K 4000K, 80CRI or 90CRI 40K or 940K

Circuits & Zones

2 non-emergency circuits provide independent 2C control of Direct and Indirect sources Consult Ordering Guide on page 5 for CZDL

multiple circuiting and zoning options Voltage 120/277 UNV Volt UNV

Control System & Dimming Level

0-10V - 10% Dimming LD1

Lutron Hi-Lume EcoSystem (LDE1) - LH1 1% Dimming

DALI 1% Dimming D11

Mounting

(Mounting hang kits ship with order. Power cable is 18° longer than suspension length. Consult factory for longer power cable lengths.) 24" Cable Suspension 124 48" Cable Suspension J48_ 96" Cable Suspension J96_ 20" Cable Suspension

(Specify canopy color White (WH), Black (BK) or Titanium Silver (TS), Example: J24WH.) (Consult factory for sloped ceiling applications)

[†](6' minimum length. Consult factory for available options.)

(Leave blank for patterns. Luminaires are are 3/4" longer than specified and cannot be cut to length or joined in the field.)

Factory Options

(See Ordering Guide on page 5 for ordering details for DC, EC, EM & ECD.)

Black Cord BKCD

Daylight Circuit _DC _EC **Emergency Circuit**

- Emergency Battery Pack[†]
- Emergency Control Device[†] _ECD

UNV

ft in

Specify length in 1" increments _ft _in from 4' to 208'

Pattern Options

Acoustic Panel Color

Luminaire Length

See page 3 for color offering

(Patterns available with LD1 and L11 drivers only.) (5' minimum leg length for L patterns 6' minimum leg length for U and Rectangle patterns)

'L' pattern A' x B' 'U' pattern A' x B' x C'

Rectangular pattern A' x B' R (Consult factory for other pattern options)

Acoustic Materials



FOCAL POINT[®]

THE NATURALS (25% SCALE)

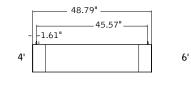
THE NATURALS	s (25% s	SCALE)									1210
LIGHT OAK	3.4	LOK GRAY ELM		GRE CHEST	NUT	СНТ	WALNUT	4 1 1 1	ILT NAT	URAL LINEN	N
STANDARD PET	r			PREMIUM PET							
PURE BLACK	PBK	CHARCOAL GRAY	CHG	CORNFLOWER BL	UE CFB	DENIM BLUE	DNB MI	DNIGHT BLUE	MNB	DEEP PURPLE	DF
SLATE	SLT	SHADOW GRAY	SDG	BRICK RED	BRD	CHERRY RED	CHR BE	RRY	BRY	BLUSH	BI
SILVER GRAY	SLG	PEARL ICE	PIC	DEEP WATER	DWT	SEAFOAM	SFM EN	IERALD GREEN	EMG		
CLASSIC WHITE	СМН	NATURAL LINEN	NTL	CARROT	CRT	PINEAPPLE	PNA	100		lare.	
HAZELWOOD	HZW			CINNAMON	CNM	LIMESTONE	LMS	9mm PET Focal Point Final Assembly End of Life Option Recyclarity (200	t, LLC Chicago, Br 50 Marts) Inter Salvage	vin, USA alter Perudije in its Denety,	
90 + 75 +		LIGHT REFL	-ECTIVI	тү				Ingrodients Polyethylene te bisstearwride Steoric Acid: Th forcement of the occurrency of the	Antionidae Antionidae Antionidae	PCT N, N*EDytaxe mice NU*C2-entranedrybos: bioolidane 1076 k0*405: Bengenartine 4-5 Central of entranetryboty/colour Scottor	-
Puv CWH	NTL PIC	sLG CRT HZW SDG EMG	CNM CFB	SLT CHR DNM CHG MNB	ABA			H13 Red List II. List Ted List A List Red List A List Red List A Content H30 Interfee Part H30 Interfee Part H31 Responsible FPL-000 EXP OF MAR 20 Ongree Neue De	Negrossi Regrossi Rosening S Res 2000	Martia: Compliant % Obsolvent, NON- 41 TODO VOC Operant, Not Applica Off Standard Harboor v11-20 et Application	89 NG ,

4' PERFORMANCE CHART - BATWING OPTIC TOP/REGRESS LENS BOTTOM


							Lumens per	Watt (LPW)		
Direct Distribution	Indirect Distribution	Distribution % (Direct/Indirect)	Total Delivered Lumens	Tested System Watts	*		*			-
					BWRL	BWAS	BWBW	DCRL	DCAS	DCBW
	125UP	44/56	900	12	84	93	90	81	91	88
	250UP	29/71	1400	14	101	109	107	98	106	104
100DN	375UP	21/79	1900	17	110	116	114	110	116	114
ICODIN	500UP	17/83	2400	20	116	122	120	116	122	120
	625UP	14/86	2900	24	120	125	124	120	125	124
	800UP	11/89	3600	29	121	124	123	120	124	123
	125UP	62/38	1300	16	90	100	96	88	98	94
	250UP	44/56	1800	17	103	112	108	101	110	106
200DN	375UP	35/65	2300	21	110	118	114	110	118	114
200011	500UP	29/71	2800	24	115	122	119	115	122	119
	625UP	24/76	3300	27	119	125	122	119	125	122
	800UP	20/80	4000	33	119	124	122	119	124	122
	125UP	71/29	1700	20	93	104	99	91	103	97
	250UP	55/45	2200	21	103	114	109	101	112	107
300DN	375UP	44/56	2700	24	109	118	114	109	118	114
300DN	500UP	38/63	3200	28	114	122	118	114	122	118
	625UP	32/68	3700	31	117	125	121	117	125	121
	800UP	27/73	4400	37	118	124	121	118	124	121
	125UP	76/24	2100	24	94	108	101	93	106	100
	250UP	62/38	2600	25	102	116	110	101	114	108
400DN	375UP	52/48	3100	29	108	119	114	108	119	114
400DN	500UP	44/56	3600	32	112	122	118	112	122	117
	625UP	39/61	4100	35	115	125	120	115	124	120
	800UP	33/67	4800	41	116	124	120	116	124	120
	125UP	80/20	2500	28	94	110	103	93	109	102
	250UP	67/33	3000	29	101	117	110	100	115	109
FOODN	375UP	57/43	3500	33	106	120	114	106	120	114
500DN	500UP	50/50	4000	36	110	122	117	110	122	117
	625UP	44/56	4500	39	113	124	120	113	124	119
	800UP	38/62	5200	45	114	124	120	114	124	120

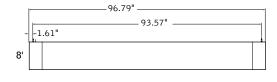
*Based on 3500k, 80CRI, 4' lengths. Lumen multipliers: Dust Cover Top = 1.23, 90 CRI = 0.87. Lumen output may vary +/- 5%. Actual wattage may vary +/- 5%.

MOUNTING DETAILS (see Run Chart on following page for number of hang points per run)



	72.79"	
<u> </u>	69.57"	
-1	.61"	





18'

		83.98"	
-	-1.61"		
24'			

Ordering Guide

Linear Circuitry, Zones & Factory Options

HOW TO USE THIS GUIDE

Fill out the worksheet on the following page to specify your requirements for circuitry, zones, and factory options.

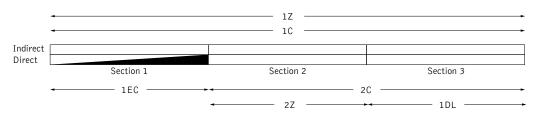
Refer to the run chart for standard run configurations, consult factory for custom configurations.

Complete the Totals / Ordering Codes at the bottom of the worksheet and add to your ordering logic on the cut sheet.

Submit the worksheet along with your order.

	TOTAL RUN LENGTH:		24ft	JOB NAME:				FIXTURE TYPE:	:	
				SHARED ELECTRICAL FEED,				FACTORY OPTIO	NS	
	HOUSING	SECTION	LIGHT		NORMAL POWER	۲	SEPARATE	ELECTRICAL FE	EDS	
	SECTION	LENGTH	DISTRIBUTION	SWITCHING CIRCUIT	DIMMING ZONE	DAYLIGHT ZONE	DAYLIGHT CIRCUIT	EMERGENCY CIRCUIT	ECD	EM
EX	1		Indirect	1C	1Z					
EXAMPLE		8	Direct					1EC		
Ē	2	0	Indirect	1C	1Z					
	2	8	Direct	2C	2Z					
	0	3 8	Indirect	1C	1Z					
	3		Direct	2C		1DL				
	Totals / Orde	ering Codes		2C	2Z	1DL		1EC		

ORDERING: FSM4BS-FL-625UP-125DN-35K- 2C2Z1DL -UNV-LD1-C24- 1EC -WH-24ft



KEY

C = Switching Circuit Switched Hot / Shared Neutral

Z = Dimming Zone Dimming Control Wires

DL = Daylight Zone Daylight Dimming Control Wires **DC = Daylight Circuit** Switched Hot / Separate Neutral

EC = Emergency Circuit Switched Hot / Separate Neutral

ECD = Emergency Control Device Unswitched Hot / Separate Neutral

EM = Emergency Battery Unswitched Hot / Shared Neutral

DEFAULTS

- Zones and Factory Options illuminate entire sections from 4' to 8' in length.
- · EC, EM, and ECD only available for direct distribution.
- One shared or isolated circuit and zone required per housing section.
- Additional electrical feed required for applications greater than three shared circuits and zones.
- · Limit of one EM or ECD per housing section.
- Each EC, DC and ECD require an additional electrical feed.
- · ECD not available in the same housing section as EC.
- Longer lead times and additional pricing may apply for custom run configurations.

CUSTOM LENGTHS

- If partial illumination of emergency or daylight section is required, indicate in ordering guide and add "partial illumination" in Order Notes. Drawing required.
- · Engineering validation required, longer lead times may apply.

Ordering Guide Worksheet

Linear Circuitry, Zones & Factory Options

	TOTAL RUN LENGTH:			JOB NAME:				FIXTURE TYPE:		
				SHARED	ELECTRICA	L FEED,	FACTORY OPTIONS			
	HOUSING	SECTION	LIGHT	NC	ORMAL POWE	R	SEPARATE ELECTRICAL FEEDS			
	SECTION	LENGTH	DISTRIBUTION	SWITCHING CIRCUIT	DIMMING ZONE	DAYLIGHT ZONE	DAYLIGHT CIRCUIT	EMERGENCY CIRCUIT	ECD	EM
			Indirect							
	1		Direct							
	2		Indirect							
	2		Direct							
	3		Indirect							
	5		Direct							
	4		Indirect							
	4		Direct							
Ş	5		Indirect							
OR N			Direct							
WORKSHEET	6		Indirect							
ËT	0		Direct							
	7		Indirect							
	1		Direct							
	8		Indirect							
	0		Direct							
	9		Indirect							
	5		Direct							
	10		Indirect							
	10		Direct							
	11		Indirect							
			Direct							
	12		Indirect							
	12		Direct							
	Totals / Orde	ering Codes								
				· · · · ·		· · ·		•		I

RUN CHART

Combine to create Circuits & Zones ordering code

Enter as individual Factory Options

Run length (ft)	Housing Configuration Section Lengths	# of hang points per run
9	5 + 4	3
10	6 + 4	3
11	7 + 4	3
12	8 + 4	3
13	8 + 5	3
14	8 + 6	3
15	8 + 7	3
16	8 + 8	3
17	8 + 5 + 4	4
18	8 + 6 + 4	4
19	8 + 7 + 4	4
20	8 + 7 + 5	4
21	8 + 7 + 6	4
22	8 + 7 + 7	4
23	8 + 7 + 8	4
24	8 + 7 + 5 + 4	5
25	8 + 7 + 6 + 4	5
26	8 + 7 + 7 + 4	5
27	8 + 7 + 7 + 5	5
28	8 + 7 + 7 + 6	5

Run length (ft)	Housing Configuration Section Lengths	# of hang points per run
29	8 + 7 + 7 + 7	5
30	8 + 7 + 7 + 8	5
31	8 + 7 + 7 + 5 + 4	6
32	8 + 7 + 7 + 6 + 4	6
33	8 + 7 + 7 + 7 + 4	6
34	8 + 7 + 7 + 7 + 5	6
35	8 + 7 + 7 + 7 + 6	6
36	8 + 7 + 7 + 7 + 7	6
37	8 + 7 + 7 + 7 + 8	6
38	8 + 7 + 7 + 7 + 5 + 4	7
39	8 + 7 + 7 + 7 + 6 + 4	7
40	8 + 7 + 7 + 7 + 7 + 4	7
41	8 + 7 + 7 + 7 + 7 + 5	7
42	8 + 7 + 7 + 7 + 7 + 6	7
43	8 + 7 + 7 + 7 + 7 + 7	7
44	8 + 7 + 7 + 7 + 7 + 8	7
45	8 + 7 + 7 + 7 + 7 + 5 + 4	8
46	8 + 7 + 7 + 7 + 7 + 6 + 4	8
47	8 + 7 + 7 + 7 + 7 + 7 + 4	8
48	8 + 7 + 7 + 7 + 7 + 7 + 5	8

Standard run configurations, consult factory for custom configurations and longer run lengths.