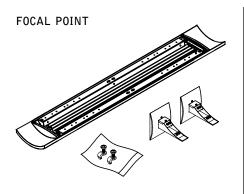

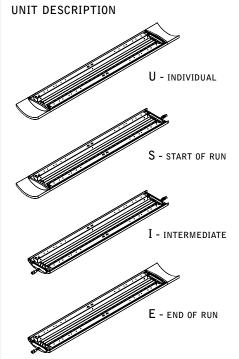
## $\overset{\text{verve}^{\text{\tiny{TM}}}}{\text{\tiny{IV}}} \, IV \, \text{- wall mount}$









KEY







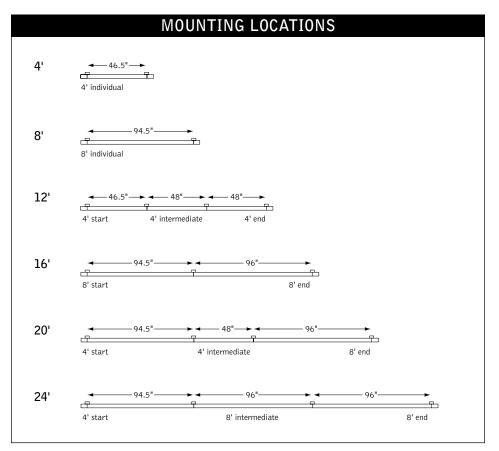
## LUMINAIRE WEIGHTS

4' - 20LBS

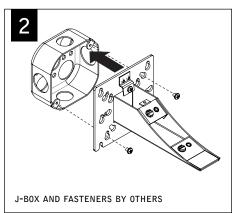
8' - 30LBS



KEEP LUMINAIRE IN ORIGINAL CARTON UNTIL READY TO INSTALL. DO NOT REST ON THE GROUND.

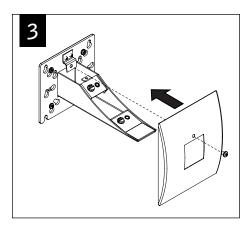


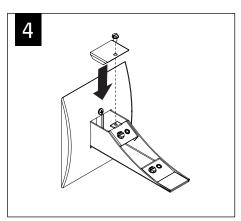


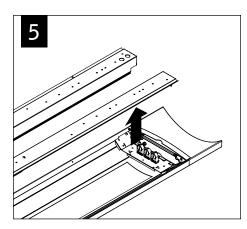


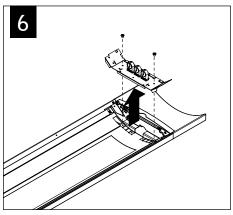
Luminaires must be installed by a qualified electrician (check with local and national codes for proper installation).

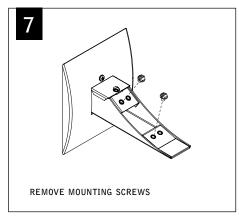
To prevent electrical shock, disconnect electrical supply before installation or servicing.

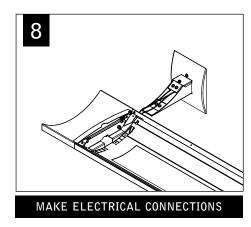


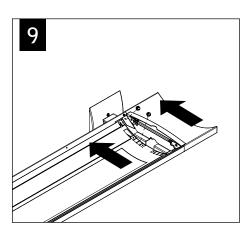


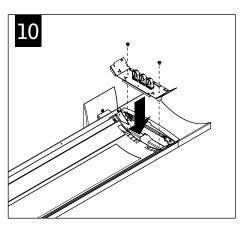


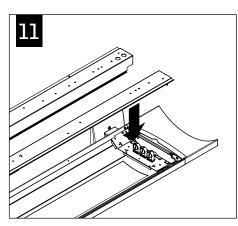


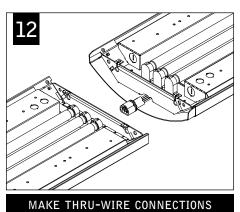


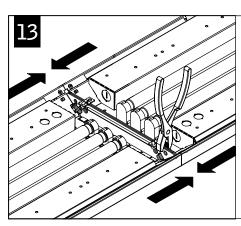


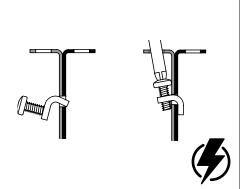












Luminaires must be installed by a qualified electrician (check with local and national codes for proper installation).

To prevent electrical shock, disconnect electrical supply before installation or servicing.

